

# NATIONAL COMPANY LAW TRIBUNAL CONVENED MEETING OF THE UNSECURED CREDITORS – NOVEMBER 15, 2022

# **NIIT Learning Systems Limited**

Registered Office: Plot No.85, Sector 32, Institutional Area, Gurugram-122001 (Haryana)



## BEFORE THE NATIONAL COMPANY LAW TRIBUNAL, CHANDIGARH BENCH

## CA (CAA) No. 37/Chd/Hry/2022

IN THE MATTER OF THE COMPANIES ACT, 2013

AND

#### IN THE MATTER OF:

Application under Sections 230 to 232 of the Companies Act, 2013.

AND

#### IN THE MATTER OF:

Composite Scheme of Arrangement between NIIT Limited and NIIT Learning Systems Limited and their respective Shareholders and Creditors under Sections 230 to 232 and other applicable provisions of the Companies Act, 2013.

#### AND

**NIIT Limited**, (**CIN:** L74899DL1981PLC015865, **PAN:** AAACN0085D), a public limited company incorporated under the Companies Act, 1956, having its Registered Office at Plot No. 85, Sector 32, Institutional Area, Gurugram-122001 (Haryana).

#### ... Transferor Company / Applicant Company 1

**NIIT Learning Systems Limited, (CIN:** U72200HR2001PLC099478, **PAN:** AACCM9500C), a company incorporated under the Companies Act, 1956, having its Registered Office at Plot No. 85, Sector 32, Institutional Area, Gurugram-122001 (Haryana).

#### ... Transferee Company / Applicant Company 2

#### **MEETING SCHEDULE**

Day	:	Tuesday				
Date	:	November 15, 2022				
Time	:	04:00 P.M. (IST)				
Venue	:	Through video conferencing ("VC") / other audio visual means ("OAVM"),				

#### **REMOTE E-VOTING PERIOD**

Commencement of Voting	Friday, November 11, 2022 at 09:00 A.M. (IST)
End of Voting	Monday, November 14, 2022 at 05:00 P.M. (IST)



# <u>INDEX</u>

SL. NO.	PARTICULARS	PAGE NOS.
1.	Notice of NCLT convened meeting of the Unsecured Creditors of NIIT Learning Systems Limited, Transferee Company under the provisions of Sections 230 to 232 of the Companies Act, 2013 read with Companies (Compromises, Arrangements and Amalgamations) Rules, 2016	
2.	Explanatory Statement under Sections 230 and 232 read with Section 102 of the Companies Act, 2013 and Rule 6 of the Companies (Compromises, Arrangements and Amalgamations) Rules, 2016	
3.	Composite Scheme of Arrangement between NIIT Limited and NIIT Learning Systems Limited and their respective Shareholders and Creditors enclosed as <b>Annexure 1</b>	37-74
4.	Latest Audited Annual financial statements of the Transferor Company for the financial year ended on March 31, 2022 enclosed as <b>Annexure 2</b>	75-213
5.	Latest Consolidated and Standalone unaudited financial results (limited reviewed) of the Transferor Company for the quarter ended June 30, 2022 enclosed as <b>Annexure 3</b>	214-221
6.	Latest Audited Annual financial statements of the Transferee Company for the financial year ended on March 31, 2022 enclosed as <b>Annexure 4</b>	222-265
7.	Latest unaudited financial accounts of the Transferee Company for quarter ended June 30, 2022 enclosed as <b>Annexure 5</b>	266-279
8.	Copy of the Valuation Report enclosed as Annexure 6	280-295
9.	Copy of the Fairness Opinion enclosed as Annexure 7	296-306
10.	Copy of report adopted by the Board of Directors of the Transferor Company at the meeting held on January 28, 2022 enclosed as <b>Annexure 8</b>	307-312
11.	Copy of the report adopted by the Board of Directors of the Transferee Company at the meeting held on January 28, 2022 enclosed as <b>Annexure 9</b>	313-318
12.	Copy of the observation letter issued by BSE Limited (BSE) to the Transferor Company enclosed as Annexure 10	319-321
13.	Copy of the observation letter issued by National Stock Exchange of India Limied (NSE) to the Transferor Company enclosed as <b>Annexure 11</b>	322-324
14.	Copy of the Complaint Reports as submitted by the Transferor Company with the NSE and BSE enclosed as Annexure 12	325-330
15.	Details of ongoing adjudication & recovery proceedings, prosecution initiated, and all other enforcement action taken against the Transferor Company, its promoters and director enclosed as <b>Annexure 13</b>	
16.	Information pertaining to the Transferee Company involved in the Scheme in the format prescribed for abridged prospectus as specified in Part E of Schedule VI of the Securities and Exchange Board of India (Issue of Capital and Disclosure Requirements) Regulations, 2018 enclosed as <b>Annexure 14</b>	
17.	Certificate on the accuracy and adequacy of information in abridged prospectus enclosed as <b>Annexure 15</b>	361-362



# BEFORE THE NATIONAL COMPANY LAW TRIBUNAL, CHANDIGARH BENCH

## CA (CAA) No. 37/Chd/Hry/2022

IN THE MATTER OF THE COMPANIES ACT, 2013

AND

#### IN THE MATTER OF:

An application under Sections 230 to 232 of the Companies Act, 2013.

#### AND

#### IN THE MATTER OF:

Composite Scheme of Arrangement between NIIT Limited and NIIT Learning Systems Limited and their respective Shareholders and Creditors under Sections 230 to 232 and other applicable provisions of the Companies Act, 2013.

#### AND

#### IN THE MATTER OF:

**NIIT Limited,** (CIN: L74899DL1981PLC015865, PAN: AAACN0085D), a public limited company incorporated under the Companies Act, 1956, having its Registered Office at Plot No. 85, Sector 32, Institutional Area, Gurugram-122001 (Haryana).

#### ...Transferor Company / Applicant Company 1

**NIIT Learning Systems Limited**, (CIN: U72200HR2001PLC099478, PAN: AACCM9500C), a company incorporated under the Companies Act, 1956, having its Registered Office at Plot No. 85, Sector 32, Institutional Area, Gurugram-122001 (Haryana).

#### ... Transferee Company / Applicant Company 2



## NOTICE CONVENING MEETING OF THE UNSECURED CREDITORS OF NIIT LEARNING SYSTEMS LIMITED

To,

All the Unsecured Creditors of **NIIT Learning Systems Limited** 

- NOTICE is hereby given that pursuant to the Order dated August 29, 2022 read with Order dated September 8, 2022 in the abovementioned Company Application, passed by the Hon'ble National Company Law Tribunal, Chandigarh Bench ("Tribunal"/ "NCLT") ("Tribunal Orders"), a meeting of the Unsecured Creditors of NIIT Learning Systems Limited, will be held for the purpose of their considering, and if thought fit, approving, with or without modification(s), the proposed Composite Scheme of Arrangement between NIIT Limited ("Transferor Company/ Applicant Company 1") and NIIT Learning Systems Limited ("Transferee Company"/ "Applicant Company 2" / "the Company") and their respective Shareholders and Creditors ("Scheme") on Tuesday, November 15, 2022 at 4:00 P.M. (IST), in terms of the Tribunal Orders.
- Pursuant to the said Tribunal Orders and as directed therein, the meeting of the Unsecured Creditors of the Transferee Company ("Meeting") will be held through video conferencing ("VC") / other audio visual means ("OAVM"), to consider, and if thought fit, pass, with or without modification(s), the following resolution for approval of the Scheme by requisite majority as prescribed under Section 230(1) and (6) read with Section 232(1) of the Act.

"RESOLVED THAT pursuant to the provisions of Sections 230 to 232 and other applicable provisions of the Companies Act 2013, the Companies (Compromises, Arrangements and Amalgamations) Rules, 2016 and any other rules, circulars and notifications made thereunder (including any statutory modification or re-enactment thereof, for the time being in force) as may be applicable, relevant provisions of the Income Tax Act, 1961, the Securities and Exchange Board of India (Listing Obligations and Disclosure Requirements) Regulations, 2015 (including any statutory modification(s) or re-enactment thereof, for the time being in force), the Securities and Exchange Board of India Master Circular No. SEBI/HO/CFD/DIL1/CIR/P/ 2021/000000665 dated November 23, 2021 (including any statutory modification(s) or re-enactment thereof, for the time being in force) and any other applicable laws, rules, circulars and regulations, the observation letter/No-objection letter issued by the BSE Limited and the National Stock Exchange of India Limited dated May 30, 2022 and May 31, 2022, respectively, and subject to the relevant provisions of the memorandum of association and articles of association of NIIT Learning Systems Limited and subject to the approval of the Hon'ble National Company Law Tribunal, Chandigarh Bench ("NCLT") and subject to such other approvals, permissions and sanctions of regulatory and other authorities or tribunals, as may be necessary and subject to such conditions and modifications as may be prescribed or imposed by the NCLT or by any regulatory or other authorities, while granting such consents, approvals and permissions, which may be agreed to by the Board of Directors of the Company (hereinafter referred to as the "Board", which term shall be deemed to mean and include one or more Committee(s) constituted /to be constituted by the Board or any other person authorised by it to exercise its powers including the powers conferred by this Resolution), the arrangement embodied in the Composite Scheme of Arrangement between



NIIT Limited ("Transferor Company") and NIIT Learning Systems Limited (formerly known as Mindchampion Learning Systems Limited), a wholly owned subsidiary of the Company ("Transferee Company" / "the Company") and their respective Shareholders and Creditors ("Scheme") the draft of which was circulated along with this Notice, be and is hereby approved.

**RESOLVED FURTHER THAT** for the purpose of giving effect to this resolution and for removal of any difficulties or doubts, the Board, be and is hereby authorized to do all such acts, deeds, matters and things, as it may, in its absolute discretion, deem desirable, necessary, expedient, usual or proper, and to settle any questions or difficulties or doubts that may arise, including passing of such accounting entries and /or making such adjustments in the books of accounts, transfer/vesting of such assets and liabilities as considered necessary to give effect to the above resolution, including issuance and listing of new equity shares under the scheme, settling of any questions or difficulties arising under the Scheme or in regard to and of the meaning or interpretation of the Scheme or implementation thereof or in any matter whatsoever connected therewith, or to review the position relating to the satisfaction of various conditions of the Scheme and if necessary, to waive any of those, and to make modifications, amendments, revisions, edits and all other actions as may be required to finalise the Scheme and do all acts, deeds and things as may be necessary, desirable or expedient for carrying the Scheme into effect or to carry out such modifications/directions as may be required and/or imposed and/or permitted by the NCLT while sanctioning the Scheme, or by any governmental authorities, to do and perform and to authorize the performance of all such acts and deeds which are necessary or advisable for the implementation of the Scheme and upon the sanction of the Scheme by, amongst others, the NCLT and/or SEBI and/or any other regulatory/Government authorities, to implement and to make the Scheme effective, without any further approval of the Board or to approve withdrawal (and where applicable, re-filing) of the Scheme at any stage for any reason including in case any changes and/or modifications are suggested/required to be made in the Scheme or any condition suggested, required or imposed, whether by any shareholder and/or creditor of the Company, the SEBI, the NCLT, and/ or any other authority, are in its view not acceptable to the Company, and/or if the Scheme cannot be implemented otherwise, and to do all such acts, deeds and things as it may deem necessary and desirable in connection therewith and incidental thereto, to approve and authorize execution of any agreements, deeds, documents, declarations, affidavits, writings, etc. (including any alterations or modifications in the documents executed or to be executed), whether or not under the Common Seal of the Company, as may be required from time to time in connection with the Scheme."

## 3. TAKE FURTHER NOTICE that

a. Unsecured Creditors shall have the facility and option of voting on the resolution for approval of the Scheme by casting their votes (a) through e-Voting system available at the Meeting to be held virtually or (b) by remote electronic voting ("remote e-Voting") during the period as stated below:

REMOTE E-VOTING PERIOD				
Commencement of Voting Friday, November 11, 2022 at 09:00 A.M. (IST)				
End of Voting	Monday, November 14, 2022 at 05:00 P.M. (IST)			



- b. Notice has been sent to the Unsecured Creditors, whose names appear in the records of the Transferee Company as on the cut-off date, i.e., April 30, 2022, being the cut-off date for the purpose of dispatch of Notice. Also said Unsecured Creditors only shall be entitled to exercise the voting rights on the resolution proposed in the Notice and attend the Meeting. The voting rights of Unsecured Creditors shall be in proportion to the value of their outstanding dues/claim as per the records of the Company as on the cut-off date.
- c. a copy of the Scheme, statement under Sections 230 and 232 read with Section 102 and other applicable provisions of the Act and Rule 6 of the Companies (Compromises, Arrangements and Amalgamations) Rules, 2016 ("CAA Rules") along with all annexures to such statement are enclosed herewith. A copy of this Notice and the accompanying documents are also placed on the website of the Transferee Company viz. <u>www.niitnguru.com</u> and the website of National Securities Depository Limited at <u>www.evoting.nsdl.com</u>, being the agency appointed by the Company to provide the e-Voting and other facilities for convening of the Meeting through VC/ OAVM.
- d. the Tribunal has appointed Mr. Anand Chhibbar, Senior Advocate, as the Chairperson of the Meeting, Mr. Vaibhav Sharma, Advocate as the Alternate Chairperson for the Meeting and Mr. Pawan Kumar Goyal, Practising Company Secretary, (FCS 2338) as the Scrutinizer for the Meeting.
- e. the above-mentioned Scheme, if approved at the meeting, will be subject to the subsequent sanction of the Tribunal and such other approvals, permissions and sanctions of regulatory or other authorities, as may be necessary.

#### For NIIT Learning Systems Limited

Place : Gurugram Date : October 8, 2022 Sd/-Siddharth Nath Company Secretary Membership No. ACS 53842

Registered Office: Plot No. 85, Sector 32, Institutional Area, Gurugram-122001 (Haryana) CIN: U72200HR2001PLC099478 Website: www.niitnguru.com E-mail: info@niit.com Tel: +91 124 429 3000 Fax: +91 124 429 3333



## NOTES:

- Pursuant to the directions of the Tribunal, *vide* the Tribunal Orders the Meeting of the Unsecured Creditors of the Transferee Company is being conducted through VC / OAVM facility to transact the business set out in the Notice convening this Meeting. As such, physical attendance of Unsecured Creditors has been dispensed with. The deemed venue for the Meeting shall be the Registered Office of the Company.
- 2. Since this Meeting is being held through VC / OAVM, the facility for appointment of proxies by the Unsecured Creditors will not be available for the Meeting and hence the Proxy Form and Attendance Slip are not annexed hereto. Also, no route map of the venue of the Meeting is annexed hereto.
- 3. The statement pursuant to Sections 230 and 232 read with Section 102 and other applicable provisions of the Act and Rule 6 of the CAA Rules in respect of the business set out in the Notice of the Meeting is annexed hereto.
- 4. In terms of the directions contained in the Tribunal Orders, the Notice convening the Meeting is being published by the Company through advertisement in the 'Financial Express' in English language, and in the 'Jansatta' in Hindi language, Delhi NCR Edition indicating the day, date, place and time of the Meeting.
- 5. Unsecured Creditors attending the Meeting through VC / OAVM shall be reckoned for the purpose of quorum. In terms of the Tribunal Orders, the quorum for the meeting of Unsecured Creditors is 14 in number or 40% in value of the Unsecured Creditors attending the meeting. The Tribunal Orders also specified that in case the quorum is not present at the commencement of the meeting, the meeting will be adjourned by 30 minutes and thereafter the Unsecured Creditors present shall be deemed to constitute the quorum.
- 6. The Notice of the Meeting and the accompanying documents mentioned in the Index are being sent through electronic mode to those Unsecured Creditors whose email addresses are registered with the Transferee Company and by registered post / courier to the Unsecured Creditors whose email addresses are not registered with the Transferee Company.

The Unsecured Creditors may note that the aforesaid documents are also available on the website of the Transferee Company and can be accessed / downloaded using the given link: <u>https://www.niitnguru.com/investors/</u>.

7. If so desired, Unsecured Creditors may obtain a physical copy of the Notice and the accompanying documents, i.e., Scheme and the Statement under Sections 230 and 232 read with Section 102 and other applicable provisions of the Act and Rule 6 of the CAA Rules etc., free of charge within 1 (one) working day from the office of the Company on all working days between 10:00 A.M. to 4:00 P.M. upon request. A written request in this regard, along with details of your quantum of Unsecured outstanding dues/claim in the Company, may be addressed to the Company Secretary by sending an



email at info@niit.com or by sending request at the Registered Office of the Company.

8. Institutional/ Corporate Unsecured Creditors, bodies corporate etc. (i.e. other than individuals, HUF, NRI etc.) are required to send legible scanned certified true copy (PDF/JPG Format) of the relevant Board or governing body resolution / Power of Attorney / Authority letter etc. of the representative(s) who are authorized to attend the meeting through VC/OAVM on its behalf and to vote through remote e-Voting or to vote at the meeting. The said resolution/ authorization shall be sent to the Scrutinizer by e-mail to pkgoyal2003@gmail.com with a copy marked to evoting@nsdl.co.in and to the Company at info@niit.com not later than 48 (forty eight) hours before the scheduled time of the commencement of the meeting. It is also requested to upload the same in the e-Voting module in their login.

# 9. PROCEDURE FOR REMOTE E-VOTING, VOTING AT THE MEETING AND JOINING THE MEETING THROUGH VC / OAVM:

- a) Pursuant to the directions of the Tribunal given under the Tribunal Orders and the applicable provisions of the Act read with rules made thereunder, the Transferee Company is providing to its Unsecured Creditors facility to exercise their right to vote on the resolution proposed to be passed
   (i) through remote e-Voting and (ii) at the Meeting by electronic means.
- b) The Transferee Company has appointed NSDL to provide facility for voting through remote e-Voting, for participation in the Meeting through VC / OAVM facility and e-Voting at the Meeting.
- c) Unsecured Creditors may access the same by following the steps mentioned below for Access to NSDL e-Voting system. After successful login, you can see link of "VC/ OAVM link" placed under "Join meeting" menu against company name. You are requested to click on VC/ OAVM link placed under Join Meeting menu. The link for VC/OAVM will be available in Shareholder/ Member login where the EVEN of Company will be displayed. Please note that Unsecured Creditors who do not have the User ID and Password for e-Voting or have forgotten the User ID and Password may retrieve the same by following the remote e-Voting instructions mentioned in the notice to avoid last minute rush.
- d) For convenience of the Unsecured Creditors and proper conduct of Meeting, Unsecured Creditors can login and join 30 (thirty) minutes before the time scheduled for the Meeting. Unsecured Creditors can also login and join anytime throughout the proceedings of Meeting.
- e) Unsecured Creditors are encouraged to join the Meeting through Laptops for better experience. Further Unsecured Creditors desirous of speaking at Meeting, will be required to use Camera and use Internet with a good speed to avoid any disturbance during the meeting.



f) Please note that Unsecured Creditors connecting from Mobile Devices or Tablets or through Laptop connecting via Mobile Hotspot may experience audio/video loss due to fluctuation in their respective network. It is therefore recommended to use Stable Wi-Fi or LAN Connection to mitigate any kind of aforesaid glitches.

# g) THE INSTRUCTIONS FOR UNSECURED CREDITORS FOR REMOTE E-VOTING ARE AS UNDER:

The remote e-Voting period shall commence on Friday, November 11, 2022 (9:00 A.M.) (IST) and ends on Monday, November 14, 2022 (5:00 P.M.) (IST)

- a) Visit the e-Voting website of NSDL. Open web browser by typing the following URL: <u>https://www.evoting.nsdl.com/</u> either on a Personal Computer or on a mobile.
- b) Once the home page of e-Voting system is launched, click on the icon "Login" which is available under 'Shareholder / Member' section.
- c) A new screen will open. You will have to enter your User ID, your Password and a Verification Code as shown on the screen.
- d) Your Login id and password details casting your vote electronically and for attending the Meeting through VC/ OAVM are attached in the pdf file enclosed herewith. Please note that the password to open the pdf file is the unique id mentioned above.
- e) For the first time the system will ask to reset your password.
- After entering your password, tick on Agree to "Terms and Conditions" by selecting on the check box.
- g) Now, you will have to click on "Login" button.
- h) After you click on the "Login" button, Home page of e-Voting will open.
- i) You will be able to see the EVEN no. of the company.
- j) Click on "EVEN" of company to cast your vote.
- k) Now you are ready for e-Voting as the Voting page opens.
- Cast your vote by selecting appropriate options i.e. assent or dissent, and click on "Submit" and also "Confirm" when prompted.
- m) Upon confirmation, the message "Vote cast successfully" will be displayed.
- n) You can also take the printout of the votes cast by you by clicking on the print option on the confirmation page.



- 0) Once you confirm your vote on the resolution, you will not be allowed to modify your vote.
- p) If you face any problems/experience any difficulty or If you forgot your password please feel free to contact toll free number 1800 1020 990 /1800 224 430 or contact on email id <u>evoting@nsdl.co.in</u>

## h) THE INSTRUCTIONS FOR UNSECURED CREDITORS FOR E-VOTING ON THE DAY OF THE MEETING ARE AS UNDER:

- 1. The procedure for e-Voting on the day of the Unsecured Creditor Meeting is same as the instructions mentioned above for remote e-Voting.
- Only those Unsecured Creditors, who will be present in the Meeting through VC / OAVM facility and have not casted their vote on the Resolution through remote e-Voting and are otherwise not barred from doing so, shall be eligible to vote through e-Voting system in the Unsecured Creditors Meeting.
- 3. Unsecured Creditors who have cast their votes by remote e-Voting may also attend the Meeting but shall not be entitled to cast their votes again at the Meeting. Once the vote on the resolution is cast, by Unsecured Creditors, Unsecured Creditors will not be allowed to change it subsequently or cast the vote again.
- 4. Unsecured Creditors can opt for only single mode of voting i.e., through remote e-Voting or e-Voting at the Meeting. If Unsecured Creditors casts vote(s) by both modes, then voting done through remote e-Voting shall prevail and vote(s) cast at the Meeting shall be treated as "INVALID".
- 5. Unsecured Creditors who would like to express their views / ask questions during the meeting may register themselves as a speaker till Tuesday, November 8, 2022, by sending request mentioning their name, e-mail ID, mobile number to <u>info@niit.com</u>. The Unsecured Creditors who have registered themselves as speaker will only be allowed to express their views/ ask questions during the meeting. The Company reserves the right to restrict the number of speakers depending on the availability of time for the meeting. The Unsecured Creditors who do not wish to speak during the meeting but have queries may send their queries to <u>info@niit.com</u> mentioning their name, e-mail ID, mobile number. The Company will reply to these queries suitably by email.

# i) INSTRUCTIONS FOR UNSECURED CREDITORS FOR ATTENDING THE MEETING THROUGH VC/OAVM ARE AS UNDER:

Unsecured Creditors will be provided with a facility to attend the Meeting through VC/OAVM through the NSDL e-Voting system. Unsecured Creditors may access the same at <u>https://www.evoting.nsdl.com</u> under shareholders/members login by using the remote e-Voting credentials.



The link for VC/OAVM will be available in shareholders/members login where the EVEN of Company will be displayed.

j) Unsecured Creditors are requested to note the following contact details for addressing e-Voting related grievances :

Ms. Sarita Mote, Assistant Manager National Securities Depository Limited 4th Floor, 'A' Wing, Trade World, Kamala Mills Compound Senapati Bapat Marg, Lower Parel, Mumbai-400 013 Toll-fee No.: 18001020990/ 1800224430 E-mail: <u>evoting@nsdl.co.in</u>

- k) Pursuant to the directions of the Tribunal, Mr. Pawan Kumar Goyal, Practising Company Secretary, (FCS 2338), shall act as Scrutinizer to scrutinize the process of remote e-Voting and e-Voting at the Meeting in a fair and transparent manner.
- I) E-Voting Results
  - The Scrutinizer shall, after the conclusion of e-Voting at the Meeting, unblock the votes cast through remote e-Voting and votes cast during the Meeting and will submit a consolidated Scrutinizer's Report of the total votes cast in favour or against, if any, to the Chairperson of the Meeting. The result of e-Voting will be declared by the Chairperson of the Meeting within 2 working days from the conclusion of the Meeting upon receipt of the Scrutinizer's Report. The results declared, along with the Scrutinizer's Report, shall be displayed on the notice board of registered office of the Company and hosted on the Company's website at www.niitnguru.com and on the website of NSDL.
  - Subject to receipt of requisite majority of votes (as per Section 230 to 232 of the Act), the Resolution proposed in the Notice shall be deemed to have been passed on the date of the Meeting i.e. November 15, 2022.
- m) Other instructions:

Please note that:

 Unsecured Creditors are requested to carefully read all the Notes set out herein and in particular, instructions for joining the Meeting, manner of casting vote through remote e-Voting or e-Voting at the Meeting.



- Login to e-Voting website will be disabled upon five unsuccessful attempts to key-in the correct password. In such an event, you will need to go through 'Forgot Password' option available on the site to reset the same.
- It is strongly recommended not to share your password/OTP with any other person and take utmost care to keep it confidential.

## **10. PROCEDURE FOR INSPECTION OF DOCUMENTS:**

Documents for inspection as referred to the Notice will be available electronically/ physically for inspection on all working days between 10:00 A.M. to 4:00 PM within 1 (one) working day upon request, without any fee by the Unsecured Creditors from the date of circulation of this Notice up to the date of Meeting. Unsecured Creditors seeking to inspect such documents can do so on the website of the Transferee Company at: <u>https://www.niitnguru.com/investors/</u> under Section "Scheme of Arrangement"

Unsecured Creditors seeking any information with regard to the matter proposed to be considered at the Meeting, are requested to write to the Transferee Company at least seven days before the date of the Meeting through email on <u>info@niit.com</u> or by sending written request at the Registered Office of the Company. The same will be replied by the Transferee Company, suitably.



## **BEFORE THE NATIONAL COMPANY LAW TRIBUNAL,**

## **CHANDIGARH BENCH**

## CA (CAA) No. 37/Chd/Hry/2022

IN THE MATTER OF THE COMPANIES ACT, 2013

AND

#### IN THE MATTER OF:

Application under Sections 230 to 232 of the Companies Act, 2013.

AND

#### IN THE MATTER OF:

Composite Scheme of Arrangement between NIIT Limited and NIIT Learning Systems Limited and their respective Shareholders and Creditors under Sections 230 to 232 and other applicable provisions of the Companies Act, 2013.

AND

#### IN THE MATTER OF:

**NIIT Limited**, (**CIN:** L74899DL1981PLC015865, **PAN:** AAACN0085D), a public limited company incorporated under the Companies Act, 1956, having its Registered Office at Plot No. 85, Sector 32, Institutional Area, Gurugram-122001 (Haryana).

#### ...Applicant Company 1 /Transferor Company

**NIIT Learning Systems Limited, (CIN:** U72200HR2001PLC099478, **PAN:** AACCM9500C), a public limited company incorporated under the Companies Act, 1956, having its Registered Office at Plot No. 85, Sector 32, Institutional Area, Gurugram-122001 (Haryana).

#### ...Applicant Company 2 /Transferee Company

EXPLANATORY STATEMENT UNDER SECTIONS 230 AND 232 READ WITH SECTION 102 AND OTHER APPLICABLE PROVISIONS OF THE COMPANIES ACT, 2013 ("ACT") AND RULE 6 OF THE COMPANIES (COMPROMISES, ARRANGEMENTS AND AMALGAMATIONS) RULES, 2016 ("CAA RULES") TO THE NOTICE OF THE MEETING OF EQUITY SHAREHOLDERS, UNSECURED AND SECURED CREDITORS, OF NIIT LIMITED AND UNSECURED CREDITORS OF NIIT LEARNING SYSTEMS LIMITED, CONVENED PURSUANT TO ORDER OF THE HON'BLE NATIONAL COMPANY LAW TRIBUNAL, CHANDIGARH BENCH ("TRIBUNAL/NCLT") DATED AUGUST 29, 2022 READ WITH ORDER DATED SEPTEMBER 08, 2022 ("ORDERS")

This is a statement accompanying the notice convening the meeting of Equity Shareholders, Unsecured Creditors, Secured Creditors of NIIT Limited and Unsecured Creditors of NIIT Learning Systems Limited, for the purpose of their consideration and if thought fit, approving, with or without modification(s), the proposed Scheme of Arrangement between NIIT Limited ("**Transferer Company**") and NIIT Learning Systems Limited ("**Transferee Company**") and their respective shareholders and creditors ("**Scheme**") appended herewith as **Annexure-1**. The Scheme provides for *inter alia*, (i) the reduction of the existing paid up share capital and the securities premium against the accumulated losses of the Transferee Company, with the approval of the NCLT in terms of Section 66 of the Act as elaborated in Part III of the Scheme; and (ii) the transfer and vesting of the CLG Business Undertaking of the Transferor Company to the Transferor Company between Signal to 230 to 232 and other relevant provisions of the Act in the manner provided for in the Scheme and in compliance with Section 2(19AA) of Income Tax Act, 1961 as elaborated in Part IV of the Scheme.

Capital terms not defined herein and used in the notice and this statement shall have the same meaning as ascribed to them in the Scheme.



#### I. Background of the Companies

- 1. Particulars of the Transferor Company
  - (a) NIIT Limited ("Transferor Company") having Corporate Identity Number (CIN) L74899DL1981PLC015865, was initially incorporated in the State of Punjab as a private company under the Companies Act, 1956 on December 2, 1981 under the name of Pace Education Private Limited vide Certificate of Incorporation issued by the Registrar of Companies, Punjab, H.P. and Chandigarh. The registered office of the Transferor Company was changed from the State of Punjab to New Delhi vide Certificate of Registration dated June 4, 1983 issued by the Assistant Registrar of Companies, Delhi and Haryana. The status of the Transferor Company was changed to a public limited company on October 27, 1988. The name of Transferor Company was changed to its present name vide fresh certificate of incorporation dated November 16, 1990 issued by the Registrar of Companies, Delhi and Haryana. The status of the Transferor Company was changed to its present name vide fresh certificate of incorporation dated November 16, 1990 issued by the Registrar of Companies, Delhi and Haryana. The ransferor Company had its registered office at 8, Balaji Estate, First Floor, Guru Ravi Das Marg, Kalkaji, New Delhi, which was shifted to Plot No. 85, Sector-32, Institutional Area, Gurugram 122001 (Haryana) with effect from November 5, 2021. Its Permanent Account Number with the Income Tax Department is AAACN0085D. The email address of the Transferor Company is investors@nilt.com and its website is www.nilt.com. The equity shares of the Transferor Company are listed on BSE Limited ("BSE") and National Stock Exchange of India Limited ("NSE").

During the last five years, there has been no change in the name of the Transferor Company.

- (b) The main objects of the Transferor Company, as set out in its Memorandum of Association, have been reproduced below :
  - "1) To carry on the business of rendering management services like staff and management recruitment, skill development, training and placements, technical analysis of data, electronic data processing and to establish and render all consultancy and other professional services of professional and technical nature.
  - 2) To run and conduct bureau for computer services and in particular to develop, design, programme, conduct feasibility studies and also to acquire and agency for computers, their repair, maintenance and installation.
  - 3) To print, publish, distribute, import, export, sell, buy or otherwise deal in research reports, newsletters, books, pamphlets and other related publications relating to computers and electronics in general.
  - 4) To carry on the business of providing and supply of end-to-end Information Technology Solutions, including turnkey solutions, including systems integration of software, computers, peripherals, networking and communication components, cabling, power supply equipment, appropriate fixtures, metering and monitoring devices, conventional and broad-band wireless, wireline and optical communications equipment and to undertake all other related activities.
  - 5) To carry on the business of providing solutions and services related to Web-technologies, the Internet and e-Commerce, including but not limited to hosting and application services."

During the last five years, there has been no change in the objects clause of the Transferor Company.

- (c) The Transferor Company is a leading global talent development corporation that is engaged in building skilled human capital and enhancing workforce talent worldwide. The Transferor Company which helped the nascent IT industry overcome its human resource challenges, today ranks among the world's leading training companies. With a footprint in over 30 countries, the Transferor Company offers training and development solutions to enterprises and individuals through its two businesses– Corporate Learning Group ("CLG") and Skills & Careers Group ("SNC"). A brief on the activities being carried out by the two businesses is provided hereunder:
  - (i) <u>CLG</u>: This business offers Managed Training Services ("MTS") which includes outsourcing of Learning & Development ("L&D") and Talent Transformation Services to market-leading companies and institutions in North America, Europe, Asia, and Oceania. The comprehensive suite of MTS includes custom curriculum design and content development, learning administration, learning delivery, strategic sourcing, learning technology, and advisory services. L&D Transformation Services include augmented reality/ virtual reality based learning solutions, curriculum transformation, and portfolio optimization. With a team of some of



the world's finest learning professionals, CLG helps customers run training like a business by improving the efficiency and effectiveness of their L&D and Talent Management functions.

- (ii) <u>SNC</u>: This business offers a diverse range of training programs, certifications and solutions to career seekers and working professionals. Its offerings include software and product engineering, data sciences & analytics, cloud computing, cybersecurity, banking, insurance & finance, digital marketing, content design, UI/UX, project/product/program management, sales & service excellence, professional life skills, business process excellence, and multi-sectoral vocational & professional skills. SNC offers these programs predominantly in India and emerging economies. The programs are delivered through robust digital and hybrid learning models which connect corporate and individual learners seamlessly. With its comprehensive set of offerings, SNC helps in building multi-skilled full stack professionals at scale.
- (d) The share capital of the Transferor Company on January 28, 2022 i.e. date of approval of the Scheme by the Board of Directors of the Transferor Company was as follows:

Particulars	Amount in INR
Authorized Capital	
41,10,00,000 equity shares of INR 2/- each	82,20,00,000
25,00,000 redeemable preference shares of INR 100/- each	25,00,00,000
35,00,00,000, 8.5% cumulative redeemable preference shares of INR 1/- each	35,00,00,000
Total	1,42,20,00,000
Issued share capital	
13,37,45,381* equity shares of INR 2/- each	26,74,90,762
Subscribed and paid–up share capital	
13,37,39,381 equity shares of INR 2/- each	26,74,78,762

\*includes 6000 equity shares forfeited amounting to INR 12,000

Further, since January 28, 2022, the Transferor Company has issued 7,07,145 equity shares of INR 2/each which were allotted against stock options exercised by employees of the Transferor Company under the Existing ESOP Scheme. Pursuant to such ESOP allotment, the share capital structure of the Transferor Company as on the date of this notice is as follows:

Particulars	Amount in INR
Authorized Capital	
41,10,00,000 equity shares of INR 2/- each	82,20,00,000
25,00,000 redeemable preference shares of INR 100/- each	25,00,00,000
35,00,00,000, 8.5% cumulative redeemable preference shares of INR 1/- $\operatorname{each}$	35,00,00,000
Total	1,42,20,00,000
Issued share capital	
13,44,52,526* equity shares of INR 2/- each	26,89,05,052
Subscribed and paid-up share capital	
13,44,46,526 equity shares of INR 2/- each	26,88,93,052

\*includes 6000 equity shares forfeited amounting to INR12,000



As on the date of this notice, the Transferor Company has 96,43,939/- outstanding stock options, the exercise of which will result in an increase in the issued, subscribed and paid-up share capital of the Transferor Company.

The latest audited annual financial statements of the Transferor Company for the financial year ended on March 31, 2022 are attached hereto as **Annexure 2** and consolidated and standalone unaudited financial results (limited reviewed) of the Transferor Company for the quarter ended June 30, 2022 are attached hereto as **Annexure 3**.

(e) The details of Directors and Promoters of the Transferor Company (as on the date of the notice) along with their addresses are mentioned herein below:

S. No.	Name	Date of Appointment	Age	Designation	Address
1	Mr. Rajendra Singh Pawar	02-12-1981	71	Non-Executive Chairman	N-3, Panchshila Park, New Delhi 110017
2	Mr. Vijay Kumar Thadani	02-12-1981	71	Vice-Chairman & Managing Director	1012 B, The Magnolias, DLF Golf Links, Near Park, DLF City-5, Gurugram, Haryana 122009
3	Mr. Parappil Rajendran	01-05-1990	69	Joint Managing Director	103, Anand Lok, New Delhi-110049
4	Mr. Sapnesh Kumar Lalla	05-08-2021	56	Executive Director & Chief Executive Officer	ES 187, E Space, Nirvana Country, Gurugram-122018
5	Mr. Anand Sudarshan	11-10-2013	62	Independent Director	G-15, Epsilon, Yemalur Main Road, Bangalore, Karnataka-560037
6	Mr. Ravinder Singh	29-03-2019	71	Independent Director	H. No. 12, 1 <sup>st</sup> Floor, NRI Colony, Mandakni Enclave, New Delhi-110019
7	Ms. Geeta Mathur	01-04-2014	55	Independent Director	B-1/8, Vasant Vihar, New Delhi-110057
8	Ms. Avani Vishal Davda	05-06-2021	43	Independent Director	B-82, Heera Panna, B.D. Road, Haji Ali, Mumbai-400026
9	Ms. Sangita Singh	05-06-2021	53	Independent Director	255, Prestige Ozone, Whitefield Main Road, Bangalore-560066
10	Mr. Ravindra Babu Garikipati	11-11-2021	57	Independent Director	88-B, Sunny Brooks, Sarjapura Main Road, New Wipro Corp Office, Doddakannalli, Carmelaram, Bangaore - 560035
11	Ms. Leher Vijay Thadani	05-08-2021	37	Non-Executive Director	1012 B, The Magnolias, DLF Golf Links, Near Park, DLF City-5, Gurugram, Haryana 122009
12	Mr. Udai Singh Pawar	05-08-2021	40	Non-Executive Director	401, HSG Aashna Co-Op Society, St. Martin Road, Bandra (W), Mumbai- 400050

(i) Directors



(ii) Promoter and Promoter Group

S. No.	Name	Category	Number of equity shares held	Address
1	Rajendra Singh Pawar and Neeti Pawar	Promoter	1,55,000	N-3, Panchshila Park, New Delhi-110017
2	Vijay Kumar Thadani and Renuka Vijay Thadani	Promoter	1,55,000	1012 B, The Magnolias, DLF Golf Links, Near Park, DLF City-5, Gurugram, Haryana 122009
3	Neeti Pawar and Rajendra Singh Pawar	Promoter Group	4,27,326	N-3, Panchshila Park, New Delhi-110017
4	Urvashi Pawar	Promoter Group	56,250	N-3, Panchshila Park, New Delhi-110017
5	Unnati Pawar	Promoter Group	56,242	N-3, Panchshila Park, New Delhi-110017
6	Udai Singh Pawar	Promoter Group	7,500	401, HSG Aashna Co-Op Society, St. Martin Road, Bandra (W), Mumbai- 400050
7	Rajendra Singh Pawar as Trustee of Pawar Family Trust	Promoter Group	2,24,45,644	8, Balaji Estate, 1 <sup>st</sup> Floor, Guru Ravi Das Marg, Kalkaji, New Delhi-110019
8	R S Pawar HUF	Promoter Group	2,527	N-3, Panchshila Park, New Delhi-110017
9	Renu Kanwar and Vandana Katoch	Promoter Group	2,339	H-24, Kailash Colony, New Delhi-110048
10	Santosh Dogra	Promoter Group	1,687	H No. 501, Sector 7, Channi Himmat Jammu, J AND K-180015
11	Janki Jamwal and Neeti Pawar	Promoter Group	652	N-3, Panchshila Park, New Delhi-110017
12	Janki Jamwal and Pramod Singh Jamwal	Promoter Group	562	N-3, Panchshila Park, New Delhi-110017



S. No.	Name	Category	Number of equity shares held	Address
13	Janki Jamwal and Keerti Katoch	Promoter Group	562	N-3, Panchshila Park, New Delhi-110017
14	Renuka Vijay Thadani and Vijay Kumar Thadani	Promoter Group	1,000	1012 B, The Magnolias, DLF Golf Links, Near Park, DLF City-5, Gurugram, Haryana 122009
15	Vijay Kumar Thadani as Trustee of Thadani Family Trust	Promoter Group	2,29,94,229	8, Balaji Estate, 1ª Floor, Guru Ravi Das Marg, Kalkaji, New Delhi-110019
16	V K Thadani HUF	Promoter Group	2,527	1012 B, The Magnolias, DLF Golf Links, Near Park, DLF City-5, Gurugram, Haryana 122009
17	Rasina Uberoi	Promoter Group	15,464	40 Sukhumvit SOI 19 Villa Bajaj, Wattana, Bangkok, Thailand- 10110
18	Rubika Vinod Chablani	Promoter Group	1,687	PO BOX 1545, Dubai, UAE
19	Arvind Thakur	Promoter Group	5,66,829	504 V Floor, Kings Block Royal Retreat, Charmwood Village, Faridabad-121009
20	Kailash K Singh and Yogesh Singh	Promoter Group	750	C 233, Indira Nagar, Lucknow, UP-226016

Note:

- (a) Details of the persons / entities of the promoter group who are holding shares of the Transferor Company are provided.
- (b) For Promoter / Promoter Group :
  - Rajendra Singh Pawar and Vijay Kumar Thadani are the only promoters of the Transferor Company.
  - In the joint holdings of
    - (a) Rajendra Singh Pawar and Neeti Pawar;
    - (b) Neeti Pawar & Rajendra Singh Pawar;
    - (c) Vijay Kumar Thadani and Renuka Vijay Thadani; and
    - (d) Renuka Vijay Thadani & Vijay Kumar Thadani,
    - the second holder is for purpose of convenience only and do not hold any beneficial interest.



(iii) The details of the shareholding of the Directors and Key Managerial Personnel of the Transferor Company, in the Transferor Company and in the Transferee Company, as on date of this notice is as follows:

S. No.	Name	Designation	Number of equity shares held in Transferor Company	Number of equity shares held in Transferee Company
1	Mr. Rajendra Singh Pawar	Non-Executive Chairman	5,84,853*	NIL
2	Mr. Vijay Kumar Thadani	Vice-Chairman & Managing Director	1,58,527#	NIL
3	Mr. Parappil Rajendran	Joint Managing Director	16,49,191 <sup>\$,^</sup>	NIL
4	Mr. Sapnesh Kumar Lalla	Executive Director & Chief Executive Officer	4,73,052^	NIL
5	Mr. Anand Sudarshan	Independent Director	NIL	NIL
6	Mr. Ravinder Singh	Independent Director	630 <sup>®</sup>	NIL
7	Ms. Geeta Mathur	Independent Director	NIL	NIL
8	Ms. Avani Vishal Davda	Independent Director	NIL	NIL
9	Ms. Sangita Singh	Independent Director	NIL	NIL
10	Mr. Ravindra Babu Garikipati	Independent Director	NIL	NIL
11	Ms. Leher Vijay Thadani	Non-Executive Director	NIL	NIL
12	Mr. Udai Singh Pawar	Non-Executive Director	7,500	NIL
13	Mr. Sanjay Mal	Chief Financial Officer	78,704^	1 (as nominee of Transferor Company)
14	Mr. Deepak Bansal	Company Secretary	4,000^	NIL

Notes:

- \* Including 1,55,000 shares as first holder with spouse, 4,27,326 shares as second holder with spouse and 2,527 shares as Karta and doesn't include 2,24,45,644 equity shares held by Mr. Rajendra Singh Pawar, as trustee of Pawar Family Trust
- # Including 1,55,000 shares with spouse as first holder, 1,000 shares as second holder with spouse and 2,527 shares as Karta and doesn't include 2,29,94,229 equity shares held by Mr. Vijay Kumar Thadani, as trustee of Thadani Family Trust
- \$ Including 7,537 shares as first holder and 7,60,052 shares as second holder with spouse

@ Including 198 shares held as second holder with spouse

A This does not include Stock Options (vested/ unvested, yet to be exercised) granted by the Transferor Company from time to time



- 2. Particulars of the Transferee Company
  - (a) NIIT Learning Systems Limited ("Transferee Company") having Corporate Identity Number (CIN) U72200HR2001PLC099478 was incorporated as a public limited company under the Companies Act, 1956 on July 16, 2001 under the name of Minimally Invasive Education Company Limited. The name of the Transferee Company was changed to Hole-In-The-Wall Education Limited *vide* fresh certificate of incorporation dated February 7, 2003 issued by the Registrar of Companies, National Capital Territory of Delhi and Haryana. The name of the Transferee Company was changed to Mindchampion Learning Systems Limited *vide* fresh certificate of incorporation dated June 18, 2015 issued by Registrar of Companies, National Capital Territory of Delhi and Haryana. Further, the name of the Transferee Company was changed to its present name i.e. NIIT Learning Systems Limited *vide* fresh certificate of incorporation dated office at 8, Balaji Estate, First Floor, Guru Ravi Das Marg, Kalkaji, New Delhi-110019 which was shifted to Plot No. 85, Sector-32, Institutional Area, Gurugram 122001 (Haryana) with effect from November 5, 2021. Its Permanent Account Number with the Income Tax Department is AACCM9500C. The email address of the Transferee Company is info@niit.com. The shares of the Transferee Company are not listed on any of the stock exchanges.
  - (b) The main objects of the Transferee Company, as set out in its Memorandum of Association, have been reproduced below:
    - "1) To involve in the research and development activities for the purpose of discovering the extent to which poor children in rural and slum areas in India can (a) access and (b) learn from web-based curricula using a purpose built 'Internet kiosk'; the minimal level of intervention required to assist children to master a curriculum and the extent to which this intervention can be software based; the extent to which the 'Internet kiosk' concept is commercially viable, thus enabling the project to become sustainable in the medium to long term.
    - 2) To engage into the business of providing education, training and skill development in the field of education including but not limited to computer hardware, software, networking, web technology and e-commerce.
    - 3) To engage into the provide consultancy services to Government, Semi Government and private agencies engaged in research and development in computer education, software development, internet and e-commerce.
    - 4) To carry on the business of providing solutions and services related to Web-technologies, the Internet and e-commerce, including but not limited to hosting and application services.
    - 5) To carry on the business of providing and supply of systems integration of software, computer hardware, computer peripherals, networking and communication components, cabling, power supply equipment, appropriate fixtures, metering and monitoring devices, conventional and broad-band wireless, wireline and optical communications equipment and to undertake all other related activities."

During the last five years, there has been no change in the objects clause of the Transferee Company.

(c) The Transferee Company is engaged in providing managed training solutions which predominantly include technology-based solutions for learning and education management to improve efficiency and effectiveness to customers in the education sector in India and international markets. The Transferee Company also offers a comprehensive suite of solutions including content, learning delivery, assessments and technology for students and teachers, as well as solutions for institution administration and management.



(d) The share capital of the Transferee Company as on date of this notice is as follows:

Particulars	Amount in INR
Authorized Capital	
12,00,00,000 equity shares of INR 10/- each	1,20,00,00,000
Total	1,20,00,00,000
Issued, Subscribed and paid–up share capital	
11,55,64,072 equity shares of INR 10/- each	1,15,56,40,720
Total	1,15,56,40,720

There is no change in the capital structure of the Transferee Company since January 28, 2022 i.e. date of approval of the Scheme by the Board of Directors of the Transferee Company.

The latest audited annual financial statements of the Transferee Company for the financial year ended on March 31, 2022 are attached hereto as **Annexure 4**. The standalone unaudited financial accounts for quarter ended June 30, 2022 are attached hereto as **Annexure 5**.

(e) The details of Directors and Promoters of the Transferee Company (as on the date of the notice) along with their addresses are mentioned herein below:

S. No.	Name	Date of Appointment	Age	Designation	Address
1	Mr. Parappil Rajendran	16-07-2001	69	Non-Executive Chairman	103, Anand Lok, New Delhi-110049
2	Mr. Vijay Kumar Thadani	14-03-2016	71	Non-Executive Director	1012 B, The Magnolias, DLF Golf Links, Near Park, DLF City-5, Gurugram, Haryana 122009
3	Mr. Sapnesh Kumar Lalla	10-05-2017	56	Non-Executive Director	ES 187, E Space, Nirvana Country, Gurugram-122018
4	Ms. Mita Brahma	05-08-2021	66	Non-Executive Director	M 43 Tower 6, Ridgewood Estate, DLF Phase 4, Gurugram-122009

(i) Directors

#### (ii) Promoter

The Transferee Company is a wholly owned subsidiary of NIIT Limited, the Transferor Company.

S. No.	Name	Number of equity shares held	Address
1	NIIT Limited		Plot No. 85, Sector-32, Institutional Area, Gurugram 122001 (Haryana)

\* includes 6 equity shares held through 6 nominee shareholders holding 1 equity share each on behalf of NIIT Limited



(iii) The details of the shareholding of the Directors and Key Managerial Personnel of the Transferee Company, in the Transferee Company and in the Transferor Company, as on date of this notice is as follows:

S. No.	Name	Desigination	Number of equity shares held in Transferee Company	Number of equity shares held in Transferor Company
1	Mr. Parappil Rajendran	Non-Executive Chairman	NIL	16,49,191\$^
2	Mr. Vijay Kumar Thadani	Non-Executive Director	NIL	1,58,527#
3	Mr. Sapnesh Kumar Lalla	Non-Executive Director	NIL	4,73,052^
4	Ms. Mita Brahma	Non-Executive Director	NIL	NIL
5	Ms. Leena Khokha	Manager	NIL	0^
6	Mr. Sanjay Kumar Jain	Chief Financial Officer	NIL	1,000^
7	Mr. Siddharth Nath	Company Secretary	NIL	NIL

Notes:

- \$ Including 7,537 shares as first holder and 7,60,052 shares as second holder with spouse
- # Including 1,55,000 shares with spouse as first holder, 1,000 shares as second holder with spouse and 2,527 shares as Karta and doesn't include 2,29,94,229 equity shares held by Mr. Vijay Kumar Thadani, as trustee of Thadani Family Trust
- A This does not include Stock Options (vested/ unvested, yet to be exercised) granted by the Transferor Company from time to time

#### II. Details of the Board meeting at which the Scheme was approved by the Board of Directors of the Companies including the name of the Directors who voted in favour of the resolution, who voted against the resolution and who did not vote or participate on such resolution

(a) The Board of Directors of the Transfror Company at its Board Meeting held on January 28, 2022, unanimously approved the Scheme, as per following voting details :

Sr. No.	Name of Director	Voted in favour / against / did not participate or vote	
1	Mr. Rajendra Singh Pawar	Voted in favour	
2	Mr. Vijay Kumar Thadani	Voted in favour	
3	Mr. Parappil Rajendran	Voted in favour	
4	Mr. Sapnesh Kumar Lalla	Voted in favour	
5	Mr. Anand Sudarshan	Voted in favour	
6	Mr. Ravinder Singh	Voted in favour	
7	Ms. Geeta Mathur	Voted in favour	



Sr. No.	Name of Director	Voted in favour / against / did not participate or vote	
8	Ms. Avani Vishal Davda	Voted in favour	
9	Ms. Sangita Singh	Voted in favour	
10	Mr. Ravindra Babu Garikipati	Voted in favour	
11	Ms. Leher Vijay Thadani	Voted in favour	
12	Mr. Udai Singh Pawar	Voted in favour	

(b) The Board of Directors of the Transferee Company at its Board Meeting held on January 28, 2022 unanimously approved the Scheme, as per following voting details:

Sr. No.	Name of Director	Voted in favour / against / did not participate or vote	
1	Mr. Parappil Rajendran	Voted in favour	
2	Mr. Vijay Kumar Thadani	Voted in favour	
3	Mr. Sapnesh Kumar Lalla	Voted in favour	
4	Ms. Mita Brahma	Voted in favour	

#### III. Salient Features of the Scheme

The salient features of the Scheme, inter alia, are as stated below. The capitalized terms used herein shall have the same meaning as ascribed to them in Clause 1 of Part I of the Scheme:

- (a) The Scheme provides for *inter alia*, the following:
  - reduction of the existing paid up equity share capital and the securities premium against the accumulated losses of the Transferee Company without any further act and deed, with the approval of Hon'ble Tribunal in terms of Section 66 of the Act as elaborated in Part III of the Scheme;
  - (ii) the transfer and vesting of the CLG Business Undertaking of the Transferor Company to the Transferee Company and the consequent issue of equity shares by the Transferee Company to the shareholders of the Transferor Company pursuant to Sections 230 to 232 and other relevant provisions of the Act in the manner provided for in the Scheme and in compliance with Section 2(19AA) of Income Tax Act, 1961 as elaborated in Part IV of the Scheme;
  - (iii) re-organization of the authorized share capital of the Transferee Company as elaborated in Part V of the Scheme.
- (b) Upon the Scheme becoming effective, the existing paid up equity share capital of the Transferee Company comprising of 11,55,64,072 equity shares of INR 10/- each aggregating to INR 1,15,56,40,720 (Indian Rupees One Hundred Fifteen Crores Fifty Six Lakh Forty Thousand Seven Hundred and Twenty) and securities premium amounting to INR 2,00,0000 (Indian Rupees Two Crores) shall stand reduced and cancelled pursuant to Section 66 and other applicable provisions of the Act.
- (c) In consideration for the transfer and vesting of the CLG Business Undertaking, the Transferee Company shall issue and allot equity shares to the shareholders of the Transferor Company which will be listed and/ or admitted to trading on the Stock Exchanges where the shares of the Transferor Company are listed on the Effective Date of the Scheme.
- (d) The equity shares of the Transferor Company shall continue to be listed on the Stock Exchanges.



- (e) Upon the Scheme becoming effective, but prior to issuance and allotment of shares of the Transferee Company to the shareholders of the Transferor Company, the authorised share capital of the Transferee Company shall be reclassified/reorganized by reducing the face value of equity shares to INR 2 (Indian Rupees Two, only) divided into 60,00,000,000 equity shares of INR 2 (Indian Rupees Two, only) each aggregating to INR 1,20,00,000 (Indian Rupees One Hundred Twenty Crores).
- (f) The Scheme is and shall be conditional upon and subject to:
  - The approval by the requisite majorities of the classes of persons, including shareholders, creditors of the Transferor Company and the Transferee Company as may be directed by the NCLT under Sections 230-232 of the Act;
  - (ii) The sanctioning of the Scheme by the NCLT, whether with any modifications or amendments as NCLT may deem fit or otherwise;
  - (iii) The filing of the certified copies of the orders of the NCLT with the Registrar of Companies, National Capital Territory of Delhi and Haryana, by the Transferor Company and the Transferee Company, as the case may be; and
  - (iv) Any other sanctions and orders as may be directed by the NCLT in respect of the Scheme.

# Note: The above are the salient features of the Scheme. You are requested to read the entire text of the Scheme annexed hereto to get fully acquainted with the provisions thereof.

#### IV. Appointed Date and Effective Date

- (a) The Appointed Date of the Scheme shall be the April 1, 2022 or such other date as may be approved by the NCLT.
- (b) The Scheme shall become effective from the Appointed Date but shall be operative from the Effective Date, i.e. the date on which the Scheme shall become effective pursuant to Clause 12 of the Scheme.

#### V. Relationship subsisting between Parties to the Scheme

The Transferee Company is a wholly owned subsidiary of the Transferor Company.

#### VI. <u>Rationale and benefits of the Scheme</u>

- A. The transfer and vesting of the CLG Business Undertaking into the Transferee Company pursuant to this Scheme shall be in the interest of all concerned stakeholders including shareholders, customers, creditors, employees and general public, in the following ways:
  - (a) The CLG Business and the Residual Business (defined hereinafter) address different market segments with unique opportunities and dynamics in terms of business strategy, customer set, geographic focus, competition, capabilities set, talent needs and distinct capital requirements. The transfer of the CLG Business Undertaking into the Transferee Company will enable each business to sharpen their focus and organize their activities and resources to improve their offerings to their respective customers. This would help to improve their competitiveness, operational efficiency, agility and strengthen their position in relevant markets resulting in more sustainable growth and competitive advantage.
  - (b) Both businesses have attained a significant size, scale and have a large headroom for growth in their respective markets. As both these businesses are entering the next phase of growth, the transfer and vesting of the CLG Business Undertaking into the Transferee Company pursuant to this Scheme would result in focused management attention and efficient administration to maximize their respective potential.
  - (c) Further, as the two businesses have separate growth trajectories, risk profile and capital requirement, the segregation of the CLG Business Undertaking and the Residual Business will enable independent value discovery and lead to unlocking of value for each business.
  - (d) The Transferee Company is the existing wholly owned subsidiary of Transferor Company that provides managed training solutions which predominantly include technology-based solutions to customers. Housing the CLG Business Undertaking in the Transferee Company is expected to be synergistic and



will leverage the experience and expertise available in the Transferee Company of providing IP driven solutions including content, tools and platforms to customers in the education sector.

- B. As on January 28, 2022, the Transferee Company had an existing paid up equity share capital of INR 1,15,56,40,720 (Rupees One hundred and Fifteen Crore Fifty Six Lakh Forty Thousand Seven Hundred and Twenty only). However, ongoing and accumulated losses have substantially wiped off the value represented by the paid up equity share capital. Accordingly, the restructuring of the equity share capital and securities premium of the Transferee Company by way of reduction of paid up equity share capital and securities premium will rationalise its capital structure.
- C. The Board of Directors of the Transferor Company and the Transferee Company believe that the Scheme is in the best interests of the respective entities and their respective stakeholders including its shareholders, customers, employees, creditors and general public.

#### VII. <u>Consideration</u>

A. Upon the coming into effect of the Scheme, and in consideration of the transfer and vesting of the CLG Business Undertaking from the Transferor Company into the Transferee Company pursuant to Part IV of this Scheme, the Transferee Company shall, without any further act or deed and without any further payment, on the basis of the Valuation Report, issue and allot to the shareholders of the Transferor Company (whose name is recorded in the register of members of the Transferor Company as holding equity shares on the Record Date) in the following manner:

"For every 1 (one) equity share of the Transferor Company of face value of INR 2 each held in the Transferor Company, every equity shareholder of the Transferor Company, shall without any application, act or deed, be entitled to receive 1 (one) equity share of face value INR 2 each of the Transferee Company, credited as fully paid up on the same terms and conditions of issue as prevalent in the Transferor Company."

B. The equity shares of the Transferee Company issued to the shareholders of the Transferor Company under the Scheme will be listed and/ or admitted to trading on the Stock Exchanges where the shares of the Transferor Company are listed on the Effective Date.

#### VIII. Valuation Report on Share Entitlement Ratio and Fairness Opinion

- A. The Transferor Company and Transferee Company have obtained a Valuation Report containing the share entitlement ratio dated January 28, 2022, from Ms. Drushti R. Desai, Bansi S. Mehta & Co. ("Valuation Report") and a fairness opinion dated January 28, 2022 from Corporate Professionals Capital Private Limited, an independent SEBI registered merchant banker ("Fairness Opinion") providing its opinion on the fairness of the share entitlement ratio as recommended in the Valuation Report, pursuant to the SEBI Master Circular.
- B. The following share entitlement ratio has been approved vide the aforesaid report:

"For every 1 (one) equity share of the Transferor Company of face value of INR 2 each held in the Transferor Company, every equity shareholder of the Transferor Company, shall without any application, act or deed, be entitled to receive 1 (one) equity share of face value INR 2 each of the Transferee Company, credited as fully paid up on the same terms and conditions of issue as prevalent in the Transferor Company."

C. A copy of the Valuation Report and Fairness Opinion are appended herewith as Annexure 6 and Annexure 7 respectively. The copy of Valuation Report and Fairness Opinion are also available at the registered office of the Transferor Company and Transferee Company for inspection.

#### IX. Interest of Directors / Key Managerial Personnel (KMPs), their relatives and Debenture Trustee

A. None of the Directors / KMPs of the Transferor Company and their respective relatives (as defined under the Act and rules framed thereunder) has any interest in the Scheme except to the extent of their shareholding in the Transferor Company, if any, and/or to the extent the said directors are common directors of the Transferor Company and the Transferee Company (as applicable). Save as aforesaid, none of the said Directors or the



KMPs or their respective relatives has any material interest in the Scheme. The Transferor Company has not issued any debentures and hence, does not have Debenture Trustee.

B. None of the Directors / KMPs, as applicable, of the Transferee Company and their respective relatives (as defined under the Act and rules framed thereunder), has any interest in the Scheme except to the extent of their shareholding in the Transferor Company, if any, and/or to the extent the said directors are common directors of the Transferee Company and the Transferor Company (as applicable). Save as aforesaid, none of the said Directors or the KMPs, as applicable, or their respective relatives has any material interest in the Scheme. The Transferee Company has not issued any debentures and hence, does not have Debenture Trustee.

#### X. Capital / Debt Restructuring

- A. There is no debt restructuring envisaged in the Scheme. Other than as mentioned in Part III and Part V of the Scheme, the Scheme does not involve any capital restructuring.
- B. The pre-scheme and expected post-scheme shareholding pattern of the Transferor Company and the Transferee Company are provided hereunder:

Sr. No.	Category of Shareholder	Number of Fully paid up equity shares held	Percentage of shares held as percentage of total capital (%)
(A)	Shareholding of Promoter and Promoter Group		
1	Indian		
(a)	Individuals/ Hindu Undivided Family	14,36,753	1.07
(b)	Body Corporate/Trust	4,54,39,873	33.80
	Sub—Total (A)(1)	4,68,76,626	34.87
2	Foreign	17,151	0.01
	Sub-Total (A)(2)	17,151	0.01
	Total Shareholding of Promoter and Promoter Group	4,68,93,777	34.88
	(A) = (A)(1)+(A)(2)		
(B)	Public Shareholding		
1	Institutions		
	Foreign Portfolio Investor	2,86,63,217	21.32
	Mutual Funds	1,07,60,321	8.00
	Alternate Investment Funds	48,59,817	3.61
	Financial Institutions/ Banks	6,094	0.00
	Insurance Companies	3,51,370	0.26
	Sub Total (B)(1)	4,46,40,819	33.20

(a) Pre-scheme shareholding pattern of Transferor Company as on September 23, 2022:



Sr. No.	Category of Shareholder	Number of Fully paid up equity shares held	Percentage of shares held as percentage of total capital (%)
2	Central Government/ State Government(s)/ President of India		
	Central Government/ State Government(s)/ President of India	15,000	0.01
	Sub Total (B)(2)	15,000	0.01
3	Non–Institutions		
	Individual share capital upto Rs. 2 Lacs	2,26,34,837	16.84
	Individual share capital in excess of Rs. 2 Lacs	99,34,840	7.39
	NBFCs registered with RBI	1,779	0.00
	Any Other (specify)		
	Body Corporate	70,02,190	5.21
	Non Resident Indians	12,74,569	0.95
	Non Resident Non Repartriates	5,81,219	0.43
	Foreign Nationals	68,788	0.05
	Trusts	41,591	0.03
	Clearing Members	1,42,807	0.11
	HUF	7,74,777	0.58
	IEPF	4,39,533	0.33
	Sub Total (B)(3)	4,28,96,930	31.91
	Total Shareholding of Public shareholders	8,75,52,749	65.12
	(B) = (B)(1)+(B)(2)+(B)(3)		
(C)	Non Promoter-Non Public		
	Custodian/DR Holder	0	0
	Employee Benefit Trust	0	0
	Total Shareholding of Non Promoter- Non Public	0	0
	TOTAL (A+B+C)	13,44,46,526	100.00

The Transferor Company has outstanding stock options, the exercise of which will result in an increase in the pre-scheme issued, subscribed and paid-up share capital of the Transferor Company.



(b) Expected post-scheme shareholding pattern of Transferor Company:

The shareholding pattern of the Transferor Company would not change as a consequence of the implementation of the Scheme and would remain identical as the pre-scheme shareholding pattern. Therefore, expected post-scheme shareholding pattern of Transferor Company is not provided separately.

(c) Pre-scheme shareholding pattern of Transferee Company as on September 23, 2022:

Sr. No	Category of Shareholder	Number of fully paid up equity shares held
1	Promoter*	11,55,64,072
	Total	11,55,64,072

\* NIIT Limited is the promoter; includes 6 equity shares held through 6 nominee shareholders holding 1 equity share each on behalf of NIIT Limited

(d) Expected post-scheme shareholding pattern of Transferee Company:

Sr. No.	Category of Shareholder	Number of Fully paid up equity shares held	Percentage of shares held as percentage of total capital (%)
(A)	Shareholding of Promoter and Promoter Group		
1	Indian		
(a)	Individuals/ Hindu Undivided Family	14,36,753	1.07
(b)	Body Corporate/Trust	4,54,39,873	33.80
	Sub-Total (A)(1)	4,68,76,626	34.87
2	Foreign	17,151	0.01
	Sub-Total (A)(2)	17,151	0.01
	Total Shareholding of Promoter and Promoter Group	4,68,93,777	34.88
	(A) = (A)(1)+(A)(2)		
(B)	Public Shareholding		
1	Institutions		
	Foreign Portfolio Investor	2,86,63,217	21.32
	Mutual Funds	1,07,60,321	8.00
	Alternate Investment Funds	48,59,817	3.61
	Financial Institutions/ Banks	6,094	0.00
	Insurance Companies	3,51,370	0.26
	Sub Total (B)(1)	4,46,40,819	33.20



Sr. No.	Category of Shareholder	Number of Fully paid up equity shares held	Percentage of shares held as percentage of total capital (%)
2	Central Government/ State Government(s)/ President of India		
	Central Government/ State Government(s)/ President of India	15,000	0.01
	Sub Total (B)(2)	15,000	0.01
3	Non–Institutions		
	Individual share capital upto Rs. 2 Lacs	2,26,34,837	16.84
	Individual share capital in excess of Rs. 2 Lacs	99,34,840	7.39
	NBFCs registered with RBI	1,779	0.00
	Any Other (specify)		
	Body Corporate	70,02,190	5.21
	Non Resident Indians	12,74,569	0.95
	Non Resident Non Repartriates	5,81,219	0.43
	Foreign Nationals	68,788	0.05
	Trusts	41,591	0.03
	Clearing Members	1,42,807	0.11
	HUF	7,74,777	0.58
	IEPF	4,39,533	0.33
	Sub Total (B)(3)	4,28,96,930	31.91
	Total Shareholding of Public shareholders	8,75,52,749	65.12
	(B) = (B)(1)+(B)(2)+(B)(3)		
(C)	Non Promoter-Non Public		
	Custodian/DR Holder	0	C
	Employee Benefit Trust	0	C
	Total Shareholding of Non Promoter- Non Public	0	C
	TOTAL (A+B+C)	13,44,46,526	100.00



Note :

The shareholding pattern of the Transferee Company is expected to be identical as the pre-scheme shareholding pattern of the Transferor Company, as mentioned in Para X (B) (a).

Upon coming into effect of the Scheme, the Transferee Company shall issue and allot 1 (one) equity share of the Transferee Company of face value of INR 2 each, to every equity shareholder of the Transferor Company for every 1 (one) equity share held in the Transferor Company as on the Record date.

#### XI. <u>Auditors' Certificate on conformity of accounting treatment in the Scheme with Accounting</u> <u>Standards</u>

The Statutory Auditors of the Transferor Company and of the Transferee Company have confirmed that the accounting treatment specified in the Scheme is in conformity with the accounting standards prescribed under Section 133 of the Act.

#### XII. Effect of Scheme on stakeholders

A. Equity shareholders, key managerial personnel, promoter and non-promoter shareholders:

The effect of the Scheme on the equity shareholders, key managerial personnel, promoter and non-promoter shareholders of the Transferor Company and the Transferee Company is given in the reports adopted by the Board of Directors of the Transferor Company and the Transferee Company at their respective meetings held on January 28, 2022 pursuant to the provisions of Section 232(2)(c) of the Act which are attached as **Annexure 8** and **Annexure 9** to this Statement.

B. Directors:

The Scheme will have no effect on the office of the existing Directors of the Transferor Company and the Transferee Company. Further, no change in the Board of Directors of the Transferor Company and the Transferee Company is envisaged on account of the Scheme. It is clarified that, the composition of the Board of Directors of the Transferor Company and of the Transferee Company may change by appointments, retirements or resignations in accordance with the provisions of the Act, SEBI (Listing Obligations and Disclosure Requirements) Regulations, 2015 ("SEBI LODR") and Memorandum and Articles of Association of the Transferor Company and of the Transferee Company.

- C. Employees:
  - (a) In terms of the Scheme, employees of the Transferor Company not forming part of the CLG Business Undertaking will continue to be employees of the Transferor Company, on the same terms and conditions on which they were engaged in the Transferor Company.
  - (b) In terms of the Scheme, all employees forming part of the CLG Business Undertaking shall be transferred to the Transferee Company on the same terms and conditions on which they are engaged by the Transferor Company.
  - (c) Thus, the Scheme will have no adverse effect on the employees of the Transferor Company.
  - (d) Upon the Scheme coming into effect, the employees of the Transferee Company shall continue on the same terms and conditions and the Scheme will have no adverse effect on them.
- D. Creditors (other than Debenture holders and Bond holders):
  - (a) The transfer of the CLG Business Undertaking to the Transferee Company, will not adversely impact the rights and interest of the creditors of the Transferor Company. The creditors of the Transferor Company not forming part of the CLG Business Undertaking shall continue to be creditors of the Transferor Company and shall be paid in the ordinary course of business by the Transferor Company.
  - (b) The creditors of the Transferor Company forming part of the CLG Business Undertaking will become creditors of the Transferee Company and shall be paid in the ordinary course of business by the Transferee Company.
  - (c) There will be no adverse impact on the rights and interest of the creditor(s) of the Transferor Company and Transferee Company.



E. Debenture holders, Bond holders and Debenture Trustees:

The Transferor Company and the Transferee Company have not issued any debentures or bonds and do not have Debenture Trustee.

F. Depositors and Deposit Trustees:

The Transferor Company and the Transferee Company have not accepted any deposits within the meaning of the Act and Rules framed thereunder. Hence, no Deposit Trustees have been appointed.

Thus, the Scheme will have no adverse effect on the aforesaid stakeholders.

#### XIII. Amounts due to unsecured creditors

- A. The amount due to unsecured creditors of the Transferor Company, as on April 30, 2022 is INR 22,32,57,603/-.
- B. The amount due to unsecured creditors of the Transferee Company, as on April 30, 2022 is INR 1,59,24,077/-.

#### XIV. Approvals and intimations in relation to the Scheme

- A. The proposed Scheme was placed before the meeting of Independent Directors and Audit Committee of the Transferor Company at their meetings held on January 28, 2022. The Independent Directors and Audit Committee of the Transferor Company recommended and approved the Scheme after considering various documents, certificates, undertakings, reports including the Valuation Report containing the share entitlement ratio and Fairness Opinion.
- B. (i) The Board of Directors of the Transferor Company at its meeting held on January 28, 2022 had unanimously approved the Scheme based on the recommendation of the meeting of Independent Directors, Audit Committee and considering various documents, certificates, undertakings, reports including Valuation Report and Fairness Opinion.
  - (ii) The Board of Directors of the Transferee Company at its meeting held on January 28, 2022 had unanimously approved the Scheme considering various documents, certificates, undertakings, reports including Valuation Report and Fairness Opinion.
- C. In terms of Regulation 37 of the SEBI LODR read with SEBI Circular No. SEBI/HO/CFD/DIL1/CIR/P/ 2021/000000665 dated November 23, 2021, as amended from time to time ("SEBI Master Circular"), the Transferor Company had applied to BSE and NSE on February 4, 2022 for seeking their No objection to the proposed Scheme. Further, BSE, the Designated Stock Exchange forwarded the said application along with Draft Scheme to SEBI for its approval and/or comments. BSE and NSE, by their respective letters, dated May 30, 2022 and May 31, 2022 have issued their observations on the Scheme to the Transferor Company. Copies of the said observation letters issued by BSE and NSE to the Transferor Company are attached herewith as Annexure 10 and Annexure 11 respectively. The Transferor Company and Transferee Company shall comply with all requirements as mentioned in observation letters issued by BSE and NSE. Further, in terms of the said SEBI Master Circular, the Transferor Company had not received any complaint relating to the Scheme and "NIL" complaint reports were filed by the Transferor Company with BSE and NSE, copies of which are attached herewith as Annexure 12. The Scheme along with related documents were uploaded on the websites of the Transferor Company.
- D. As per comments as contained in the above observation letters, following information / documents are given in this statement:
  - (i) Reasons for losses incurred in the Transferee Company:

The Transferee Company was incorporated in July 2001 with an objective to provide education and training solutions for students in low-income group through internet based learning stations. The Transferee company continued to incur losses as the experimental model did not achieve desired scale, although it generated path-breaking research and intellectual property (IP) that helped the company advance its learning methodologies.

From FY15, the Transferee Company took on the business of providing managed computer education services including provision of content development services to government schools across multiple states in India. This business incurred losses due to low margin, unexpected delay/part-realization of payments, overrun of projects from government schools. The losses also include impact of non-cash amortization of fixed assets and goodwill as well as the interest cost.



The Transferee Company completed execution of aforesaid government projects and focused on the business of providing technology-based education and education resource planning services in nongovernment schools and therefore the Transferee Company achieved positive Earnings before Interest, Tax and Depreciation (EBITDA) during FY15 - FY18. From FY19, the sales were impacted due to various restrictions driven by regulatory changes as well as disruption in physical functioning of schools due to the pandemic, leading to reduced operations and orders from customers.

 Details of ongoing adjudication & recovery proceedings, prosecution initiated, and all other enforcement action taken against the Transferor Company, its promoters and directors:

Details of litigations/proceedings which have been filed against the Transferor Company, its promoters and directors in relation to the business of the Transferor Company in the usual course of business/ operations of the Transferor Company are set out in **Annexure 13**.

- E. All the information submitted by the Transferor Company to NSE and BSE (Stock Exchanges) in relation to seeking their observation letters on the Scheme are available on the website of the Transferor Company and can be accessed through <u>https://www.niit.com/india/training/investors/Pages/Scheme-of-Arrangement-2022.aspx</u>.
- F. In addition to the approval of the Tribunal, the Transferor Company and / or the Transferee Company will obtain such necessary approvals/sanctions/no objection(s) from the regulatory or other governmental authorities in respect of the Scheme in accordance with Iaw, as may be required.
- G. A copy of the Scheme has been filed by the Transferor Company and the Transferee Company respectively with the Registrar of Companies, National Capital Territory of Delhi and Haryana.
- H. The Scheme was filed by the Companies with the Chandigarh Bench of the NCLT on June 25, 2022, and the NCLT has passed directions to convene Meetings vide its Order dated August 29, 2022 read with Order dated September 8, 2022.
- I. The Scheme is subject to approval by the requisite majority of the Shareholders, Secured and Unsecured Creditors of the Transferor Company and Unsecured Creditors of Transferee Company in terms of the applicable provisions of the Act and the applicable Rules. Further, in terms of the said provisions and the Orders, NCLT has granted dispensation from holding meeting of equity shareholders of the Transferee Company. Further, the Transferee Company has no Secured Creditors, the question of dispensation does not arise.
- J. Information pertaining to the Transferee Company involved in the Scheme in the format prescribed for abridged prospectus as specified in Part E of Schedule VI of the Securities and Exchange Board of India (Issue of Capital and Disclosure Requirements) Regulations, 2018 is attached hereto as Annexure 14. A Certificate issued by Corporate Professionals Capital Private Limited, an Independent SEBI Registered Merchant Banker, certifying the accuracy and adequacy of information in Abridged Prospectus is attached herewith as Annexure 15.

#### XV. Pending investigation proceedings

No investigation proceeding has been instituted and/or is pending against the Transferor Company and the Transferee Company under the Act. Details of other litigations/proceedings which have been filed against the Transferor Company, its promoters and directors in relation to the business of the Transferor Company in the usual course of business/ operations of the Transferor Company are set out in **Annexure 13**.

In addition, as on the date of this notice, no winding up proceeding is pending against the Transferor Company and the Transferee Company.

#### XVI. <u>Miscellaneous:</u>

#### A. Arrangements between the Transferor Company and the Transferee Company, etc.

- (a) Relevant clauses pertaining to related party transactions between the Transferor Company and Transferee Company as set out in the Scheme are reproduced below for ease of reference:-
  - (i) Currently, the CLG Business Undertaking is being carried on as a part of the business of the Transferor Company and will continue to be carried on by the Transferor Company till the Effective Date. The CLG Business Undertaking and Residual Business of the Transferor Company would have certain inter-dependencies and, therefore, to ensure continuity of the operations, the Transferor Company and Transferee Company propose to undertake various business relationships with each



other to provide transition and continual support to give full effect to the Scheme, on an arms' length basis, for which appropriate contracts will be entered into between the Transferor Company and the Transferee Company prior to the Effective Date. In relation to the aforementioned, some of the key business relationships proposed between the Transferor Company and the Transferee Company, which may continue beyond Effective Date, pertain to (a) functional support services (including costs allocated inter alia) such as logistics, procurement, finance, human resource, legal, IT services (including SAP and other software licensed from third parties), marketing, etc.; (b) corporate and management services; (c) licensing of certain intellectual properties; and (d) infrastructure leasing and/or licensing.

- (ii) The agreements executed prior to the Effective Date between the Transferor Company and the Transferee Company, shall be subject to the necessary approvals of the Transferor Company and the Transferee Company (as applicable) in accordance with the Act, SEBI LODR and all other applicable provisions of Applicable Law, and such agreements shall be binding on the parties thereto.
- (iii) It is clarified that all guarantees provided by the Transferor Company (including for and on behalf of the Subsidiaries and the Step-Down Subsidiaries) in respect of the CLG Business Undertaking and the Transferor Company shall be valid and subsisting till adequate arrangements/ guarantees have been provided in respect of the same by the Transferee Company.
- (b) In relation to the aforesaid clauses, the Transferor Company have prior to the date of this notice have entered into following agreements: -

The agreements stated below have been entered into between the Transferor Company and Transferee Company ("collectively "Companies") on March 31, 2022 in order to facilitate the transactions between the two Companies pursuant to the Scheme. Although the respective Companies have entered into long term contracts however, the specific approvals in accordance with applicable laws inter-alia including SEBI LODR will be sought from time to time, as applicable.

#### (a) Lease Rental

- (i) The agreement to lease for office space inter-alia primarily situated at A-24, Info Technology Park, Sector 34, Gurugram, Haryana 122001 by Transferor Company to Transferee Company (and its permitted users) for the purposes of carrying out the Permitted Business therefrom, and other terms and conditions are as per the agreement.
- (ii) Tenure: The tenure of agreement to lease is initially for a period of 6 (six) months from the Effective Date of the Scheme. The Parties may mutually renew/extend the lease of the premises for an additional period subject to applicable approvals.
- (iii) Consideration : Upto Rs. 66,000,000/- per annum (excluding taxes and cost of maintenance of building, utilities, licenses and improvements to be borne by the Transferee Company).
- (iv) Justification and Rationale : The Transferor Company is currently owning the buildings and immovable properties and will continue to own the same. After the Scheme, the transferee Company will also use the same for carrying on its business activities. The proposed arrangement is pursuant to the Scheme and for realisation of economic benefits. This will enable continuity of services and utilization of resources also. This transaction between the Companies is at arms' length on the basis of Third-party Benchmark. The same shall be deemed to be in the ordinary course of business after the Effective date of the Scheme.

#### (b) Brand License Agreement

(i) The Brand license agreement is for use of Brands (NIIT & Stackroute) by Transferee Company (and its permitted users) which are owned by the Transferor Company, perpetually as a non-exclusive and non-transferable right to use within the User Territory, for the Permitted Usage and other terms and conditions as per the agreement and as specified in clause number 4.2.1 (vi) of the Scheme.



- (ii) Tenure and consideration : As specified in clause 4.2.1 (vi) of the Scheme, no royalty will be charged by Transferor Company from Transferee Company. However, in terms of the aforesaid agreement, there shall be a recovery of service fee for upto Rs. 1,000,000/- (proportionate actual cost plus basis) by Transferor Company from the Transferee Company for a period of 6 months from the Effective Date of the Scheme for which current approval is being sought. The Parties may mutually agree for an additional period subject to applicable approvals.
- (iii) Justification and Rationale :
  - Transferor Company will continue to be the legal owner of its Brand (i.e. 'NIIT' & 'Stackroute'). Further, post effectiveness of the Scheme, Transferee Company will continue to use these brands. Transferor Company (prior to the scheme, comprising of CLG business undertaking and residual business) have spent in developing the brand in the past therefore, no Royalty is proposed to be charged on account of Brand uses. Both Transferor and Transferee Companies will continue to spend for brand promotion activities in future without any cross charge. However, since the Transferor Company will continue to legally own the brands, a charge on account of legal brand management fee for recovery of proportionate actual cost with markup will be charged for the Transferee Company. Transferor and Transferee Companies may continue to charge for Brand Royalty from their respective subsidiaries.
  - The proposed arrangement is pursuant to the Scheme and for better leverage by both entities post scheme. Pursuant to the Scheme, post transfer of CLG business undertaking, the economic rights of using the brand also goes to the transferee Company along with the business contracts, client lists, related employees, capabilities, etc. The Transferee Company will continue with marketing spend for its business, which will encompass the 'NIIT' brand and any other derivative, which the transferee Company will create. Considering the above, both Companies would not be required to make any payment to each other on account of economically exploiting the brand, from an arm's length perspective.

#### (c) Intellectual Property License Agreement

- (i) As mentioned in clause 4.2.1 (v), 4.2.1 (vi) and 4.2.1 (vii) of the Scheme, the Companies have entered into Intellectual Property license agreement for grant of perpetual license by Transferor Company to Transferee Company and by Transferee Company to Transferor Company and their Permitted Users for an irrevocable royalty-free, non-exclusive, non-assignable, non-sub-licensable license to use, exploit, develop, modify and prepare derivative works of the Licensed Intellectual Property ("IP") and other terms and conditions are as per the agreement.
- (ii) Tenure and Consideration : The IP License Agreement is a long-term agreement between the Companies for use of IP perpetually subject to conditions as mentioned in the said agreement and clause 4.2.1 (v), 4.2.1 (vi) and 4.2.1 (vii) of the Scheme. In terms of this Agreement, no royalty will be charged by Transferor Company or Transferee Company in relation to usage of IP Transferee Company/ Transferor Company. However, following fees will be charged for a period of 6 months from the Effective Date of the Scheme for which current approval is being sought :
  - a service fee of upto Rs. 5,00,000/- will be charged by each of the respective Companies (proportionate actual cost plus markup) in relation to items specified in point number iii (a) and iii(b) below
  - receipt by Transferor Company upto Rs. 30,000,000/- and payment by Transferor Company upto Rs. 30,000,000/- in relation to item specified in point number iii(c) below

The Parties may mutually agree for an additional period subject to applicable approvals.

(iii) Considering the fact that prior to the Scheme, both transferor and transferee Companies have jointly developed certain IPR's therefore neither Transferor nor Transferee Company would be required to make any payment to each other on account of economically exploiting the IPR, from an arm's length perspective for the following:



- (a) All the Intellectual Property currently being used, primarily or solely, by the CLG Business Undertaking as set out in Schedule III of the Scheme, shall stand transferred to and be vested in the Transferee Company. As part of the Scheme, the Transferor Company shall have the royalty free economic right to use, as a licensee, the Intellectual Property set out in Schedule III of the Scheme, in perpetuity from the Appointed Date. Since Transferee Company will continue to legally own these IPR – a charge on account of legal ownership will be done by the Transferee Company from Transferor Company.
- (b) All the intellectual property other than those pertaining to CLG Business undertaking as set out in para above, shall continue to be owned by the Transferor Company. As part of the Scheme, the Transferee Company shall have the royalty free economic right to use, as a licensee, the intellectual property, in perpetuity from the Appointed Date. Since Transferor Company will continue to legally own these IPR – a charge on account of legal ownership will be done by the Transferor Company from Transferee Company.
- (c) The Transferor Company and the Transferee Company shall be free to undertake further developments and enhancements to the intellectual property owned by them or licensed to them by the Transferor Company or Transferee Company (as the case may be) ("Derivative Intellectual Property"). In the event the Transferor Company or Transferee Company (as the case may be) is desirous of obtaining a license to use any Derivative Intellectual Property which it was not involved in developing (fully or partially), the same shall be subject to the charges for such Derivative Intellectual Property.
- (iv) Justification and Rationale :

The proposed arrangement is pursuant to the Scheme and for better leverage by both entities post scheme. This will enable better economies of scale and utilisation of resources.

#### (d) Master Service Agreement :

- (i) Pursuant to the proposed scheme of arrangement, a Master Service Agreement is entered between the Companies for providing/ sharing certain common services/resources, by Transferor Company to Transferee Company and by Transferee Company to Transferor Company (and their Permitted Users) to ensure continuity of the operations, to undertake various business relationships with each other such as functional support services (including costs allocated inter alia) such as logistics, procurement, finance, human resource, legal, IT services (including SAP and other software licensed from third parties), marketing, etc. and corporate and management services.
- (ii) Tenure: Initially for a period of 6 (six) months from the Effective Date of the Scheme.
- (iii) Consideration : Receipt by Transferor Company upto Rs. 121,500,000/- and payment by Transferor Company upto Rs.65,000,000/-. Depending upon the transaction, the recovery shall be based on (a) cost to cost basis or; (b) Third Party Benchmark / Cost Plus Markup or (c) Recovery based on Fair Value as on grant date (in case of ESOP) or (d) as per the prevailing transfer pricing practice being followed and validated by external consultant.
- (iv) Justification and Rationale : Currently, the CLG Business Undertaking is being carried on as a part of the business of the Transferor Company and will continue to be carried on by the Transferor Company till the Effective Date. The CLG Business Undertaking and Residual Business of the Transferor Company would have certain inter-dependencies and, therefore, to ensure continuity of the operations, the Transferor Company and Transferee Company propose to undertake various business relationships with each other to provide transition and continual support to give full effect to the Scheme, on an arms' length basis, for which appropriate contracts will be entered into between the Transferor Company and the Transferee Company prior to the Effective Date. This will enable both Companies to take benefit of economies of scale and cost efficiency.



### B. Treatment of Employee Stock Options and adoption of Employee Stock Options Scheme

Treatment of options granted by the Transferor Company to the employees which are being transferred to Transferee Company as a part of CLG Business Undertaking and compliances required to be undertaken by the Transferee Company in relation to employee stock options as set forth in the Scheme is reproduced below for ease of reference:

"Upon the coming into effect of the Scheme, the treatment of the options granted by the Transferor Company prior to the Effective Date, shall be as under:

- (a) The Transferee Company shall adopt the Existing ESOP Scheme of the Transferor Company, as amended in accordance with the variations mentioned in sub-clauses (e) and (f) below (the Existing ESOP Scheme as amended in terms of sub-clauses (e) and (f) as may be adopted by the Transferee Company is hereinafter referred to as the "New ESOP Scheme").
- (b) The stock options granted by the Transferor Company prior to the Effective Date to its employees or that of its subsidiaries (irrespective of whether they are employees of the Transferor Company or its subsidiaries or shall become employees of the Transferee Company or its subsidiaries pursuant to this Scheme) would continue to be held by such option grantees.
- (c) With respect to the stock options granted already by the Transferor Company prior to the Effective Date to its employees or that of its subsidiaries (irrespective of whether they are employees of the Transferor Company or its subsidiaries or become employees of the Transferee Company or its subsidiaries pursuant to this Scheme) under the Existing ESOP Scheme, and upon the Scheme becoming effective, all such option holders (whether the options granted to such option holders are vested or not) shall also be issued the stock options by the Transferee Company under the New ESOP Scheme, in accordance with the share entitlement ratio as mentioned under Clause 7.1 of the Scheme.
- (d) The Transferor Company shall be solely responsible for issuance of its shares upon exercise of the stock options granted by it prior to the Effective Date under the Existing ESOP Scheme to the option holders (irrespective of whether they are employees of the Transferor Company or its subsidiaries or become employees of the Transferee Company or its subsidiaries pursuant to this Scheme). Similarly, the Transferee Company shall also be solely responsible for issuance of its shares upon exercise of the stock options granted by it to the option holders, holding stock options prior to the Effective Date in the Transferor Company, (irrespective of whether they are employees of the Transferor Company or its subsidiaries or become employees of the Transferee Company or its subsidiaries pursuant to this Scheme) after the Effective Date, under the New ESOP Scheme.
- (e) The Transferor Company shall take steps to amend the Existing ESOP Scheme in a manner as may be considered appropriate, to enable the continuance of the existing options in the hands of the employees who become employees of the Transferee Company or its subsidiaries. Further, the existing exercise price of the stock options for the option holders in the Transferor Company shall be determined by the Compensation Committee and/or Board of the Transferor Company, consequent to which the exercise price of the stock options of the Transferor Company shall stand adjusted and the balance of the exercise price shall become the exercise price of the stock options to be issued by the Transferee Company for all the existing option holders in both the Transferor Company and the Transferee Company. Such adjustment to the exercise price of stock options shall be the responsibility of the Transferor Company and shall not be less favourable than existing terms of the stock options granted under Existing ESOP Scheme.
- (f) While granting stock options to the existing option holders in the Transferor Company and the Transferee Company, it shall be the responsibility of the Transferee Company to take into account the period during which the employees held stock options granted by the Transferor Company prior to the issuance of the stock options by the Transferee Company, for determining the vesting dates and exercise dates for stock options granted by the Transferee Company.
- (g) Approval granted to the Scheme by the shareholders of the Transferor Company shall also deemed to be approval granted for (i) any amendments made to the Existing ESOP Scheme required to give effect to the provisions of the Scheme; and (ii) the New ESOP Scheme as adopted by the Transferee Company."



### C. <u>Corporate Approvals:</u>

The clause pertaining to the corporate approval as set out in the Scheme is reproduced below for ease of reference:

"Without prejudice to the generality of the above and upon the Scheme becoming effective, the benefits of any and all corporate approvals, statutory approvals as may have already been taken by the Transferor Company:

- (i) in relation to the CLG Business Undertaking, whether being in the nature of compliances or otherwise and any other approvals as obtained under the Act or SEBI LODR Regulations including but not limited to approvals under Sections 180, 185, 186, 188, 196 and 197 of the Act, shall stand transferred to the Transferee Company and the said corporate approvals and compliances shall be deemed to have been taken / complied with by the Transferee Company, by virtue of approval of this Scheme.
- (ii) in relation to appointment and payment of remuneration to the directors, key managerial personnel or for the purpose of such related party transactions; which are being transferred to the Transferee Company as a part of CLG Business Undertaking, shall stand transferred to the Transferee Company and the said corporate approvals and compliances shall be deemed to have been taken / complied with by the Transferee Company, by virtue of approval of this Scheme.

Upon the Scheme becoming effective, all the fresh appointments of directors, key managerial personnel (those not covered under this Scheme) and new transaction(s) contemplated to be entered into by the Transferee Company with its related parties shall be done in accordance with the applicable provisions of the Act and other Applicable Laws.

D. On September 30, 2022, the Transferor Company had signed definitive agreement to make an investment of USD 2 million in KNOLSKAPE Solutions, PTE LTD, Singapore ("Investment"). This Investment shall form part of CLG Business Undertaking and shall be demerged along with the CLG Business Undertaking to the Transferee Company upon the said scheme being approved and becoming effective.

#### Inspection of Documents

- A. In addition to the documents annexed hereto, the electronic copy of following documents will be available for inspection on the respective websites of Transferor and Transferee Company under the link given in the Notice of the Meetings:
  - (a) Copy of the Orders of the Hon'ble National Company Law Tribunal, Chandigarh Bench;
  - (b) Memorandum and Articles of Association of the Transferor Company and the Transferee Company;
  - (c) Audited Standalone and Consolidated Financial Statements of the Transferor Company for the financial year ended March 31, 2022;
  - (d) Audited Standalone Financial Statements of the Transferee Company for the financial year ended March 31, 2022;
  - (e) Copy of the Scheme;
  - (f) Copy of the extract of the board resolution dated January 28, 2022, of the Transferor Company and the Transferee Company approving the Scheme;
  - (g) Certificates of the Statutory Auditors of the Transferor Company and of the Transferee Company confirming that the accounting treatment prescribed under the Scheme is in compliance with Section 133 of the Act and applicable accounting standards;
  - (h) Copy of the Valuation Report dated January 28, 2022, issued by Ms. Drushti R. Desai, Bansi S. Mehta & Co. read with report dated September 21, 2022;
  - Copy of the Fairness Opinion dated January 28, 2022, issued by Corporate Professionals Capital Private Limited, SEBI Registered Merchant Banker;
  - Copy of the Report adopted by the Board of Directors of the Transferor Company at its meeting held on January 28, 2022, pursuant to Section 232 (2) (c) of the Act;



- (k) Copy of the Report adopted by the Board of Directors of the Transferee Company at its meeting held on January 28, 2022, pursuant to Section 232 (2) (c) of the Act;
- Copy of the Observation Letters issued by BSE and NSE dated May 30, 2022 and May 31, 2022 respectively;
- (m) Copy of the Complaint Reports as submitted by the Transferor Company with the NSE and BSE;
- (n) Report of the Audit Committee of the Transferor Company recommending the Scheme;
- (0) Abridged Prospectus of the Transferee Company in compliance with SEBI Master Circular; and
- (p) Certificate on the accuracy and adequacy of information in Abridged Prospectus.
- B. Contracts or agreements material to the Scheme will be available at the registered office of the Transferee Company from the date of circulation of this Notice up to the date of Meeting.

Considering the rationale and benefits, in the opinion of the Board of the Companies, the Scheme will be of advantage to, beneficial and in the interest of the Transferor Company and Transferee Company, its shareholders, creditors and other stakeholders and the terms thereof are fair and reasonable. The Board of Directors of the Transferee Company recommend the Scheme for approval of the Unsecured Creditors of Transferee Company.

The Directors and KMPs, as applicable, of the Transferee Company, and their relatives do not have any concern or interest, financially or otherwise, in the Scheme except as shareholders in general.

### For NIIT Learning Systems Limited

Place : Gurugram Date : October 8, 2022 -/Siddharth Nath Company Secretary Membership No. ACS 53842

Registered Office: Plot No. 85, Sector 32, Institutional Area, Gurugram-122001 (Haryana) CIN: U72200HR2001PLC099478 Website: www.niitnguru.com E-mail: info@niit.com Tel: +91 124 429 3000 Fax: +91 124 429 3333 NIIT Learning Systems Limited Annexure-1



### COMPOSITE SCHEME OF ARRANGEMENT

UNDER SECTIONS 230 TO 232 OF THE COMPANIES ACT, 2013

#### BETWEEN

### NIIT LIMITED: TRANSFEROR COMPANY

#### AND

### NIIT LEARNING SYSTEMS LIMITED: TRANSFEREE COMPANY

AND

THEIR RESPECTIVE SHAREHOLDERS

AND

THEIR RESPECTIVE CREDITORS







### PART I INTRODUCTION, DEFINITIONS AND INTERPRETATION

#### 1. INTRODUCTION, DEFINITIONS AND INTERPRETATION

1.1 Introduction

#### 1.1.1 NIIT LIMITED

- (i) NIIT Limited (hereinafter referred to as "NIIT" or "Transferor Company") is a public company incorporated under the Companies Act, 1956 on December 2, 1981. The registered office of the Transferor Company is situated at Plot No.85, Sector-32, Institutional Area, Gurugram 122001 (Haryana).
- The shares of the Transferor Company are, at present, listed on National Stock Exchange of India Limited and BSE Limited.
- (iii) The main objects of the Transferor Company as per its memorandum of association are as follows:
  - To carry on the business of rendering management services like staff and management recruitment, skill development, training and placements, technical analysis of data, electronic data processing and to establish and render all consultancy and other professional services of professional and technical nature.
  - To run and conduct bureau for computer services and in particular to develop, design, programme, conduct feasibility studies and also to acquire and agency for computers, their repair, maintenance and installation.
  - To print, publish, distribute, import, export, sell, buy or otherwise deal in research reports, newsletters, books, pamphlets and other related publications relating to computers and electronics in general.
  - 4) To carry on the business of providing and supply of end-to-end Information Technology Solutions, including turnkey solutions, including systems integration of software, computers, peripherals, networking and communication components, cabling, power supply equipment, appropriate fixtures, metering and monitoring devices, conventional and broad-band wireless, wireline and optical communications equipment and to undertake all other related activities.
  - To carry on the business of providing solutions and services related to Webtechnologies, the Internet and e-Commerce, including but not limited to hosting and application services.
- (iv) The Transferor Company is a leading global talent development corporation that is engaged in building skilled human capital and enhancing workforce talent worldwide. The Transferor Company which helped the nascent IT industry overcome its human resource







challenges, today ranks among the world's leading training companies. With a footprint in over 30 countries, the Transferor Company offers training and development solutions to enterprises and individuals through its two businesses- Corporate Learning Group ("CLG") and Skills & Careers Group ("SNC"). A brief on the activities being carried out by the two businesses is provided hereunder:

- (a) <u>CLG</u>: This business offers Managed Training Services ("MTS") which includes outsourcing of Learning & Development ("L&D") and Talent Transformation Services to market-leading companies and institutions in North America, Europe, Asia, and Oceania. The comprehensive suite of MTS includes custom curriculum design and content development, learning administration, learning delivery, strategic sourcing, learning technology, and advisory services. L&D Transformation Services include augmented reality/ virtual reality based learning solutions, curriculum transformation, and portfolio optimization. With a team of some of the world's finest learning professionals, CLG helps customers run training like a business by improving the efficiency and effectiveness of their L&D and Talent Management functions.
- (b) <u>SNC</u>: This business offers a diverse range of training programs, certifications and solutions to career seekers and working professionals. Its offerings include software and product engineering, data sciences & analytics, cloud computing, cybersecurity, banking, insurance & finance, digital marketing, content design, UI/UX, project/product/program management, sales & service excellence, professional life skills, business process excellence, and multi-sectoral vocational & professional skills. SNC offers these programs predominantly in India and emerging economies. The programs are delivered through robust digital and hybrid learning models which connect corporate and individual learners seamlessly. With its comprehensive set of offerings, SNC helps in building multi-skilled full stack professionals at scale.

#### 1.1.2 NIIT LEARNING SYSTEMS LIMITED

- (i) NIIT Learning Systems Limited (formerly known as Mindchampion Learning Systems Limited) (hereinafter referred to as "Transferee Company") is a public company incorporated under the Companies Act, 1956 on July 16, 2001. The registered office of the Transferee Company is situated at Plot No.85, Sector-32, Institutional Area, Gurugram -122001 (Haryana).
- (ii) The shares of the Transferee Company are not listed on Stock Exchanges.
- (iii) The main objects of the Transferee Company as per its memorandum of association are as follows:
  - 1) To involve in the research and development activities for the purpose of discovering the extent to which poor children in rural and slum areas in India can (a) access and (b) learn from web-based curricula using a purpose built 'Internet kiosk'; the minimal level of intervention required to assist children to master a curriculum - and the extent to which this intervention can be software based; the extent to which the 'Internet kiosk' concept is commercially viable, thus enabling the project to become sustainable in the medium to long term.





3|Page



- To engage into the business of providing education, training and skill development in the field of education including but not limited to computer hardware, software, networking, web technology and e-commerce.
- 3) To engage into the provide consultancy services to Government, Semi Government and private agencies engaged in research and development in computer education, software development, internet and e-commerce.
- 4) To carry on the business of providing solutions and services related to Webtechnologies, the Internet and e-commerce, including but not limited to hosting and application services.
- 5) To carry on the business of providing and supply of systems integration of software, computer hardware, computer peripherals, networking and communication components, cabling, power supply equipment, appropriate fixtures, metering and monitoring devices, conventional and broad-band wireless, wireline and optical communications equipment and to undertake all other related activities.
- (iv) The Transferee Company is a wholly owned subsidiary of the Transferor Company.
- (v) The Transferee Company is engaged in providing managed training solutions which predominantly include technology-based solutions for learning and education management to improve efficiency and effectiveness to customers in the education sector in India and international markets. The Transferee Company also offers a comprehensive suite of solutions including content, learning delivery, assessments and technology for students and teachers, as well as solutions for institution administration and management.

#### 1.1.3 OVERVIEW OF THE SCHEME

This composite scheme of arrangement amongst the Transferor Company and the Transferee Company and their respective shareholders and creditors is presented under Sections 230 to 232 and other applicable provisions of the Act (as defined hereinafter) for transfer and vesting of the CLG Business Undertaking from the Transferor Company to the Transferee Company, reduction of the equity share capital and securities premium of the Transferee Company and other related matters. This Scheme provides for, simultaneously, the following:

- (a) reduction of the existing paid up share capital and the securities premium against the accumulated losses of the Transferee Company without any further act and deed, with the approval of the NCLT in terms of Section 66 of the Act as elaborated in Part III of the Scheme;
- (b) the transfer and vesting of the CLG Business Undertaking of the Transferor Company to the Transferee Company and the consequent issue of equity shares by the Transferee Company to the shareholders of the Transferor Company pursuant to Sections 230 to 232 and other relevant provisions of the Act in the manner provided for in the Scheme and in compliance with Section 2(19AA) of IT Act as elaborated in Part IV of the Scheme;
- (c) re-organization of the authorized share capital of the Transferee Company as elaborated in Part V of the Scheme; and





40



- (d) listing of the share capital of the Transferee Company, consisting of the fully paid-up equity shares of the Transferee Company issued as consideration in terms of Clause 7 of this Scheme to the shareholders of the Transferor Company, on the National Stock Exchange of India Limited and the BSE Limited (Stock Exchanges) after the Scheme becomes effective in accordance with the provisions of the SEBI Circular, as elaborated in Part VI of the Scheme; and
- (e) various other matters consequential or otherwise integrally connected therewith.

#### 1.1.4 RATIONALE OF THE SCHEME

- (a) The transfer and vesting of the CLG Business Undertaking into the Transferee Company pursuant to this Scheme shall be in the interest of all concerned stakeholders including shareholders, customers, creditors, employees and general public, in the following ways:
  - (i) The CLG Business and the Residual Business (defined hereinafter) address different market segments with unique opportunities and dynamics in terms of business strategy, customer set, geographic focus, competition, capabilities set, talent needs and distinct capital requirements. The transfer of the CLG Business Undertaking into the Transferee Company will enable each business to sharpen their focus and organize their activities and resources to improve their offerings to their respective customers. This would help to improve their competitiveness, operational efficiency, agility and strengthen their position in relevant markets resulting in more sustainable growth and competitive advantage.
  - (ii) Both businesses have attained a significant size, scale and have a large headroom for growth in their respective markets. As both these businesses are entering the next phase of growth, the transfer and vesting of the CLG Business Undertaking into the Transferee Company pursuant to this Scheme would result in focused management attention and efficient administration to maximize their respective potential.
  - (iii) Further, as the two businesses have separate growth trajectories, risk profile and capital requirement, the segregation of the CLG Business Undertaking and the Residual Business will enable independent value discovery and lead to unlocking of value for each business.
  - (iv) The Transferee Company is the existing wholly owned subsidiary of Transferor Company that provides managed training solutions which predominantly include technology-based solutions to customers. Housing the CLG Business Undertaking in the Transferee Company is expected to be synergistic and will leverage the experience and expertise available in the Transferee Company of providing IP driven solutions including content, tools and platforms to customers in the education sector.
- (b) As on January 28, 2022, the Transferee Company has an existing paid up equity share capital of INR. 115,56,40,720 (Rupees One hundred and Fifteen Crore Fifty Six Lakh Forty Thousand Seven Hundred and Twenty only). However, ongoing and accumulated losses have substantially wiped off the value represented by the paid up equity share capital. Accordingly, the restructuring of the equity share capital and securities premium of the Transferee Company by way of reduction of paid up equity share capital and securities premium will rationalise its capital structure.





SIPage



- 1.1.5 The Scheme is divided into seven parts:
  - (a) Part I sets-forth the Introduction, Definitions and Interpretation;
  - (b) Part II sets-forth the capital structure of the Transferee Company and the Transferor Company;
  - (c) Part III deals with the reduction of the share capital and securities premium to be undertaken by the Transferee Company;
  - (d) Part IV deals with the transfer and vesting of the CLG Business Undertaking into the Transferee Company, in accordance with Sections 230 to 232 of the Act;
  - (c) Part V deals with reorganization of capital of the Transferee Company pursuant to and in terms of this Scheme;
  - (f) Part VI deals with consideration, accounting and tax treatments in the Financial Statements of the Transferor Company and the Transferee Company pursuant to the transfer and vesting of the CLG Business Undertaking into the Transferee Company in terms of this Scheme; and
  - (g) Part VII deals with general/residuary terms and conditions.

#### 1.2 DEFINITIONS

- 1.2.1 "Act" means the Companies Act, 2013 and the rules made thereunder, and includes any alterations, modifications and amendments made thereto and/or any re-enactment thereof;
- 1.2.2 "Applicable Law(s)" means any statute, law, regulation, ordinance, rule, judgment, order, decree, by-law, approval from the concerned authority, Governmental Authority resolution, order, directive, guideline, policy, requirement, or other governmental restriction or any similar form of decision of, or determination by, or any interpretation or adjudication having the force of law of any of the foregoing, by any concerned authority having jurisdiction over the matter in question;
- 1.2.3 "Appointed Date" means April 1, 2022 or such other date as may be approved by NCLT;
- 1.2.4 "Board of Directors"/ "Board" in relation to the Transferor Company and/or the Transferee Company, as the case may be, shall, unless it be repugnant to the context or otherwise, include a committee of directors or any person authorized by the board of directors or such committee as may be constituted by the board of directors;
- 1.2.5 "Clause" and "sub-Clause" means the relevant clauses and sub-clauses set out in this Scheme;
- 1.2.6 "CLG Business" means the business of the Transferor Company as defined in Clause 1.1.1 (iv)(a);
- 1.2.7 "CLG Business Undertaking" means the Transferor Company's business, activities and operations pertaining to the CLG Business, and comprising of all the assets and liabilities, as described hereunder, as on the Appointed Date relating thereto:
  - all assets (movable or immovable), title, properties, interests, investments, loans, deposits, receivables, advances and rights, including rights arising under contracts, wherever located in India or outside India (including in the possession of vendors, third parties or elsewhere),







whether real, personal or mixed, tangible, intangible or contingent, exclusively used or held, by the Transferor Company in, or otherwise identified for use in, the Transferor Company's undertaking, business, activities and operations pertaining to the CLG Business including *inter alia* the Subsidiaries as set out in the Subsidiary Company Schedule and investments made by the Subsidiaries as set out in Step-Down Subsidiary Company Schedule (collectively, "Assets");

- (ii) all debts, liabilities, guarantees, assurances, commitments and obligations of any nature or description, whether fixed, contingent or absolute, secured or unsecured, asserted or unasserted, matured or unmatured, liquidated or unliquidated, accrued or not accrued, known or unknown, due or to become due, whenever or however arising, (including, without limitation, whether arising out of any statute, contract or tort based on negligence or strict liability), pertaining to the Transferor Company's undertaking, business, activities and operations pertaining to the CLG Business (collectively, "Liabilities");
- (iii) all existing and future contracts, agreements, request for proposal, bids, responses to invitation for expression of interest, leases, leave and licences, memoranda of undertakings, memoranda of agreements, arrangements, undertakings, whether written or otherwise, deeds, bonds, insurance policies, schemes, arrangements, sales orders, purchase orders or other instruments of whatsoever nature to which the Transferor Company is either a party or it may enter, exclusively relating to the Transferor Company's undertaking, business, activities and operations pertaining to the CLG Business (collectively, "Contracts");
- (iv) all registrations, trademarks, trade names, service marks, copyrights, patents, designs, domain names, applications for trademarks, trade names, service marks, copyrights, designs and domain names, including any derivatives and enhancements thereof, exclusively used by or held for use by the Transferor Company in the Transferor Company's undertaking, business, activities and operations pertaining to the CLG Business including *inter alia* the copyrights and trademarks set out in Schedule III (collectively, "Intellectual Property");
- (v) all permits, licenses, consents, approvals, authorizations, quotas, rights, entitlements, allotments, concessions, exemptions, liberties, advantages, no-objection certificates, certifications, easements, tenancies, privileges and similar rights and any waiver of the foregoing issued by any legislative, executive or judicial unit of any Governmental Authority or semi-Governmental entity or any department, commission, board, agency, bureau, official or other regulatory, administrative or judicial authority exclusively used or held for use by the Transferor Company in the Transferor Company's undertaking, business, activities and operations pertaining to the CLG Business (collectively, "Licenses");
- (vi) all such permanent employees of the Transferor Company and employees/personnel engaged on contract basis, as are primarily engaged in or in relation to the Transferor Company's undertaking, business, activities and operations pertaining to the CLG Business, at its respective offices or otherwise, and any other employees/personnel hired by the Transferor Company after the date hereof who are primarily engaged in or in relation to the Transferor Company's undertaking, business, activities and operations pertaining to the CLG Business (collectively, "Employees");
- (vii) all taxes, tax deferrals and benefits, subsidies, concessions, refund of any tax, duty, cess or of any excess payment, tax credits (including, without limitation, all amounts claimed as





43



refund, whether or not so recorded in the books of accounts and credits in respect of income tax, such as carry forward tax losses comprising of unabsorbed depreciation), tax deducted at source and goods and services tax, of the CLG Business;

- (viii) all rights to any claim not preferred or made by the Transferor Company pertaining to the CLG Business Undertaking in respect of any refund of tax, duty, cess or other charge, including any erroneous or excess payment thereof made by the Transferor Company pertaining to the CLG Business Undertaking and any interest thereon, under Applicable Law, and in respect of set-off, carry forward of un-absorbed losses, deferred revenue expenditure, deduction, exemption, rebate, allowance, amortisation benefit, etc. under any Applicable Law, or any other or like benefits under and in accordance with any Applicable Law or act, whether in India or anywhere outside India;
- all legal, tax, regulatory, quasi-judicial, administrative or other proceedings, suits, appeals, applications or proceedings of whatsoever nature, initiated by or against the Transferor Company pertaining to the CLG Business;
- all insurance policies relating to the CLG Business;
- (xi) all necessary books, records, files, papers, list of present and former customers, suppliers, customer pricing information and other records whether in physical or electronic form in connection with or relating to CLG Business.

Any question or doubts that may arise as to whether a specified asset or liability pertains to or does not pertain to the CLG Business or whether it arises out of the activities or operations or is to be included in the CLG Business shall be decided by mutual agreement between the Board of Directors of the Transferor Company and the Transferee Company.

- 1.2.8 "Compensation Committee" means the Nomination & Remuneration Committee (or any other committee by whatever name called) constituted by the board of directors of a company for administration and superintendence of its employee stock option schemes in accordance with the provisions of the SEBI (Share Based Employee Benefits and Sweat Equity) Regulations, 2021;
- 1.2.9 "Effective Date" means the date on which the Scheme shall become effective pursuant to Clause 12 of this Scheme. Any references in this Scheme to "upon this Scheme becoming effective" or "effectiveness of this Scheme" or "after this Scheme becomes effective" means and refers to the Effective Date;
- 1.2.10 "Existing ESOP Scheme" means the NIIT Employee Stock Option Plan 2005 established by the Transferor Company under Applicable Laws and as per the approval granted by the shareholders by special resolutions through postal ballot on May 18, 2005, as amended from time to time;
- 1.2.11 "Financial Statements" would include standalone and consolidated accounts, as applicable;
- 1.2.12 "Governmental Authority" means any government authority, statutory authority, government department, agency, commission, board, tribunal or court or other law, rule or regulation making entity having or purporting to have jurisdiction on behalf of the Republic of India or any state or other subdivision thereof or any municipality, district or other subdivision thereof;
- 1.2.13 "IT Act" means the Income Tax Act, 1961;







- 1.2.14 "New ESOP Scheme" shall have the meaning ascribed to it under Clause 4.5.5(a);
- 1.2.15 "Record Date" means, the date to be fixed by the respective Board of the Transferor Company and the Transferee Company for the purpose of determining the shareholders of the Transferor Company to whom shares will be allotted pursuant to Clause 7 of this Scheme;
- 1.2.16 "Residual Business" means all the undertakings, businesses, activities and operations of the Transferor Company other than the CLG Business Undertaking, including but not limited to the SNC Business;
- 1.2.17 "SEBI" means the Securities and Exchange Board of India;
- 1.2.18 "SEBI Circular" means Circular No. SEBI/HO/CFD/DIL1/CIR/P/2021/0000000665 dated November 23, 2021 on (i) Scheme of Arrangement by Listed Entities and (ii) Relaxation under Rule 19(7) of the Securities Contracts (Regulation) Rules, 1957, as amended from time to time or any other circular issued by SEBI applicable to schemes of arrangement, from time to time;
- 1.2.19 "SEBI LODR" means Securities and Exchange Board of India (Listing Obligations and Disclosure Requirements) Regulations, 2015 as amended from time to time;
- 1.2.20 "SNC Business" means the business of the Transferor Company as defined in Clause 1.1.1(iv)(b);
- 1.2.21 "Scheme" or "the Scheme" or "this Scheme" means this Composite Scheme of Arrangement in its present form (along with any annexures, schedules, etc., annexed/attached hereto), with such modifications and amendments as may be made from time to time, and with appropriate approvals and sanctions of the NCLT and other relevant regulatory authorities, as may be required under the Act, as applicable, and under all other Applicable Laws;
- 1.2.22 "Step-Down Subsidiaries" means such step-down subsidiaries (including their respective branch offices) of the Transferor Company as set out in Schedule II;
- 1.2.23 "Stock Exchanges" means National Stock Exchange of India Limited and BSE Limited;
- 1.2.24 "Subsidiaries" means such subsidiaries (including their respective branch offices) of the Transferor Company as set out in Schedule I;
- 1.2.25 "Subsidiary Company Schedule" means Schedule I of this Scheme;
- 1.2.26 "Step-Down Subsidiary Company Schedule" means Schedule II of this Scheme;
- 1.2.27 "Transferee Company" means NIIT Learning Systems Limited, as defined in Clause 1.1.2 above;
- 1.2.28 "Transferor Company" means NIIT Limited, as defined in Clause 1.1.1 above, and
- 1.2.29 "Valuation Report" means the valuer report on the share entitlement ratio dated January 28, 2022, issued by Ms. Drushti R. Desai, Bansi S. Mehta & Co.

#### 1.3 INTERPRETATION

1.3.1 The terms "hereof", "herein", "hereby", "hereto" and derivative or similar words used in this Scheme refers to this entire Scheme.







1.3.2 The expressions, which are used in this Scheme and not defined in this Scheme shall, unless repugnant or contrary to the context or meaning hereof, have the same meaning ascribed to them under the Act, the Securities Contracts (Regulation) Act, 1956, the Securities and Exchange Board of India Act, 1992 (including the regulations made there under), the Depositories Act, 1996 and other Applicable Laws, rules, regulations, guidelines, bye-laws, as the case may be, including any statutory modification or re-enactment thereof, from time to time.

### 1.4 DATE OF TAKING EFFECT AND OPERATIVE DATE

The Scheme set out herein in its present form or with any modification(s) approved or imposed or directed by the NCLT shall be deemed to be effective from the Appointed Date but shall be operative only from the Effective Date.





10|Page



PART II SHARE CAPITAL STRUCTURE

### 2. CAPITAL STRUCTURE

2.1 The share capital of the Transferor Company as on March 31, 2021 was as under:

Share Capital	Amount in Indian Rupees	
Authorized Capital		
41,10,00,000 equity shares of INR. 2/- each	82,20,00,000	
25,00,000 redeemable preference shares of INR. 100/- each	25,00,00,000	
35,00,00,000, 8.5% cumulative redeemable preference shares of INR. 1/- each	35,00,00,000 1,42,20,00,000	
Total		
Issued share capital		
14,23,50,984* equity shares of INR. 2/- each	28,47,01,968	
Subscribed and paid-up share capital		
14,23,44,984 equity shares of INR. 2 each	28,46,89,968	

\*includes 6000 equity shares forfeited amounting to INR 12,000

- 2.2 As on May 6, 2021, the Transferor Company has bought back 98,75,000 equity shares by way of tender offer through the stock exchange mechanism in accordance with the provisions of Securities and Exchange Board of India (Buyback of Securities) Regulations, 2018, the Act and rules made thereunder. Further, since April 1, 2021, the Transferor Company has issued 12,69,397 equity shares of INR. 2/- each which were allotted against stock options exercised by employees of the Transferor Company under the Existing ESOP Scheme.
- 2.3 The share capital of the Transferor Company as on January 28, 2022, pursuant to the aforementioned transactions is as follows:

Share Capital	Amount in Indian Rupees
Authorized Capital	
41,10,00,000 equity shares of INR. 2/- each	82, 20,00,000
System	ST Limit II   Pa
Sundram	and the
	(·( e).)

Gurugt 30



25,00,000 redeemable preference shares of INR. 100/- each	25,00,00,000
35,00,00,000, 8.5% cumulative redeemable preference shares of INR. 1/- each	35,00,00,000
Total	1,42,20,00,000
Issued share capital	
13,37,45,381* equity shares of INR. 2/- each	26,74,90,762
Subscribed and paid-up share capital	
13,37,39,381 equity shares of INR. 2/- each	26,74,78,762

\*includes 6000 equity shares forfeited amounting to INR. 12,000

2.4 The share capital of the Transferee Company as on March 31, 2021 was as under:

Share Capital	Amount in Indian Rupee
Authorized Capital	
12,00,00,000 equity shares of INR. 10/+	120,00,00,000
Total	120,00,00,000
Issued, Subscribed and paid-up	
11,55,64,072 equity shares of INR. 10/-	115,56,40,720
Total	115,56,40,720

2.5 There has been no change in the capital structure of the Transferee Company since March 31, 2021.









### 3. Reduction of share capital of the Transferee Company

- 3.1 Upon the Scheme becoming effective, the existing paid up equity share capital of the Transferee Company comprising of 11,55,64, 072 equity shares of INR. 10/- each aggregating to INR. 115,56,40,720 (Indian Rupees One Hundred Fifteen Crores Fifty Six Lakh Forty Thousand Seven Hundred and Twenty) and securities premium amounting to INR. 2,00,00,000 (Indian Rupees Two Crores) shall stand reduced and cancelled pursuant to Section 66 and other applicable provisions of the Act.
- 3.2 The aforesaid capital reduction of the paid up equity share capital and the securities premium of the Transferee Company shall have no effect on the authorised share capital of the Transferee Company.
- 3.3 Upon the Scheme becoming effective, the capital reduction as herein above, shall be effected as an integral part of this Scheme itself, without having to separately follow the provisions of Section 66 read with other applicable provisions of the Act and the order of the NCLT sanctioning this Scheme shall be deemed to be an order under Section 66 of the Act confirming the said capital reduction and cancellation.
- 3.4 The capital reduction as envisaged under this clause shall be effected by suitably adjusting the negative balance of the reserves of the Transferee Company. Pursuant to the capital reduction, there shall be no outflow of or payout of any funds from the Transferee Company and hence, the interest of the shareholders/ creditors shall not be affected. Further this capital reduction shall not, in any way, result into extinguishment of any liability or diminution of any liability in respect of unpaid share capital or the payment to any shareholder of any paid-up share capital.
- 3.5 The said capital reduction shall not have any adverse impact on the operations of the Transferee Company or the ability of the Transferee Company to honour its commitment or to pay its debts in the ordinary course of business. Further the said capital reduction does not in any manner alter, vary or affect the payment of any dues or outstanding amounts including all or any of the statutory dues payable or outstanding.
- 3.6 Notwithstanding the capital reduction in pursuance to this Scheme and subject to the orders of the NCLT, the Transferee Company shall not be required to add the words "And Reduced" as a suffix.





13|Page



PART IV TRANSFER AND VESTING OF THE CLG BUSINESS UNDERTAKING OF THE TRANSFEROR COMPANY TO AND IN THE TRANSFEREE COMPANY

#### 4. TRANSFER AND VESTING

4.1 Upon this Scheme becoming effective, and with effect from the Appointed Date, the CLG Business Undertaking, together with all its rights, benefits, interests and obligations therein, shall, in accordance with Section 2(19AA) of the IT Act and Sections 230 to 232 and other applicable provisions of the Act without any further act, instrument or deed, stand transferred to and vested in or be deemed to be transferred to and vested in the Transferee Company, as a going concern, and shall become the property of and an integral part of the Transferee Company.

### 4.2 TRANSFER OF ASSETS

- 4.2.1 Upon this Scheme becoming effective, and with effect from the Appointed Date:
  - (i) All the Assets of the CLG Business Undertaking that are movable, in nature or incorporeal property or are otherwise capable of transfer by manual or constructive delivery or by endorsement and delivery or by vesting and recordal, pursuant to this Scheme, shall stand vested in the Transferee Company and shall become the property and an integral part of the Transferee Company. The vesting pursuant to this sub-clause shall be deemed to have occurred by manual or constructive delivery or by endorsement and delivery or by vesting and recordal, as appropriate to the property being vested, and title to the property shall be deemed to have been transferred accordingly.
  - (ii) All the Assets of the CLG Business Undertaking that are movable properties other than those described under sub-clause (i) above, including but not limited to trade investment, investments in companies, associate companies, fellow subsidiaries, joint ventures and non-current investments, sundry debtors, outstanding loans and advances, if any, recoverable in cash or in kind or for value to be received, bank balances and deposits, if any, with Governmental Authority, semi-Government, local and other authorities and bodies, customers and other persons, shall without any further act, instrument or deed, become the property of the Transferee Company, and the same shall also be deemed to have been transferred by way of delivery of possession of the respective documents in this regard. It is clarified that upon the Scheme becoming effective, the Subsidiaries set out in Subsidiary Company Schedule and Step-Down Subsidiary Company Schedule shall cease to be Subsidiaries of the Transferee Company and shall become subsidiaries (including step-down subsidiaries) of the Transferee Company.
  - (iii) All the Assets of the CLG Business Undertaking that are immovable properties, if any, including land together with the buildings and structures standing thereon, whether freehold, leasehold, licensed or otherwise held by the Transferor Company, and all documents of title, rights and easements in relation thereto shall stand transferred to and be vested in the Transferee Company, without any further act or deed done or being required to be done by the Transferor Company and/or the Transferee Company. The Transferee Company shall be entitled to and shall exercise all rights and privileges attached to the aforesaid immovable properties and shall be liable to pay the ground rent and taxes and fulfil all obligations in relation to or applicable to such immovable properties. The mutation







or substitution of the title to the immovable properties shall, upon this Scheme becoming effective, be made and duly recorded in the name of the Transferee Company by the appropriate authorities, pursuant to the sanction of this Scheme by the NCLT in accordance with the terms hereof.

- (iv) Without prejudice to the generality of the foregoing, all estates, assets, rights, title, interests and authorities accrued to and/or acquired by the Transferor Company for or in relation to the CLG Business Undertaking shall be deemed to have been accrued to and/or acquired for and on behalf of the Transferee Company and shall, upon this Scheme becoming effective, without any further act, instrument or deed be and stand transferred to or vested in or be deemed to have been transferred to or vested in the Transferee Company to that extent and shall become the estates, assets, right, title, interests and authorities of the Transferee Company.
- (v) All the Intellectual Property currently being used, primarily or solely, by the CLG Business Undertaking as set out in Schedule III, shall stand transferred to and be vested in the Transferee Company. The Transferor Company agrees to execute and deliver, at the request of the Transferee Company, all relevant documents and instruments required in respect of the Intellectual Property set out in Schedule III, to vest such rights, title and interest in the name of the Transferee Company and in order to update the records of the concerned registries, wherever applicable, to reflect the name and address of the Transferee Company as the current owner of the Intellectual Property. As part of this Scheme, the Transferor Company shall have the royalty free economic right to use, as a licensee, the Intellectual Property set out in Schedule III, in perpetuity from the Appointed Date, in accordance with such terms and conditions as may be mutually agreed.
- (vi) All the intellectual property other than those set out in sub-clause (v) above, shall continue to be owned by the Transferor Company. As part of this Scheme, the Transferee Company shall have the royalty free economic right to use, as a licensee, the intellectual property other than those set out in sub-clause (v) above, in perpetuity from the Appointed Date, in accordance with such terms and conditions as may be mutually agreed. Notwithstanding anything contained in this clause, it is hereby clarified that the 'NIIT' and 'Stackroute' brands shall continue to be owned by the Transferor Company. As part of the Scheme, the Transferee Company shall have the right to use the 'NIIT' and 'Stackroute' brands, in perpetuity from the Appointed Date, without payment of any royalty to the Transferor Company. The Transferor Company and the Transferee Company may enter into agreements in relation to the aforementioned arrangements for the 'NIIT' and 'Stackroute' brands.
- (vii) Notwithstanding anything contained herein, it is hereby clarified that the Transferor Company and the Transferee Company shall be free to undertake further developments and enhancements to the intellectual property owned by them or licensed to them by the Transferor Company or Transferee Company (as the case may be) ("Derivative Intellectual Property"). In the event the Transferor Company or Transferee Company (as the case may be) is desirous of obtaining a license to use any Derivative Intellectual Property which it was not involved in developing (fully or partially), the charges for such Derivative Intellectual Property shall be decided between the Transferor Company and the Transferee Company on such terms and conditions as may be mutually agreed, in accordance with Applicable Laws.







- (viii) The Transferee Company shall, at any time after the Effective Date and as the successor entity of the Transferor Company, in relation to the CLG Business Undertaking, if so required under any Applicable Law or otherwise, execute appropriate deeds of confirmation or other writings or arrangements with any party to any contract or arrangement in relation to the CLG Business Undertaking, including any filings with the regulatory authorities, in order to give formal effect to the above provisions. The Transferee Company shall, under the provisions hereof, be deemed to be authorised to execute any such writings in the name of and on behalf of the Transferor Company in relation to the CLG Business Undertaking and to carry out or perform all such formalities or compliances referred to above on the part of the Transferor Company, *inter alia*, in its capacity as the successor-in-interest of the Transferor Company in relation to the CLG Business Undertaking.
- (ix) The past track record of the Transferor Company relating to the CLG Business Undertaking, including without limitation, the profitability, production volumes, experience, credentials and market share, shall be deemed to be the track record of the Transferee Company for all commercial and regulatory purposes including for the purpose of eligibility, standing, evaluation and participation of the Transferee Company in all existing and future bids, tenders and contracts of all authorities, agencies and clients.
- (x) All the Licenses of the CLG Business Undertaking shall stand transferred to and vested in the Transferee Company. Any other permits, licenses, consents, approvals, authorisations, quotas, rights, entitlements, allotments, concessions, exemptions, liberties, advantages, noobjection certificates, certifications, easements, tenancies, privileges and similar rights, and any waiver of the foregoing, as are held at present by the Transferor Company, but relate to or benefitting at present the Residual Business and the CLG Business Undertaking, shall be deemed to constitute separate permits, licenses, consents, approvals, authorisations, quotas, rights, entitlements, allotments, concessions, exemptions, liberties, advantages, noobjection certificates, certifications, easements, tenancies, privileges and similar rights, and any waiver of the foregoing, and the necessary substitution/endorsement shall be made and duly recorded in the name of the Transferor Company and the Transferee Company by the relevant authorities pursuant to the sanction of this Scheme by the NCLT. It is hereby clarified that if the consent of any third party or authority is required to give effect to the provisions of this sub-clause, the said third party or authority shall make and duly record the necessary substitution/endorsement in the name of the Transferee Company pursuant to sanction of this Scheme by the NCLT. For this purpose, the Transferee Company shall file appropriate applications/documents with relevant authorities concerned for information and record purposes.

### 4.3 TRANSFER OF LIABILITIES

Upon this Scheme becoming effective, and with effect from the Appointed Date:

(i) All the Liabilities of the CLG Business Undertaking shall without any further act, instrument or deed, become the liability of the Transferee Company and shall be deemed to be the debts, liabilities, contingent liabilities, duties and obligations of the Transferee Company, as the case may be, and the Transferee Company shall be liable to meet, discharge and satisfy the same in accordance with its terms. It is hereby clarified that it shall not be necessary to obtain the consent of any third party or other person who is a party to any contract or arrangement by virtue of which such debts, liabilities duties and obligations have arisen in order to give effect to the provisions of this sub-clause.







(ii) The existing security (including guarantee) or charge, if any, in favor of the secured creditors shall remain unaffected and shall continue to remain valid and in full force and effect even after the transfer of the CLG Business Undertaking from the Transferor Company to the Transferee Company. Restructuring of all such security or charge and reallocation of existing credit facilities granted by the secured creditors shall be given effect to only with the mutual consent of the concerned secured creditors and the Board of Directors of the Transferor Company and the Transferee Company.

It is hereby clarified that if any existing security in respect of any part of the abovementioned Liabilities extends wholly or in part over the assets of the Residual Business, then the Transferee Company shall create adequate security in respect of such part of the abovementioned Liabilities over the assets of the CLG Business Undertaking to the satisfaction of the lenders and upon creation of such security, the assets of the Residual Business shall be released and discharged from such encumbrance. Further, if any security or charge exists on the assets comprising the CLG Business Undertaking in respect of the loans and liabilities which have not been transferred to the Transferee Company pursuant to this Scheme, the Transferor Company shall create adequate security over the assets of the Residual Business to the satisfaction of the lenders and upon creation of such security, the assets of the CLG Business Undertaking shall be released and discharged from such encumbrance.

It is further clarified that all guarantees provided by the Transferor Company for its activities (including for and on behalf of the Subsidiaries and the Step-Down Subsidiaries) forming a part of the CLG Business Undertaking shall stand transferred to the Transferee Company. The Transferor Company and the Transferee Company shall undertake all necessary compliances prescribed under the relevant contracts, deed or other documents under which such guarantee obligations have arisen and/or Applicable Law, to effectuate such transfers/assignment.

(iii) All cheques and other negotiable instruments, payment orders, and electronic fund transfers (like NEFT, RTGS, etc.) received in the name of the Transferor Company pertaining to the CLG Business Undertaking after the Effective Date shall be accepted by the bankers of the Transferee Company and credited to the account of the Transferee Company.

### 4.4 TRANSFER OF CONTRACTS

- 4.4.1 Upon this Scheme becoming effective, and with effect from the Appointed Date:
  - (i) All the Contracts of the CLG Business Undertaking, including but not limited to contracts/ purchase orders with customers and vendors, and all contracts (including contracts pending for renewal or for fresh allocation of capacity), deeds, bonds, lease deeds, agreements entered into with various persons including independent consultants, Subsidiaries/ Step-Down Subsidiaries, associate/ joint venture companies and other shareholders of such Subsidiaries/ Step-Down Subsidiaries, associate/ joint venture companies, arrangements and other instruments of whatsoever nature, to which the Transferor Company is a party or to the benefit of which the Transferor Company may be eligible, and which are subsisting or have effect immediately before the Effective Date, shall continue in full force and effect against or in favour, as the case may be, of the Transferor Company and may be enforced as fully and effectually as if, instead of the Transferor Company, the Transferee Company had been a party or beneficiary or obligee thereto.



Lim

17|Page



- (ii) Any contract of the Transferor Company relating to or benefiting at present the Residual Business and the CLG Business Undertaking, shall be deemed to constitute separate contracts, thereby relating to and/or benefiting the Transferor Company and the Transferee Company.
- (iii) It is hereby clarified that if any Contracts in relation to the CLG Business Undertaking to which the Transferor Company is a party to, cannot be transferred to the Transferee Company for any reason whatsoever, the Transferor Company shall hold such contract, deeds, bonds, agreements, schemes, arrangements or other instruments of whatsoever nature in trust for the benefit of the Transferee Company insofar as it is permissible so to do, till such time the transfer is effected.
- 4.4.2 The Transferee Company may, at any time after the coming into effect of this Scheme in accordance with the provisions hereof, if so required, under any Applicable Law or otherwise, execute deeds, confirmations or other writings or arrangements with any party to any contract or arrangement to which the Transferor Company is a party or any writings as may be necessary to be executed merely in order to give formal effect to the above provisions. The Transferor Company will, if reasonably necessary, also be a party to the above. The Transferee Company shall, under the provisions of this Scheme, be deemed to be authorized to execute any such writings on behalf of the Transferor Company and to carry out or perform all such formalities or compliances referred to above on the part of the Transferor Company to be carried out or performed.

### 4.5 TRANSFER OF EMPLOYEES

- 4.5.1 Upon this Scheme becoming effective, all the Employees shall be deemed to be transferred to and engaged by the Transferee Company with effect from the Appointed Date or their respective joining date, whichever is later, without any interruption of service and on the basis of continuity of service, and on such terms and conditions as are no less favorable than those on which they are currently engaged by the Transferor Company. The services of such Employees with the Transferor Company up to the Effective Date shall be taken into account for the purposes of all benefits and continuity to which, if any, such Employees may be eligible under Applicable Law.
- 4.5.2 Upon this Scheme becoming effective and with effect from Appointed Date, all contributions including any provisions created therefor, to provident fund, employee state insurance contribution, gratuity fund, superannuation fund, staff welfare scheme, or any other special scheme or, to tax benefits (including medical, pension and leave travel allowance) or any other benefits created or existing exclusively for the benefit of the Employees, if any, upon this Scheme becoming effective, shall be made by the Transferee Company in accordance with the provisions of such schemes or funds and Applicable Law. In relation to the Employees, for whom the Transferee Company is making contributions to the employee state insurance corporation, the Transferee Company shall stand substituted for the Transferor Company, for all purposes whatsoever, including relating to the obligation to make contributions to the said fund in accordance with provisions of such fund, bye laws, etc. in respect to such Employees.
- 4.5.3 In relation to the provident fund contributions being made for the Employees by the Transferor Company to 'NIIT Limited Employees' Provident Fund Trust' upon this Scheme becoming effective, the Transferee Company shall make contributions for such Employees on the same terms and conditions to the employee provident fund maintained with the Regional Provident Fund Office in terms of the Employees' Provident Funds and Miscellaneous Provisions Act, 1952. The existing accumulations in the 'NIIT Limited Employees' Provident Fund Trust' pertaining to the Employees shall be continued on the same terms and conditions and shall be transferred to the employee





18 | Page



provident fund maintained with the Regional Provident Fund Office in accordance with Applicable Law.

4.5.4 The existing accumulations under employee state insurance contribution, gratuity fund, superannuation fund, staff welfare scheme and any other special scheme or benefits of the Transferor Company pertaining to the Employees shall be continued on the same terms and conditions and shall be transferred to, the employees' state insurance corporation, gratuity fund, superannuation fund, staff welfare scheme, etc., being maintained by the Transferee Company or as may be created by the Transferee Company for such purpose, in accordance with Applicable Law. Pending such transfer, the contributions required to be made in respect of the Employees shall continue to be made by the Transferee Company to the existing funds maintained by the Transferor Company.

#### 4.5.5 Employee Stock Options

Upon the coming into effect of the Scheme, the treatment of the options granted by the Transferor Company prior to the Effective Date, shall be as under:

- (a) The Transferee Company shall adopt the Existing ESOP Scheme of the Transferor Company, as amended in accordance with the variations mentioned in sub-clauses (e) and (f) below (the Existing ESOP Scheme as amended in terms of sub-clauses (c) and (f) as may be adopted by the Transferee Company is hereinafter referred to as the "New ESOP Scheme").
- (b) The stock options granted by the Transferor Company prior to the Effective Date to its employees or that of its subsidiaries (irrespective of whether they are employees of the Transferor Company or its subsidiaries or shall become employees of the Transferee Company or its subsidiaries pursuant to this Scheme) would continue to be held by such option grantees.
- (c) With respect to the stock options granted already by the Transferor Company prior to the Effective Date to its employees or that of its subsidiaries (irrespective of whether they are employees of the Transferor Company or its subsidiaries or become employees of the Transferee Company or its subsidiaries pursuant to this Scheme) under the Existing ESOP Scheme, and upon the Scheme becoming effective, all such option holders (whether the options granted to such option holders are vested or not) shall also be issued the stock options by the Transferee Company under the New ESOP Scheme, in accordance with the share entitlement ratio as mentioned under Clause 7.1 of this Scheme.
- (d) The Transferor Company shall be solely responsible for issuance of its shares upon exercise of the stock options granted by it prior to the Effective Date under the Existing ESOP Scheme to the option holders (irrespective of whether they are employees of the Transferor Company or its subsidiaries or become employees of the Transferee Company or its subsidiaries pursuant to this Scheme). Similarly, the Transferee Company shall also be solely responsible for issuance of its shares upon exercise of the stock options granted by it to the option holders, holding stock options prior to the Effective Date in the Transferor Company, (irrespective of whether they are employees of the Transferor Company or its subsidiaries or become employees of the Transferee Company or its subsidiaries pursuant to this Scheme) after the Effective Date, under the New ESOP Scheme.







- (e) The Transferor Company shall take steps to amend the Existing ESOP Scheme in a manner as may be considered appropriate, to enable the continuance of the existing options in the hands of the employees who become employees of the Transferee Company or its subsidiaries. Further, the existing exercise price of the stock options for the option holders in the Transferor Company shall be determined by the Compensation Committee and/or Board of the Transferor Company, consequent to which the exercise price of the stock options of the Transferor Company shall stand adjusted and the balance of the exercise price shall become the exercise price of the stock options to be issued by the Transferee Company for all the existing option holders in both the Transferor Company and the Transferee Company. Such adjustment to the exercise price of stock options shall be the responsibility of the Transferor Company and shall not be less favourable than existing terms of the stock options granted under Existing ESOP Scheme.
- (f) While granting stock options to the existing option holders in the Transferor Company and the Transferee Company, it shall be the responsibility of the Transferee Company to take into account the period during which the employees held stock options granted by the Transferor Company prior to the issuance of the stock options by the Transferee Company, for determining the vesting dates and exercise dates for stock options granted by the Transferee Company.
- (g) Approval granted to the Scheme by the shareholders of the Transferor Company shall also deemed to be approval granted for (i) any amendments made to the Existing ESOP Scheme required to give effect to the provisions of the Scheme; and (ii) the New ESOP Scheme as adopted by the Transferee Company.

### 4.6 CONTINUATION OF LEGAL PROCEEDINGS

- 4.6.1 Upon this Scheme becoming effective, and with effect from the Appointed Date, the Transferee Company shall be entitled to the benefits and shall bear the burdens of any legal or other proceedings to the extent specifically relating to the CLG Business Undertaking, initiated by or against the Transferor Company. If any suit, appeal or other proceedings to the extent specifically relating to the CLG Business Undertaking initiated by or against the Transferor Company is pending, the same shall not be abated, be discontinued or in any way be prejudicially affected by reason of this Scheme and the proceedings may be continued, prosecuted and enforced by or against the Transferee Company in the same manner and to the same extent as they would or might have been continued, prosecuted and enforced by or against the Transferor Company, if this Scheme had not been effected.
- 4.6.2 All costs and expenses incurred, and payments made, by the Transferor Company in respect of any proceedings initiated by or against the Transferor Company after the Appointed Date to the extent relating to the CLG Business Undertaking shall be reimbursed by the Transferee Company upon submission by the Transferor Company to the Transferee Company of documents evidencing that the Transferor Company has, incurred such costs and expenses or made such payments. The Transferee Company shall file necessary application for transfer of all pending suit/appeal or other proceedings of whatsoever nature relating to the CLG Business Undertaking.

### 4.7 TAXATION MATTERS

4.7.1 Upon this Scheme becoming effective, and with effect from the Appointed Date all rights, obligations, benefits available under any direct and indirect taxes, including tax incentives, advantages, privileges, exemptions, entitlements, credits (including, but not limited to, credits in







respect of income tax, including carry forward tax losses, unabsorbed depreciation, closing balance of input tax credit, value added tax, turnover tax, central sales tax, excise duty, goods and services tax, security transaction tax, minimum alternate tax and duty entitlement credit certificates), holidays, remissions, reductions, etc., sales tax benefits/exemptions, service tax credit, stamp duty benefits and exemptions which may be obtained by the Transferor Company or which the Transferor Company is entitled to or which are or may be available to the Transferor Company in respect of the CLG Business Undertaking shall, pursuant to the sanction of this Scheme, be available to the Transferee Company on and as is where is/going concern basis. The Transferor Company shall undertake all necessary compliances prescribed under Applicable Laws to effectuate transfer of credits of goods and services tax in relation to the CLG Business Undertaking to the Transferee Company. It is hereby clarified that any tax related liabilities/benefits, arising out of or in connection with an event occurring prior to the Appointed Date, even when the same may arise and/or accrue subsequent to the Appointed Date, shall, subject to and in accordance with applicable direct and indirect tax laws, continue to be liabilities/benefits of the Transferor Company.

### 4.8 BENEFIT OF STATUTORY/CORPORATE APPROVALS

- 4.8.1 Without prejudice to the generality of the above and upon the Scheme becoming effective, the benefits of any and all corporate approvals, statutory approvals as may have already been taken by the Transferor Company:
  - (a) in relation to the CLG Business Undertaking, whether being in the nature of compliances or otherwise and any other approvals as obtained under the Act or SEBI LODR Regulations including but not limited to approvals under Sections 180, 185, 186, 188, 196 and 197 of the Act, shall stand transferred to the Transferee Company and the said corporate approvals and compliances shall be deemed to have been taken / complied with by the Transferee Company, by virtue of approval of this Scheme.
  - (b) in relation to appointment and payment of remuneration to the directors, key managerial personnel or for the purpose of such related party transactions; which are being transferred to the Transferee Company as a part of CLG Business Undertaking, shall stand transferred to the Transferee Company and the said corporate approvals and compliances shall be deemed to have been taken / complied with by the Transferee Company, by virtue of approval of this Scheme.
- 4.8.2 Upon the Scheme becoming effective, all the fresh appointments of directors, key managerial personnel (those not covered under this Scheme) and new transaction(s) contemplated to be entered into by the Transferee Company with its related parties shall be done in accordance with the applicable provisions of the Act and other Applicable Laws.
- 4.8.3 The financial commitments of the Transferor Company outside India (including investments in overseas subsidiaries/ joint ventures) which form part of the CLG Business Undertaking, as more particularly set out in Subsidiary Company Schedule and Step-Down Subsidiary Company Schedule ("Financial Commitment") was made by the Transferor Company from time to time, in due compliance with the Foreign Exchange Management (Transfer or Issue of Any Foreign Security) Regulations, 2004, as in force at the relevant time. Upon the Scheme becoming effective, the Financial Commitment shall stand transferred to and vested in the Transferee Company, and shall become an integral part of the Transferee Company, in accordance with Part IV of the Scheme, and the necessary filings, compliances and/or approvals (if any) in this regard will be made/ sought by the Transferor Company and/or the Transferee Company, as the case may be.



Lim

21 | Page



- 4.8.4 Upon the Scheme becoming effective, all the expenditure incurred from the Appointed Date until the Effective Date, in terms of Section 135 of the Act by the Transferror Company, shall stand transferred to the Transferree Company in the proportion to the net profit of the Transferror Company, as may be transferred to the Transferee Company as part of the CLG Business Undertaking.
- 4.8.5 Upon the Scheme becoming effective, all the incentives, subsidies, special status, and other benefits or privileges enjoyed, granted by any Governmental Authority, local authority, or by any other person, or availed by the Transferor Company, in relation to the CLG Business Undertaking, shall vest with and be available to the Transferee Company on the same terms and conditions.

#### 4.9 CONDUCT OF BUSINESS

With effect from the Appointed Date and until occurrence of the Effective Date:

- (i) the Transferor Company undertakes to carry on and shall be deemed to have carried on all its business activities of the CLG Business Undertaking and stand possessed of the properties and assets of the CLG Business Undertaking, for and on account of and in trust for the Transferee Company; and
- (ii) all profits or income accruing to or received by the Transferor Company, out of the CLG Business Undertaking and all taxes paid thereon (including but not limited to advance tax, tax deducted at source, minimum alternate tax, fringe benefit tax, securities transaction tax, taxes withheld/paid in a foreign country, value added tax, sales tax, service tax, etc.) or losses arising in or incurred by the Transferor Company with respect to the CLG Business Undertaking shall, for all purposes, be treated as and deemed to be the profits, losses, income or taxes, as the case may be, of the Transferee Company; and
- the Transferor Company shall carry on the business of the CLG Business Undertaking with reasonable diligence and business prudence and in a manner consistent with its past practices; and
- (iv) the Transferor Company shall carry on the business of the CLG Business Undertaking, in its ordinary course of business. All the actions taken by the Transferor Company for the CLG Business Undertaking, *inter-alia*, including any income, advances, payments made/collections received, funds or resources deployed or cost incurred, shall be suitably accounted for and recorded by the Transferor Company and the Transferee Company on such terms and conditions as the Board of Directors of the Transferor Company and the Transferee Company may agree upon. Notwithstanding anything contained herein above, it is hereby clarified that no separate corporate approvals, *inter-alia*, under the Act, shall be required to be taken by the Transferor Company for undertaking any of the foregoing actions/transactions pertaining to the CLG Business Undertaking and such actions/transactions shall be deemed to be in compliance with the Act as applicable, by virtue of approval of the Scheme; and
- (v) the Transferor Company shall not, in relation to the CLG Business Undertaking, vary or alter, except in the ordinary course of its business or pursuant to any pre-existing obligations undertaken prior to the date of approval of the Scheme by the Board of Directors of the Transferor Company, the terms and conditions of employment of any of its Employees, nor shall it conclude settlement with any union or its Employees except with the written concurrence of the Transferee Company; and







(vi) the Transferor Company shall not undertake any actions in relation to the CLG Business Undertaking which are not in the ordinary course of business of the CLG Business Undertaking (including undertaking any acquisitions or disposal of Assets which are not in the ordinary course of business), except with the written concurrence of the Board of the Transferor Company and the Transferee Company in compliance with Applicable Laws.

### 4.10 SAVING OF CONCLUDED TRANSACTIONS

The transfer of properties and liabilities to, and the continuance of proceedings by or against the Transferee Company, shall not affect any transaction or proceedings already concluded by the Transferor Company on or before the Appointed Date, and after Appointed Date till the Effective Date, to the end and intent that the Transferee Company accepts and adopts all acts, deeds and things done and executed by the Transferor Company in respect thereto as done and executed on behalf of itself.

Without prejudice to the other provisions of this Scheme, the Transferor Company and/or the 4.11 Transferee Company, as the case may be, shall, at any time after this Scheme becomes effective in accordance with the provisions hereof, if so required under any Applicable Law or otherwise, do all such acts or things as may be necessary to transfer/obtain the approvals, consents, exemptions, registrations, no-objection certificates, permits, quotas, rights, entitlements, licenses and certificates which were held or enjoyed by the Transferor Company in relation to the CLG Business Undertaking. It is hereby clarified that if the consent of any third party or authority is required to give effect to the provisions of this Clause, the said third party or authority shall make and duly record the necessary substitution/ endorsement in the name of the Transferee Company upon this Scheme becoming effective in accordance with the terms hereof. For this purpose, the Transferee Company shall file appropriate applications/documents with relevant authorities concerned for information and record purposes. The Transferee Company shall, under the provisions of this Scheme, be deemed to be authorised to execute any such writings on behalf of the Transferor Company and to carry out or perform all such acts, formalities or compliances referred to above as may be required in this regard.

#### 4.12 ARRANGEMENTS BETWEEN THE TRANSFEROR COMPANY AND THE TRANSFEREE COMPANY, ETC.

(i) Currently, the CLG Business Undertaking is being carried on as a part of the business of the Transferor Company and will continue to be carried on by the Transferor Company till the Effective Date. The CLG Business Undertaking and Residual Business of the Transferor Company would have certain inter-dependencies and, therefore, to ensure continuity of the operations, the Transferor Company and Transferee Company propose to undertake various business relationships with each other to provide transition and continual support to give full effect to the Scheme, on an arms' length basis, for which appropriate contracts will be entered into between the Transferor Company and the Transferee Company prior to the Effective Date. In relation to the aforementioned, some of the key business relationships proposed between the Transferor Company and the Transferee Company, which may continue beyond Effective Date, pertain to (a) functional support services (including costs allocated inter alia) such as logistics, procurement, finance, human resource, legal, IT services (including SAP and other software licensed from third parties), marketing, etc.; (b) corporate and management services; (c) licensing of certain intellectual properties; and (d) infrastructure leasing and/or licensing.







- (ii) The agreements executed prior to the Effective Date between the Transferor Company and the Transferee Company, shall be subject to the necessary approvals of the Transferor Company and the Transferee Company (as applicable) in accordance with the Act, SEBI LODR and all other applicable provisions of Applicable Law, and such agreements shall be binding on the parties thereto.
- (iii) It is clarified that all guarantees provided by the Transferor Company (including for and on behalf of the Subsidiaries and the Step-Down Subsidiaries) in respect of the CLG Business Undertaking and the Transferor Company shall be valid and subsisting till adequate arrangements/ guarantees have been provided in respect of the same by the Transferee Company.

### 4.13 RESIDUAL BUSINESS

- (i) The Residual Business and all the assets, liabilities and obligations pertaining thereto shall continue to belong to and be vested in and be managed by the Transferor Company.
- (ii) All legal, taxation or other proceedings whether civil or criminal (including before any statutory or quasi-judicial authority or tribunal) by or against the Transferor Company which relate to the Residual Business under any statute, whether pending on the Appointed Date or which may be instituted at any time thereafter, and in each case relating to the Residual Business (including those relating to any property, right, power, liability, obligation or duties of the Transferor Company in respect of the Residual Business) shall be continued and enforced by or against the Transferor Company after the Effective Date. The Transferee Company shall in no event be responsible or liable in relation to any such legal, taxation or other proceeding against the Transferor Company, which relate to the Residual Business.
- With effect from the Appointed Date and beyond the Effective Date, the Transferor Company:
  - (a) shall be deemed to have been carrying on and to be carrying on all the business and activities relating to the Residual Business for and on its own behalf; and
  - (b) all profits accruing to the Transferor Company thereon or losses arising or incurred by it relating to the Residual Business, shall, for all purposes be treated as the profits or losses, as the case may be, of the Transferor Company.
- (iv) If in relation to any liabilities pertaining to the Residual Business, any lender/ creditor requires any assistance/ support (including provision of any guarantees) from the Transferee Company, the Board of Directors of the Transferor Company and the Transferee Company may mutually discuss and agree upon the assistance, support and cooperation as requested for by such lenders/ creditors of the Transferor Company.







PART V REOGANISATION OF SHARE CAPITAL OF THE TRANSFEREE COMPANY

### 5. REORGANISATION OF SHARE CAPITAL

- 5.1 Upon this Scheme becoming effective, as an integral part of the Scheme, but prior to issuance and allotment of shares of the Transferee Company under Clause 7, the authorised share capital of the Transferee Company shall be reclassified/reorganised by reducing the face value of equity shares to INR. 2 (Indian Rupees Two, only) divided into 60,00,000 equity shares of INR. 2 (Indian Rupees Two, only) cach aggregating to INR. 120,00,00,000 (Rupees One Hundred Twenty Crores), without any further act or deed.
- 5.2 The above reorganization of capital would be carried out by reducing appropriately the face value of each equity share of INR. 10/- each and reorganising the same into 60,00,00,000 equity shares of INR. 2 (Indian Rupees Two only) each aggregating to INR. 120,00,000 (Rupees One Hundred Twenty Crores), without any further act or deed.
- 5.3 It is hereby clarified that for the purposes of effecting the aforementioned amendments, the consent of the shareholders of the Transferee Company to this Scheme shall be deemed to be sufficient and that no further resolution under Section 13, Section 61 or any other applicable provisions of the Act, would be required to be separately passed.
- 5.4 Upon this Scheme becoming effective, the Transferee Company shall, as required under any Applicable Law or otherwise, undertake appropriate filings with the regulatory authorities or any other action or deed, in order to give formal effect to the above provisions.

### 6. ALTERATION OF MEMORANDUM OF ASSOCIATION

6.1 Pursuant to reorganization of the share capital of the Transferee Company in accordance with Clause 5 above, the memorandum of association of the Transferee Company, shall, without any further act or deed, be and stand altered, modified and amended such that Clause V in the memorandum of association shall stand substituted to read as follows:

"V. The Authorized Share Capital of the Company is Rs. 120,00,00,000 (Rupees One Hundred Twenty Crores) divided into 60,00,00,000 equity shares of Rs. 2 (Rupees Two) each."

- 6.2 The stamp duty or filing fees paid on the authorized share capital of the Transferee Company are permitted to be utilized and applied towards the changes in the authorized share capital of the Transferee Company in accordance with this Clause 6.1 above, and no further demand of additional stamp duty or fee shall be raised or made upon the Transferee Company by any regulatory authorities in relation to such increase in the authorized share capital of the Transferee Company, including by the Registrar of Companies, National Capital Territory of Delhi and Haryana.
- 6.3 It is hereby clarified that for the purposes of effecting the aforementioned amendments, the consent of the shareholders of the Transferee Company to this Scheme shall be deemed to be sufficient for the purposes of effecting this amendment and that no further resolution under Section 13, Section 61 or any other applicable provisions of the Act, would be required to be separately passed.









### 7. CONSIDERATION

7.1 Upon the coming into effect of the Scheme, and in consideration of the transfer and vesting of the CLG Business Undertaking from the Transferor Company into the Transferee Company pursuant to Part IV of this Scheme, the Transferee Company shall, without any further act or deed and without any further payment, on the basis of the Valuation Report, issue and allot to the shareholders of the Transferor Company (whose name is recorded in the register of members of the Transferor Company as holding equity shares on the Record Date) in the following manner:

"For every 1 (one) equity share of the Transferor Company of face value of INR. 2 each held in the Transferor Company, every equity shareholder of the Transferor Company, shall without any application, act or deed, be entitled to receive 1 (one) equity share of face value INR. 2 each of the Transferee Company, credited as fully paid up on the same terms and conditions of issue as prevalent in the Transferor Company".

- The equity shares to be issued by the Transferee Company shall be issued in dematerialized form 7.2 to those shareholders who hold shares of the Transferor Company in dematerialized form, into the account in which shares of the Transferor Company are held or such other account as is intimated in writing by the shareholders to the Transferor Company and/ or its registrar provided such intimation has been received by the Transferor Company and/or its registrar at least 7 (seven) days before the Record Date. All those shareholders who hold shares of the Transferor Company in physical form shall also receive the equity shares to be issued by the Transferee Company, in dematerialized form provided the details of their account with the depository participant are intimated in writing to the Transferor Company and/ or its registrar provided such intimation has been received by the Transferor Company and/or its registrar at least 7 (seven) days before the Record Date. If no such intimation is received from any shareholder who holds shares of the Transferor Company in physical form 7 (seven) days before the Record Date, or if the details furnished by any shareholder do not permit electronic credit of the shares of the Transferee Company, then the Transferee Company shall open an escrow demat account with a depository participant to keep such shares in abeyance / in such escrow demat account and will credit the same to the respective demat account(s) of such shareholders as and when the details of such shareholder's account with the depository participant are intimated in writing by the shareholders to the Transferee Company and/or its registrar.
- 7.3 In the event of there being any pending share transfers, whether lodged or outstanding, of any shareholder of the Transferor Company, the Board of Directors of the Transferee Company shall be empowered in appropriate cases, prior to or even subsequent to the Record Date, to effectuate such a transfer as if such changes in the registered holder were operative as on Record Date, in order to remove any difficulties, after the effectiveness of this Scheme.
- 7.4 The equity shares to be issued by the Transferee Company, pursuant to Clause 7.1 above, in respect of any equity shares of the Transferor Company which are held in abeyance under the provisions of Section 126 of the Act or otherwise shall, pending allotment or settlement of dispute by order of any court or otherwise, be held in abeyance by the Transferee Company.



26 Page rugra



- 7.5 Without prejudice to the generality of Clause 7.1 above, the Board of the Transferee Company shall, if and to the extent required, apply for and obtain any approvals from concerned appropriate authorities and undertake necessary compliance for the issue and allotment of equity shares to the members of the Transferor Company pursuant to Clause 7.1 of the Scheme.
- 7.6 Approval of this Scheme by the equity shareholders of the Transferee Company shall be deemed to be the due compliance of the provisions of Section 13, Section 14, Section 42, Section 62 and other relevant and applicable provisions of the Act and rules made thereunder for the issue and allotment of the equity shares by the Transferee Company to the equity shareholders of the Transferor Company as on the Record Date, as provided in this Scheme.
- 7.7 The equity shares of the Transferee Company issued in terms of Clause 7.1 of this Scheme will be listed and/ or admitted to trading on the Stock Exchanges where the shares of the Transferor Company are listed on the Effective Date. The Transferee Company shall apply to all the Stock Exchanges (where the shares of the Transferor Company are listed) and SEBI for listing and admission to trading of all the equity shares issued to the shareholders of the Transferor Company pursuant to this Scheme in terms of the SEBI Circular read with any other Applicable Laws.
- 7.8 The Transferee Company shall enter into such arrangements and give such confirmations and/ or undertakings as may be necessary in accordance with the Applicable Laws or regulations for the Transferee Company to comply with the formalities and requirements of the said Stock Exchanges. The equity shares of the Transferee Company allotted pursuant to the Scheme shall remain frozen in the depositories system until listing and trading permission is given by the Stock Exchanges as mentioned above. There shall be no change in the shareholding pattern or control in the Transferee Company between the Record Date in terms of the Scheme and the listing which may affect the status of approvals received from the Stock Exchanges.
- 7.9 Corporate Professionals Capital Private Limited, an independent SEBI registered merchant banker, pursuant to SEBI Circular, under its fairness opinion dated January 28, 2022, has certified that the Valuation Report in reference to the Scheme, is fair and reasonable.

### 8. ACCOUNTING TREATMENT

### 8.1 Accounting Treatment in the Financial Statements of the Transferor Company

- (a) The transfer of the CLG Business Undertaking shall be accounted for in the books of the Transferor Company in accordance with applicable accounting standards prescribed under Section 133 of the Act and generally accepted accounting principles in India.
- (b) Upon the Scheme becoming effective:
  - (i) The respective carrying values, of the assets, liabilities and identified reserves of the CLG Business Undertaking, shall be reduced from the books of account of the Transferor Company.
  - (ii) Pursuant to Part III of the Scheme, the investment of the Transferor Company in the Transferee Company as appearing in its books of accounts shall be written off.
- (c) The difference of the above, shall be reduced from Other Equity in the books of the Transferor Company.







### 8.2 Accounting Treatment in the Financial Statements of the Transferee Company

- (a) The transfer of the CLG Business Undertaking shall be accounted for in the books of the Transferee Company using the pooling of interest method in accordance with Appendix C "Business Combinations of entities under common control" of the Indian Accounting Standard (IND- AS) 103- Business Combinations.
- (b) Upon the Scheme becoming effective:
  - (i) The transferred assets, liabilities and identified reserves relating to the CLG Business Undertaking would be recorded at their respective carrying amounts as appearing in Financial Statements of the Transferor Company.
  - (ii) The Transferee Company shall credit its share capital account with the aggregate face value of the equity shares issued to the shareholders of the Transferor Company.
  - (iii) The difference of the above shall be recorded within Other Equity of the Transferee Company.
  - (iv) The Transferee Company shall comply with presentation and disclosure requirements as per IND -AS -103.
- (c) The reserves so recorded under Other Equity shall be available for distribution of dividend to the shareholders and shall be considered as free reserves from the Act perspective.
- (d) With respect to reduction of capital under Part III, the amount of equity share capital and the securities premium shall stand reduced and cancelled and correspondingly adjusted to the retained earnings to the extent available and balance equity share capital shall be transferred to capital reserve.
- 9. TAX

Upon the Scheme becoming effective and with effect from the Appointed Date:

- 9.1 This Scheme complies with the conditions relating to "demerger" as defined under Section 2(19AA), Section 47 and other relevant sections and provisions of the IT Act.
- 9.2 It is clarified that all the taxes and duties payable by the Transferor Company, relating to the CLG Business Undertaking from the Appointed Date, including all advance tax payments, tax deducted at source, tax liabilities or any refund and claims shall, for all purposes be treated as advance tax payments, tax deducted at source, tax liabilities or refunds and claims of the Transferee Company, notwithstanding that the certificates, challans or other documents for payments of such taxes are in the name of the Transferor Company.
- 9.3 Without prejudice to the generality of Clause 9.2 above, any input tax credits which are unutilized as on the date of filing of prescribed returns/form for transfer of credit to the Transferee Company under Central Goods and Services Tax Act read with Central Goods and Services Tax rules therein shall be apportioned in accordance with relevant regulation, circulars, guidance provided for the same.







- 9.4 In addition, all deduction otherwise admissible to the Transferor Company in relation to the CLG Business Undertaking including payment admissible on actual payment or on deduction of appropriate taxes or on payment of tax deducted at source shall be eligible for deduction to the Transferee Company upon fulfilment of the applicable conditions under the Applicable Law.
- 9.5 Tax assessment proceedings/appeals of whatsoever nature by or against the Transferor Company relating to the CLG Business Undertaking, if any, pending and/or arising at the Appointed Date, shall be continued and/or enforced until the Effective Date as desired by the Transferee Company. As and from the Effective Date, the tax proceedings/ appeals shall be continued and enforced by or against the Transferee Company relating to the CLG Business Undertaking in the same manner and to the same extent as would or might have been continued and enforced by or against the Transferee Company. Further, the aforementioned proceedings shall not abate or be discontinued nor be in any way prejudicially affected by reason of the transfer and vesting of the CLG Business Undertaking into the Transferee Company or anything contained in the Scheme.
- 9.6 With effect from the Appointed Date, Transferor Company and the Transferee Company are expressly permitted to prepare and/or revise, as the case may be, their Financial Statements and returns along with the prescribed forms, filings and annexure and related tax payment certificates under the Income Tax Act, 1961, Goods and Services Tax and other tax laws, if required, to give effect to provisions of the Scheme, and to claim refunds and advance tax credits in relation to the CLG Business Undertaking as may be required consequent to the implementation of the Scheme, and all tax compliances under Applicable Laws by the Transferor Company in relation to the CLG Business Undertaking shall be deemed to have been undertaken by the Transferee Company.









#### 10. DIVIDENDS

- 10.1 The Transferor Company and the Transferee Company shall be entitled to declare and make a distribution/ pay dividends, whether interim or final and/or issue bonus shares to their respective shareholders prior to the Effective Date, in accordance with Applicable Law. Any declaration of dividend or other distribution of capital or income by the Transferor Company and the Transferee Company shall be consistent with their respective dividend policies and past practices.
- 10.2 It is clarified that the aforesaid provisions in respect of the declaration of dividends (whether interim or final) are enabling provisions and shall not be deemed to confer any right on any shareholder of the Transferor Company and the Transferee Company, as the case may be, to demand or claim or be entitled to any dividends which, subject to the provisions of the Act, shall be entirely at the discretion of the Board of the Transferor Company and the Transferee Company, as the case may be, and subject to approval, if required, of the shareholders of the relevant company.

#### 11. APPLICATION TO NCLT

- 11.1 The Transferor Company and the Transferee Company shall, with all reasonable dispatch, make respective applications to the NCLT and or applicable authority, under Sections 230 to 232 of the Act, seeking order for dispensing with or for convening, holding and/or conducting of the meetings of the classes of their respective members and creditors (secured and unsecured) as per the requirements of the Act.
- 11.2 The Transferor Company and the Transferee Company, as the case may be, shall be entitled, pending the sanction of this Scheme, to apply to the appropriate authorities, as required, under any Applicable Law for such consents and approvals which may be required to own/ transfer the assets and/or liabilities of the CLG Business Undertaking.

### 12. CONDITIONALITY OF THE SCHEME

This Scheme is and shall be conditional upon and subject to:

- (a) The approval by the requisite majorities of the classes of persons, including shareholders, creditors of the Transferor Company and the Transferee Company as may be directed by the NCLT under Sections 230- 232 of the Act;
- (b) The sanctioning of this Scheme by the NCLT, whether with any modifications or amendments as NCLT may deem fit or otherwise;
- (c) The filing of the certified copies of the orders of the NCLT with the Registrar of Companies, National Capital Territory of Delhi and Haryana, by the Transferor Company and the Transferee Company, as the case may be; and
- (d) Any other sanctions and orders as may be directed by the NCLT in respect of the Scheme.

### 13. MODIFICATION OR AMENDMENTS TO THE SCHEME







- 13.1 Each of the Transferor Company and the Transferee Company (acting through their respective Boards of Directors) may assent to any modifications or amendments to this Scheme, which the NCLT and/or any other authorities may deem fit to direct or impose or which may otherwise be considered necessary or desirable for settling any question or doubt or difficulty that may arise for implementing and/or carrying out this Scheme. Each of the Transferor Company and the Transferee Company (acting through its respective Boards of Directors) be and is hereby authorized to take such steps and do all acts, deeds and things as may be necessary, desirable or proper to give effect to this Scheme and to resolve any doubts, difficulties or questions, whether by reason of any order of the NCLT or of any directive or order of any other authorities or otherwise howsoever arising out of, under or by virtue of this Scheme and/or any matters concerning or connected therewith.
- 13.2 If any part or clause of this Scheme hereof is invalid, ruled illegal by any court of competent jurisdiction, or unenforceable under present or future laws, then it is the intention of the Transferor Company and the Transferee Company that such part shall be severable from the remainder of the Scheme, and the Scheme shall not be affected thereby, unless the deletion of such part shall cause this Scheme to become materially adverse to the Transferor Company and/or the Transferee Company, in which case the Transferor Company and the Transferee Company shall attempt to bring about a modification in the Scheme, as will best preserve for the Transferor Company and the Transferee Company, the benefits and obligations of the Scheme, including but not limited to such part.

#### 14. WITHDRAWAL OF THE SCHEME

Subject to the approval of the NCLT or any other competent authority, if required, the Board of Directors of the Transferee Company and the Transferor Company shall be entitled to revoke, cancel, withdraw and declare this Scherme of no effect at any stage if, (a) any of the conditions that may be imposed by the NCLT or other authorities which the Transferor Company and the Transferee Company may find unacceptable for any reason; or (b) they are of view that the coming into effect of the Scherme could have adverse implications on the Transferee Company and/or the Transferor Company.

### 15. EFFECT OF NON-RECEIPT OF APPROVALS

- 15.1 In the event that, (a) the Scheme is not sanctioned by the NCLT; (b) subject to Clause 15.2 below, any consents, approvals, permissions, resolutions, agreements, sanctions or conditions enumerated in the Scheme are not obtained or complied with; (c) the Scheme is revoked, canceled or withdrawn in accordance with Clause 14 above; or (d) for any other reason, the Scheme cannot be implemented, the Scheme shall become null and void, and the Transferor Company shall bear the costs, charges and expenses in connection with the Scheme unless otherwise mutually agreed between the Transferor Company and Transferee Company.
- 15.2 The non receipt of any sanctions or approvals for a particular asset or liability forming part of the CLG Business Undertaking getting transferred pursuant to this Scheme, shall not affect the effectiveness of the respective section of the Scheme, if the Boards of Directors of the Transferor Company and/or the Transferee Company so decide. In the event of non receipt of approval of any lender / creditor for the transfer of any liability, then at the option of the Boards of Directors of the Transferee Company, it may issue a security / recognize a liability in favour of the Transferee Company on the same terms. The transfer of such asset or liability shall become effective from the Appointed Date as and when the said requisite approvals are received or aforesaid liability being recognized / security being issued and the provisions of the Scheme shall apply appropriately to the said transfer / issue / recognition.



31 |Page Lim Ugram



### 16. COSTS, CHARGES & EXPENSES

- 16.1 Except as otherwise expressly provided in the Scheme:
  - (a) all the costs, charges and expenses in connection with the Scheme till the Appointed Date, shall be borne by the Transferor Company; and
  - (b) all the costs, charges and expenses in connection with the Scheme from the Appointed Date and until the Effective Date, shall be borne equally by the Transferor Company and Transferee Company.
- 16.2 Upon the Scheme becoming effective, the Transferor Company and the Transferee Company shall bear their own costs, charges and expenses in connection with the Scheme after the Effective Date. The stamp duty, if any, in relation to the Scheme shall be borne by the Transferee Company.
- 16.3 Upon the Scheme becoming effective, all taxes including duties, levies and all other expenses, if any (save as expressly otherwise agreed) of the Transferor Company pertaining to the CLG Business Undertaking and the Transferee Company arising out of or incurred in connection with and implementing this Scheme and matters incidental thereto shall be borne by the Transferee Company.

### 17. COMPLIANCE WITH APPLICABLE LAWS

- 17.1 The Transferor Company and the Transferee Company undertake to comply with all the Applicable Laws (including all applicable compliances required by SEBI and the Stock Exchanges), including making the requisite intimations and disclosures to any statutory or regulatory authority and obtaining the requisite consent, approval or permission of the appropriate authorities or any other statutory or regulatory authority (including without limitation, and if required, the Central Government, the Reserve Bank of India, SEBI, Stock Exchanges), which by Applicable Law may be required for the implementation of this Scheme or which by Applicable Law may be required in relation to any matters connected with this Scheme.
- 17.2 Since the Transferor Company is a listed company, this Scheme is subject to the compliances of the applicable requirements under the SEBI LODR, as amended from time to time, SEBI Circular and all other statutory directives of SEBI, as applicable.





32 | Page



### SCHEDULE I

### List of Subsidiaries outside India

S. No.	Subsidiary	Jurisdiction	Number of shares/Percentage of shareholding
1.	NIIT (USA) Inc., USA	U.S.A.	10,662,113 (100%)
2.	NIIT Limited, U.K.	U.K.	155,000 (100%)
3.	NIIT (Ireland) Limited	Ireland	4,150,000 (100%)
4.	NIIT Malaysia Sdn. Bhd.	Malaysia	5,541,000 (100%)
5.	NIIT West Africa Limited	Nigeria	10,000,000 (100%)







### SCHEDULE II

### List of Step-Down Subsidiaries

S.No.	Name of subsidiary	Jurisdiction	Number of shares/Percentage of shareholding
1.	Eagle Training Spain, S.L.	USA	3,630 (100%)
2.	Stackroute Learning Inc.	USA	1,500,000 (100%)
3.	NIIT Learning Solutions (Canada) Limited	Canada	9,197,260 (100%)







### SCHEDULE III

### List of Intellectual Property being transferred to the Transferee Company as part of the CLG Business Undertaking

### A. COPYRIGHTS

S.No.	Title	Caurse Code	Application Date	Diary No.	Acknowledgement Date	Certificate Na.	Date of Certificate	Status
1	WORKFLOW AUTOMATION	M970576		F31- 216/98CD		L-17339/98	15-May- 1998	Registere
3	WIDE AREA NETWORK AND INTERNET WORKING	Software	29-Aug-2003	284/2003- CO/SW	29-Aug-2003	5W- 1567/2004	15-Apr- 2004	Registere
2	COMPUTER AIDED DRAFTING FOR ARCHITECTURE	Software	29-Aug-2003	285/2003- CO/SW	29-Aug-2003	5W- 1568/2004	15-Apr- 2004	Registere
*	VISUALIZATION	Software	29-Aug-2003	286/2003- CO/SW	29-Aug-2003	5W- 1569/2004	15-Apr- 2004	Registero
5	FOUNDATIONS OF MODELING FOR ENGINEERING GRAPHICS	Software	29-Aug-2003	287/2003- CO/SW	29-Aug-2003	SW- 1570/2004	15-Apr- 2004	Registered
	TRODUCTION TO DIFFERENTIAL AND INTERGRAL CALCULUS	Software	29-Aug-2003	288/2003- CO/SW	29-Aug-3003	SW- 1571/2004	15-Apr- 2004	Registeres
1	ELECTRONIC DEVICES	Software	29-Aug-2003	289/2003- CO/SW	29-Aug-2003	5W-	15-Apr-	Registeres
•	DIGITAL ELECTRONICS	Software	29-Aug-2003	290-2003- CO/SW	29-Aug-2003	1572/2004 SW- 1573/2004	2004 15-Apr- 2004	Registerer
<u>.</u>	ELECTRONIC COMMUNICATIONS	Software	29-Aug-2003	291/2003- CO/SW	29-Aug-2003	SW- 1574/2004	15-Apt- 2004	Registered
10	PROGRAMMING AND GUP APPLICATIONS	Software	29-Aug-2003	292/2003- CO/SW	29-Aug-2003	SW- 1575/2004	15-Apr- 2004	Registeres
ų	USER AUTHENTICATION SYSTEMS & RSOLE-BASED SECURITY	Software	29-Aug-2003	293/2003- CO/SW	29-Aug-2003	5W- 1576/2004	15-Apr- 2004	Registere
12	ADVANCED SWITCHING AND MANAGEMENT	Software	29-Aug-2003	294/2003- CO/SW	29-Aug-2003	SW- 1577/2004	15-Apr- 2004	Registere
13	MODERN WIRELESS COMMUNICATION	Software	29-Aug-2003	295/2003- CO/SW	29-Aug-2003	SW- 1576/2004	15-Apr- 2004	Registeres
14	PHYSICAL AND COMPUTER-AIDED 3CD MODELING	Sathware	29-Aug-2003	296/2003- CO/SW	28-Aug-2003	SW- 1579/2004	15-Apr- 2004	Registered
15	AC ELECTRONICS	Suffwate	29-Aug-2003	297/2003- CO/SW	29-Aug-2003	SW- 1580/2004	15-Apr- 2004	Registers
16	NETWORKING CONCEPTS	Software	29-Aug-2003	298/2003- CD/SW	29-Aug-2003	SW- 1581/2004	15-Apr- 2004	Registered
17	AUDITING E-COMMERCE SYSTEMS & IT INFRASTRUCTURE	Software	29-Aug-2003	299/2003- CO/SW	28-Aug-2003	SW- 1582/2004	15-Apr- 2004	Regimered
11	INTRODUCTORY DIGITAL COMMENICATION SYSTEMS	Software	3-Sep-2003	304/2003- CO/5W	3-Sep-2003	SW- 1587/2004	21-Apr- 2004	Registered
19	INTRODUCTORY ELECTRONIC CIRCUIT DESIGN	Software	3-Sep-2003	305/2003- CO/SW	3-Sep-2003	SW- 1588-2004	21-Apr- 2004	Registered
20	OPERATING SYSTEMS	Software	3-Sep-2003	306/2003- CQ/SW	3-Sep-2003	5W- 1589/2004	21-Apr-	Registered
21	LINUX OPERATING SYSTEM	Softwate	3-Sep-2003	307/2003- CO/SW	3-5ep-2003	SW- 1590/2004	2004 21-Apr- 2004	Registered
22	DC ELECTRONICS	Software	3-Sep-2003	308/2903- CO/5W	3-Sep-2003	SW- 1591/2004	2004 31-Apr- 2004	Registered
23	COMPUTER NUMERICAL CONTROL	Software	3-Sep-2003	309/2003- CO/SW	3-5ep-2003	5W- 1592/2004	21-Apr- 2004	Registered
34	NUMERICAL METHODS	Software	3-Sep-2003	310/2003- CO/SW	3-Sep-2003	SW- 1593/2004	21-Apr- 2904	Registered
25	APPLIED DATABASE DEVELOPMENT	Software	3-Sep-2003	311/2003- CO/SW	3-Sep-2003	SW- 1594/2004	21-Apr- 2004	Registered
26	INTRODUCTION TO GAMING TECHNOLOGY	Software	3-Sep-2003	312/2003- CO/5W	3-Sep-2003	5W- 1596/2004	21-Apr- 2004	Registered
27	MANAGING GAME DEVELOPMENT	Software	3-Sep-2003	313/2003- CO/SW	3-Sep-200)	SW- 1597/2004	21-Apr- 2004	Registered







S.No.	Title	Course Code	Application Date	Diary No.	Acknowledgement Date	Certificate No.	Date of Certificate	Status
28	CARRY ON WRITING	Software	3-Sep-2003	314/2003- CO/SW	3-Sep-2003	5W- 1595/2004	21-Apr- 2004	Registerer
29	ADVANCED CIRCUIT ANALYSIS 1	Sóftware	3-Sep-2003	315/2003- CO/SW	3-Sep-2003	SW- 1598/2004	21-Apr- 2004	Registered
30	ADVANCED CIRCUIT ANALYSIS II	Software	2-Feb-2005	22/2005- CO/SW	7-Feb-2005	SW- 2220/2005	12-May- 2005	Registered
31	ADVANCED JAVA 1	Software	2-Feb-2005	23/2005- CO/SW	7-Feb-2005	SW- 2221/2005	12-May-	Registered
32	ADVANCED JAVA II	Software	2-Feb-2005	24/2005- CO/SW	7-Feb-2005	SW- 2222/2005	2005 12-May-	Registere
33	ALGORITHM ANALYSIS & DESIGN	Software	2-Feb-2005	25/2005- CO/SW	7-Feb-2005	SW- 2223/2005	2005 12-May-	Registere
34	IROADCAST GRAPHICS	Software	2-Feb-2005	26/2005- CO/SW	7-Feb-2005	SW- 2224/2005	2005 12-May- 2005	Registere
35	BUSINESS DATABASE ADMINISTRATION	Software	2-Feb-2005	27/2005- CO/SW	3-Feb-2005	5W- 2225/2005	12-May- 2005	Registere
36	COMPUTER MODELING FOR ARCHITECTURE	Software	2-Feb-2005	28/2005- CO/SW	T-Feb-2005	5W- 2226/2005	12-May- 2005	Registere
37	COMPUTER ORGANISATION & ASSEMBLY LANGUAGE	Software	31-Jan-2005	29/2005- CD/SW	7-Fe8-2005			Applied fo
38	CREATIVE WRITING AND STORYBOARDING FOR GAMES	Software	31-Jan-2005	30/2005- CO/SW	7-Feb-2001			Applied for
39	DATABASE DESIGN & DEVELOPMENT	Softwate	31-Jan-2005	31/2005- CO/SW	7-Feb-2005			Applied fo
40	DIGITAL COMMUNICATION SYSTEMS II	Sedware	31-Jan-2005	32/2005- CO/SW	7-Feb-2005			Applied fo
41	ELECTRONIC CIRCUIT DESIGN II	Software	31-Jan-2005	33/2005- CO/SW	7-Feb-2005			Applied fo
42	GAME DESIGN PROCESS	Software	31-Jan-2005	34/2005- CO/SW	7-Feb-2009			Applied fo
43	GAME DESIGN STATEGIES	Software	31-Jan-2005	15/2005- CO/SW	7-Feb-2005			Applied St
44	INTRODUCTION TO ANIMATION	Sellware	31-Jan-2005	36/2005- CO/SW	7-Feb-2005			Applied for
45	INTROCUCTION TO C# PROGRAMMING	Software	2-Feb-2005	37/2005- CO/SW	7-Feb-3005	5W- 2210/2005	12-May- 2005	Registered
46	INTRODUCTION TO V8.NET	Software	2-Feb-2005	38/2005- CO/SW	7-Feb-2005	\$W- 2211/2005	12-May- 2005	Registered
47	LEADERSHIP IN DYNAMIC INFORMATION AGE	Software	2-Feb-2005	39/2005- CO/SW	7-Feb-3005	SW- 2212/2005	12-May- 2005	Registered
48	LEARNING DATA STRUCTURES USING C++	Software	2-Feb-2005	40/2005- CO/SW	7-Feb-2005	SW- 2213/2005	12-May- 2005	Registered
49	LINUX SYSTEM ADMINISTRATION	Software	2-Feb-2005	41/2005- CO/SW	7-Feb-2005	SW- 2214/2005	12-May- 2005	Registered
50	MANAGERIAL ECONOMICS	Software	2-Feb-2005	42/2005- CO/SW	7-Feb-2005	SW- 2215/2005	12-May- 2005	Registered
51	MANAGING BUSINESS INFORMITION SYSTEMS	Software	3-Feb-2005	43/2005- CD/SW	7-Feb-2005	5W- 2216/2005	12-May- 2005	Registered
52	MODELING FOR ENGINEERING GRAPHICS	Software	2-Feb-2005	44/2005- CO/SW	7-Feb-2005	5W- 2217/2005	12-May- 2005	Registered
53	PHYSICS	Software	2-Feb-2005	45/2005- CO/SW	7-Feb-2005	SW- 2218/2005	12-May- 2005	Registered
54	FIFYSICS OF ANIMATION	Software	2-Feb-2005	46/2005- CO/SW	7-Feb-2005	SW- 2219/2005	12-May- 2005	Registered
55	PROCESS CONTROL CIRCUITS	Software	31-Jan-2005	47/2005- CO/SW	7-Feb-2005			Applied for
36	PROFESSIONAL PROCEDURES AND PORTFOLIO DEVELOPMENT	Software	31-Jan-2005	48/2005- CO/SW	7-Feb-2005			Applied fo
57	PROGRAMMIING IN ASP.NET	Software	31-Jan-2005	50/2005- CO/SW	7-Feb-2005			Applied for
18	PROGRAMMING NET FRAMEWORK WITH VB.NET AND C#	Software	31-Jan-2005	\$1/2005- CO/SW	7-Feb-2005			Applied Sa
59	SECUARING LINUX PLATFORMS AND APPLICATIONS	Software	31-Jan-2005	\$2/2005- CO/SW	7-Feb-2005			Applied for
60	SECURING WINDOWS PLATFORMS & APPLICATIONS	Software	31-Jan-2005	53-2005- CO/SW	7-Feb-2005			Applied for
61	SOFTWARE REQUIRIMENTS ANALYSIS & DESIGN	Software	31-Jan-2005	54/2005- CO/SW	7-Feb-2005			Applied for

36 | Page







S.No.	Title	Course Code	Application Date	Diary No.	Acknowledgement Date	Certificate No.	Dute of Certificate	Status
62	STRATEGIES FOR TECHNICAL PROFESSIONALS	Software	31-Jan-2005	55/2003- CO/SW	7-Feb-2005			Applied fo
63	STRUCTURED PROGRAMMING	Software	31-Jan-2005	56/2003- CO/SW	7-Feb-2005			Applied fo
64	SYSTEM ANALYSIS	Software	31-Jan-2005	57/2005- CO/SW	7-Feb-2005			Applied fo
65	SYSTEM ANALYSIS FOR SOFTWARE ENGENEERS	Software	2-Feb-2005	58/2005- CO/SW	7-Feb-2005	SW- 2200/2005	12-May- 2005	Registerp
66	SYSTEM FORENSCIS INVESTIGATION & RESPONSE	Software	2-Feb-2005	59/2005- CO/SW	7-Fyb-2005	\$W- 2201/2005	12-May- 2005	Registered
67	TEAM PRODUCT DEVELOPMENT	Suffware	2-Feb-2005	60/2005- CO/SW	7-Feb-2005	5W- 2202/2005	12-May- 2005	Registered
68	UNIX OPERATING SYSTEMS	Software	2-Feb-2003	61/2005- CO/SW	1-Feb-2005	5W- 2203/2005	12-May- 2005	Registered
69	VOICE AND DATA INTEGRATION	Software	2-Feb-2005	62/2005- CG/SW	7-Feb-2005	5W- 2204/2005	12-May- 2005	Registered
70	WEB TECHNOLOGY	Software	2-Feb-2005	63/2005- CO/SW	7-549-2005	5W- 2205/2005	12-May- 2005	Registered
71	ATLAS	Literaty	25-May-2009	4525/09- COL	1-Jun-2009	L- 35624/2010	2005 22-Mar- 2010	Registered
72	ACCELARATE	Literary	25-May-2009	4526/09- CO/L	1-Jun-2009	13624-2010 L- 35625/2010	2010 22-Mar- 2010	Registered
72	LITMUS RECRUITMENT PORTAL	Literary	25-May-2099	4527/09- CD/L	1-Jun-2009	L= 33626/2010	2010 22-Mar- 2010	Registered
74	PROPEL-TRAINING MANAGEMENT TOOL	Literary	25-May-2009	4528.09- CO1.	1-Jun-2009	L- 35627/2010	2010 22-Mar- 2010	Registered
75	TRAINING ADMINISTRATION ENHANCEMENT TOOL	Literary	25-May-2009	4329-09- COL	1-Jun-2009	L- 35628/2010	22-Mar- 2016	Registered
76	FINANCIAL AUTOMATION TOOL	Literary	25-May-2009	4530.09- COL	1-Jun-2069	L- 35629/2010	22-Mar- 2010	Registered
77	FLASH PLAYBOOK TEMPLATS	Literaty	25-May-2009	4531/09- CO/L	1-Jun-3009	L- 35630/2010	22-Mar- 2010	Registered
78	PRAMATI 5.0	Literary	25-May-2009	4532/09- CO/L	1-Jun-2009	15631/2010	22-Mat- 2010	Registered
79	CLICKS UI TOOL UPGRADE	Literary	25-May-2009	4533/09- CO/L	1-Jun-2009	L- 35632/2010	22-Mar- 2010	Registered
80	INDIVIDUAL AS A BATCH - TRAINING PLATFORM - MODULE 1	Literary	25-May-3099	4534/09- CO/L	1-Jun-2009	L- 35633/2010	22-Mar- 2010	Registered
81 -	INDIVIDUAL AS A BATCH - TRAINING PLATFORM - MODULE II	Literary	25-May-2009	4535.09- CO/L	1-Jun-2009	15634/2010	22-Mat- 2010	Registered
12	RELATIONAL DATABASE DESIGN	Literary	25-May-2009	4536/09- COL	1-Jun-2009	L- 35635/2010	22-Mar- 2010	Registered
13	UNIX & LINUX FUNDAMENTALS	Literaty	25-May-2009	4537,09- COL	1-Jun-2009	L- 35636/2010	22-Mat- 2010	Registered
54	PERL CGI	Literary	23-May-2099	4538/09- CO/L	1-Jun-2009	L- 35637/2010	22-Mar-	Registered
85	UNIX ADVANCED	Literary	25-May-2009	4539/09- CO/L	1-Jun-2009	L= 35638/2010	2010 22-Mar- 2010	Registered
10	AGILE PROJECT MANAGEMENT	Literary	25-May-2009	4545/09. CO1.	1-hun-2009	L- 35601/2010	22-Mar- 2010	Registered
17	SHELL SCRIPTING IN UNIX	Literary	25-May-2009	4541.09- CO-L	1-Jun-2009	1- 35602/2010	22-Mar- 2010	Registered
IA .	FLASH AND DREAMWEAVER	Literaty	26-May-2009	4462/05- CO/L	28-May-2009	L- 36000/2010	23-Aug- 2010	Registered
	HOSTING INTERNAP	Literary	22-Apt-2010	4900/16/C 0/L	29-Apr-2010	L- 19077/2011	20-Sep- 2011	Registered
0	RICH MEDIA	Literary	22-Apr-2010	4899/16/C 0/L	24-Apr-2016	L- 3/9075/2011	20-Sep- 2011	Registered
1	PROJECT PRACTICE PROGRAM	Litetary	30-Apt-2010	3715/10- CO/L	7-May-2010	L- 39151/2011	13-Oct- 2011	Regutered
2	STQA(SOFTWARE TESTING AND QUALITY ASSURANCE)	Literary	30-Apr-2010	5752/10- CD/L	7-May-2010	L- 39458/2011	24-Nov- 2011	Registered
	CONTENT ENGINE OPTIMIZATION	Literary	20-Oct-2010	12017/10- COL	2-Save-2010	45572/2013	11-Jan- 2013	Registered
	ONLINE WORK AND HOSTING MANAGEMENT	Literary	20-Oct-2018	12018/10- COL	2-Sav-2018	45581/2013	11-Jan- 2013	Registered
18	MTS	Linemy	26-Aug-2011	10294/201 FCOL	1-5ep-2011			Applied for







K.No.	Title	Course Code	Application Date	Diary No.	Asknewledgement Date	Certificate No.	Date of Certificate	Status
46	TOOLKIT SOURCE	Literary	22-Sep-2011	11577/201 1/CO1L	28-Sep-2011	48219/2013	9-Apr-2013	Registered
97	Training Admin Product Development	Literary	16-Jul-2012	9100/2012 -CO/L	18-341-2012			Applied fo
98	Creating, Querying & Managing Database using MySQL - SEZ	Literary	8-Mar-13	3044/2013 -CO/L	14-Mar-13	L- 54543/2013	26-Sep- 2013	Registere
99	Data Centric Application Development Using ADO NET - SE2	Literary	8-Mar-13	3048/2013 -CO4L	14-Mar-13	L- \$4537/2013	26-Sep- 2013	Registere
100	WEB Page Authoring (WPA) - SEZ	Literary	8-Mar-13	3049/2013 -CO/L	14-Mar-13	L- 54536/2013	26-Sep- 2013	Registere
101	Symphony - Program and Project Management Software	Literary	31-Mar-17	5534/2017 -CO/SW	31-Mat-17	5W- 9350/2017	28-Aug- 2017	Registere
102	QA Automation Tool	Literary	31-Mar-17	5536/2017 -CO/SW	31-Mar-17	5W- 9349/2017	28-Aug- 2017	Registere
185	LT Tool	Literary	11-May-17	7555/2017 -COL	11-May-17			Applied fo
104	IDC Teel	Literary	12-Mig-17	7576/2017 -COL	12-May-17			Applied fo
105	MS Tool	Literary	12-Maj-17	7574/2017 -COL	12-May-17			Applied fe
106	EASE	Literary	12-344-17	10525/201 7-CO/5W	12-341-17	5W- 9459/2017	22-Sep- 2017	Registern
107	Onboarding Platform	Software	14-Dec-18	17370/201 8-CO/SW	14-Dec-18	SW- 12139/2019	25-Jun- 2019	Registered
108	Learning experience Transformation Platform	Software	9-341-19	10898/201 9-CO/SW	15-5ul-19	SW- 12816/2019	2-Sep-2019	Registered
199	Customer experience Transformation Platform	Suffware	1-Feb-20	2004/2020 -CO/SW	1-Feb-20	SW- 13366/2020	18-Mar- 2020	Registerer
110	F2H : Platform and Automation	Literary	20-Mar-20	7362/2020 -CO/SW	4-3un-20	5W- 13629/2020	34-Aug- 2020	Registered
m.	Sales Enablement Platform	Software	12-Nov-20	18335/202 9-CO/SW	12-Nov-20	SW- 14221/2021	23-Feb- 3021	Registered

### **B. TRADEMARKS**

S. Ne.	Particular	Class	Filing Date	Trademark No.	Valid From	Valid To	Status
.t.	NIT LITMUS	-41	9-Oct-2006	1494851	9-041-2006	8-Out-2026	Registered
2.	NIT LITMUS	42	9-Oct-2006	1494852	9-001-2006	8-Oct-2026	Registered







### To the Members of NIIT Limited

### Report on the Audit of the Standalone Financial Statements

### Opinion

We have audited the accompanying standalone financial statements of NIIT Limited ("the Company"), which comprise the Balance sheet as at March 31, 2022, the Statement of Profit and Loss, including the statement of Other Comprehensive Income, the Cash Flow Statement and the Statement of Changes in Equity for the year then ended, and notes to the standalone financial statements, including a summary of significant accounting policies and other explanatory information.

In our opinion and to the best of our information and according to the explanations given to us, the aforesaid standalone financial statements give the information required by the Companies Act, 2013, as amended ("the Act") in the manner so required and give a true and fair view in conformity with the accounting principles generally accepted in India, of the state of affairs of the Company as at March 31, 2022, its profit including other comprehensive loss, its cash flows and the changes in equity for the year ended on that date.

### Basis for Opinion

We conducted our audit of the standalone financial statements in accordance with the Standards on Auditing (SAs), as specified under section 143(10) of the Act. Our responsibilities under those Standards are further described in the 'Auditor's Responsibilities for the Audit of the Standalone Financial Statements' section of our report. We are independent of the Company in accordance with the 'Code of Ethics' issued by the Institute of Chartered Accountants of India together with the ethical requirements that are relevant to our audit of the financial statements under the provisions of the Act and the Rules thereunder, and we have fulfilled our other ethical responsibilities in accordance with these requirements and the Code of Ethics. We believe that the audit evidence we have obtained is sufficient and appropriate to provide a basis for our audit opinion on the standalone financial statements.

### Key Audit Matters

Key audit matters are those matters that, in our professional judgment, were of most significance in our audit of the standalone financial statements for the financial year ended March 31, 2022. These matters were addressed in the context of our audit of the standalone financial statements as a whole, and in forming our opinion thereon, and we do not provide a separate opinion on these matters. For each matter below, our description of how our audit addressed the matter is provided in that context.

We have determined the matters described below to be the key audit matters to be communicated in our report. We have fulfilled the responsibilities described in the Auditor's responsibilities for the audit of the standalone financial statements section of our report, including in relation to these matters. Accordingly, our audit included the performance of procedures designed to respond to our assessment of the risks of material misstatement of the standalone financial statements. The results of our audit procedures, including the procedures, performed to address the matters below, provide the basis for our audit opinion on the accompanying standalone financial statements.



Contd..

Key audit matters	How our audit addressed the key audit matters
	eceivables and unbilled revenue (refer to the summary of and the disclosure in note 8(ii), 8(iii) and 17 of the standalone
The Company derives a significant portion of its revenue from long-term and fixed-price projects. Estimation of effort is a critical estimate to determine revenues for fixed-price contracts. This estimate has a high inherent uncertainty as it requires consideration of the progress of the contract, efforts incurred to date, and efforts required to complete the remaining contract performance obligations. Some of the contracts have complex terms and conditions requiring management analysis, judgement and application of guidance for appropriate recognition of revenue and the corresponding balances of accounts receivables, unbilled revenues and deferred revenues.	Our audit procedures included the following: We have performed a walkthrough and obtained an understanding of the process and tested the operating effectiveness of key controls associated with the revenue recognition and accounts receivable process. We made enquiries of management and analysed contracts on sample basis to evaluate revenue recognition in accordance with the terms and conditions of the contract. We have: • Assessed the Company's accounting policies relating to revenue recognition;
In consideration of certain key judgements and principles used for the recognition of revenue we have identified this matter to be a key audit matter. Further, the Company has a significant amount of trade receivables and unbilled revenue of Rs. 1,048.38 Mn in the balance sheet. The Company has determined the allowance for the expected credit losses based on historical loss experience adjusted to reflect current and estimated future economic conditions. We focused on this risk as the balances are material and there are significant judgments involved in assessing the recoverability of trade receivables and unbilled revenue for calculating the expected credit losses.	<ul> <li>Checked the revenue recognition from fixed-price contracts by reading the supporting documents including inspection of contracts / statement of work/purchase orders from customers and documents evidencing delivery, on a test check basis;</li> <li>Checked, pre and post-year end, sample of revenue recognized, with the supporting documents;</li> <li>Circulated the confirmations for outstanding trade receivables on sample basis on year-end, and performed alternate procedures for the confirmations not received;</li> <li>We have obtained calculation of estimated efforts budgeted by management and performed a comparative analysis to the actual efforts;</li> <li>Tested the ageing of trade receivables for a sample of invoices;</li> <li>Checked the subsequent collection made from the trade receivables and subsequent billing for unbilled revenue and inquired of management for the reasons for any long outstanding amounts and correspondences with the customers;</li> <li>Checked the calculation of the expected credit loss model, based upon the past trend and forward-looking scenarios and ensured that recognition of the calculation of expected credit loss is in accordance with the provision of Ind AS 109;</li> <li>Tested the adequacy of disclosure given in the Standalone financial statement for compliance with the preparation of the Standalone financial statements;</li> </ul>



Key audit matters	How our audit addressed the key audit matters				
Impairment of investments (refer to the summary of signi 8(i) of the standalone financial statements)	ficant accounting policies in point 2(j) and the disclosure in note				
The Company has a net investment of Rs. 2,269. 36 Mn	Our audit procedures included the following:				
in subsidiaries. Annually, the management assesses the existence of	<ul> <li>Assessed the Company's valuation methodology applied in determining the recoverable amount;</li> </ul>				
impairment indicators for each non-current investment and in case of occurrence, such investments are subjected to an impairment test.	<ul> <li>We have obtained financial statements of subsidiaries from the management and assessed impairment indicators in accordance with Ind AS 36;</li> </ul>				
As at the reporting date, the Company has investments in certain subsidiaries, of which, the management has identified impairment indicators such as net worth erosion and loss in the current year, in respect of certain investments	<ul> <li>Assessed the assumptions used in determining cash flow forecasts, discount rates, expected growth rates and terminal growth rates used;</li> </ul>				
in subsidiaries.	<ul> <li>Assessed historical accuracy of management's budgets and forecasts by comparing them to actual performance;</li> </ul>				
Accordingly, investments have been tested for impairment as at year-end in accordance with Indian Accounting Standard ('Ind AS') 36, "Impairment of Assets".	<ul> <li>Assessed the recoverable value headroom by performing sensitivity testing of key assumptions used;</li> </ul>				
Based on the management's assessment, no impairment provisions has been recorded in the books for the year ended.	<ul> <li>Discussed potential changes in assumptions as compared to previous year / actual performance with management in order to evaluate the inputs and assumptions used in the cash flow forecasts;</li> </ul>				
Accordingly, the determination of indicators of impairment as well as the recoverable amounts of investments in	<ul> <li>Tested the arithmetical accuracy of the models;</li> </ul>				
subsidiaries was considered to be a key audit matter in our audit of the standalone financial statements.	<ul> <li>Checked the disclosure given in the Standalone financial statement for compliance with the Accounting Standards.</li> </ul>				
<b>Impairment of intangible assets</b> (refer to the summary o in note 5(i) of the standalone financial statements)	f significant accounting policies in point $2(q)$ and the disclosure				
Annually, the management assesses the impairment of	Our audit procedures included the following:				
internally generated intangible assets for each cash- generating Unit (CGU) for an impairment test. As at the reporting date, the Company has internally	We assessed the key information used in determining the valuation including the weighted average cost of capital, cash flow forecasts and the implicit growth. We have:				
generated intangible assets (including intangible assets under development) for which management has evaluated	<ul> <li>Assessed the Company's valuation methodology applied in determining the value in use;</li> </ul>				
future economic benefits in accordance with Indian Accounting Standard ('Ind AS') 36, "Impairment of Assets". In consideration of the judgments required in particular	<ul> <li>Inspected and assessed management's most recent forecasts and the underlying assumptions/calculations having considered information on capacity, and expected growth rates from recent industry sources;</li> </ul>				
with reference to the forecast of CGU cash flows and the assumptions used in estimating the value-in-use of these intangible assets, we have identified this matter to be a					
key audit matter.	<ul> <li>Assessed the recoverable value headroom by performing sensitivity testing of key assumptions used;</li> </ul>				
	<ul> <li>Tested the arithmetical accuracy of the models;</li> </ul>				
	<ul> <li>Checked the disclosure given in Standalone financial statement for compliance with the Accounting standards;</li> </ul>				
	<ul> <li>Obtained management's most recent financial results forecasts and liquidity analysis underlying their impairment assessment and tested the integrity of the forecasts, including mathematical accuracy;</li> </ul>				
	<ul> <li>Assessed potential changes in key drivers with management in order to evaluate whether the inputs and assumptions used in the cash flow forecasts were suitable.</li> </ul>				



Contd..

### INDEPENDENT AUDITOR'S REPORT

Key audit matters	How our audit addressed the key audit matters				
<b>Recoverability of deferred tax assets</b> (refer to the summary of significant accounting policies in point 2(g) and disclosure in note 9(i) of the standalone financial statements)					
The Company has recognized deferred tax assets of Rs. 245.13 Mn on timing differences. There is inherent uncertainty involved in forecasting future taxable profits, which determines the extent to which deferred tax assets are recognized. The analysis of the recoverability of such deferred tax assets has been identified as a key audit matter because the assessment process involves judgement regarding the future profitability and the likelihood of the realization of these assets, in particular whether there will be taxable profits in future periods that support the recognition of these assets. There is an inherent uncertainty involved in forecasting future taxable profits, which determines the extent to which deferred tax assets are recognized. We have identified this matter to be a key audit matter.	<ul> <li>Our audit procedures included the following:</li> <li>Checked management's calculation of the Deferred tax assets and the key assumptions used;</li> <li>Evaluated the design and implementation of key controls relating to calculation of deferred tax asset;</li> <li>Checked the basis for estimating projected future profits and evaluated the assumptions used by management in these profit forecasts;</li> <li>Tested the tax adjustments, with the support from tax specialists, which are taken into account to estimate taxable income, applicable tax legislation and the decisions concerning the possibilities of using applicable tax benefits with respect to the Group entities;</li> </ul>				

We have determined that there are no other key audit matters to communicate in our report.

### Other Information

The Company's Board of Directors is responsible for the other information. The other information comprises the information included in the Annual report, but does not include the standalone financial statements and our auditor's report thereon.

Our opinion on the standalone financial statements does not cover the other information and we do not express any form of assurance conclusion thereon.

In connection with our audit of the standalone financial statements, our responsibility is to read the other information identified above when it becomes available and, in doing so, consider whether such other information is materially inconsistent with the financial statements or our knowledge obtained in the audit or otherwise appears to be materially misstated.

### Responsibilities of Management for the Standalone Financial Statements

The Company's Board of Directors is responsible for the matters stated in section 134(5) of the Act with respect to the preparation of these standalone financial statements that give a true and fair view of the financial position, financial performance including other comprehensive loss, cash flows and changes in equity of the Company in accordance with the accounting principles generally accepted in India, including the Indian Accounting Standards (Ind AS) specified under section 133 of the Act read with the Companies (Indian Accounting Standards) Rules, 2015, as amended. This responsibility also includes maintenance of adequate accounting records in accordance with the provisions of the Act for safeguarding of the assets of the Company and for preventing and detecting frauds and other irregularities; selection and application of appropriate accounting policies; making judgments and estimates that are reasonable and prudent; and the design, implementation and maintenance of adequate internal financial controls, that were operating effectively for ensuring the accuracy and completeness of the accounting records, relevant to the preparation and presentation of the standalone financial statements that give a true and fair view and are free from material misstatement, whether due to fraud or error.

In preparing the standalone financial statements, management is responsible for assessing the Company's ability to continue as a going concern, disclosing, as applicable, matters related to going concern and using the going concern basis of accounting unless management either intends to liquidate the Company or to cease operations or has no realistic alternative but to do so.

Those Board of Directors are also responsible for overseeing the Company's financial reporting process.



### Auditor's Responsibilities for the Audit of the Standalone Financial Statements

Our objectives are to obtain reasonable assurance about whether the standalone financial statements as a whole are free from material misstatement, whether due to fraud or error, and to issue an auditor's report that includes our opinion. Reasonable assurance is a high level of assurance but is not a guarantee that an audit conducted in accordance with SAs will always detect a material misstatement when it exists. Misstatements can arise from fraud or error and are considered material if, individually or in the aggregate, they could reasonably be expected to influence the economic decisions of users taken on the basis of these standalone financial statements.

As part of an audit in accordance with SAs, we exercise professional judgment and maintain professional skepticism throughout the audit. We also:

- Identify and assess the risks of material misstatement of the standalone financial statements, whether due to fraud or
  error, design and perform audit procedures responsive to those risks, and obtain audit evidence that is sufficient and
  appropriate to provide a basis for our opinion. The risk of not detecting a material misstatement resulting from fraud is
  higher than for one resulting from error, as fraud may involve collusion, forgery, intentional omissions, misrepresentations,
  or the override of internal control.
- Obtain an understanding of internal control relevant to the audit in order to design audit procedures that are appropriate in the circumstances. Under section 143(3)(i) of the Act, we are also responsible for expressing our opinion on whether the Company has adequate internal financial controls with reference to financial statements in place and the operating effectiveness of such controls.
- Evaluate the appropriateness of accounting policies used and the reasonableness of accounting estimates and related disclosures made by management.
- Conclude on the appropriateness of management's use of the going concern basis of accounting and, based on the
  audit evidence obtained, whether a material uncertainty exists related to events or conditions that may cast significant
  doubt on the Company's ability to continue as a going concern. If we conclude that a material uncertainty exists, we
  are required to draw attention in our auditor's report to the related disclosures in the financial statements or, if such
  disclosures are inadequate, to modify our opinion. Our conclusions are based on the audit evidence obtained up to
  the date of our auditor's report. However, future events or conditions may cause the Company to cease to continue as
  a going concern.
- Evaluate the overall presentation, structure and content of the standalone financial statements, including the disclosures, and whether the standalone financial statements represent the underlying transactions and events in a manner that achieves fair presentation.

We communicate with those charged with governance regarding, among other matters, the planned scope and timing of the audit and significant audit findings, including any significant deficiencies in internal control that we identify during our audit.

We also provide those charged with governance with a statement that we have complied with relevant ethical requirements regarding independence, and to communicate with them all relationships and other matters that may reasonably be thought to bear on our independence, and where applicable, related safeguards.

From the matters communicated with those charged with governance, we determine those matters that were of most significance in the audit of the standalone financial statements for the financial year ended March 31, 2022 and are therefore the key audit matters. We describe these matters in our auditor's report unless law or regulation precludes public disclosure about the matter or when, in extremely rare circumstances, we determine that a matter should not be communicated in our report because the adverse consequences of doing so would reasonably be expected to outweigh the public interest benefits of such communication.

### Report on Other Legal and Regulatory Requirements

- 1. As required by the Companies (Auditor's Report) Order, 2020 ("the Order"), issued by the Central Government of India in terms of sub-section (11) of section 143 of the Act, we give in the "Annexure 1" a statement on the matters specified in paragraphs 3 and 4 of the Order.
- 2. As required by Section 143(3) of the Act, we report that:
  - (a) We have sought and obtained all the information and explanations which to the best of our knowledge and belief were necessary for the purposes of our audit;
  - (b) In our opinion, proper books of account as required by law have been kept by the Company so far as it appears from our examination of those books;



Contd..

### INDEPENDENT AUDITOR'S REPORT

- (c) The Balance Sheet, the Statement of Profit and Loss including the Statement of Other Comprehensive loss, the Cash Flow Statement and Statement of Changes in Equity dealt with by this Report are in agreement with the books of account;
- (d) In our opinion, the aforesaid standalone financial statements comply with the Accounting Standards specified under Section 133 of the Act, read with Companies (Indian Accounting Standards) Rules, 2015, as amended;
- (e) On the basis of the written representations received from the directors as on March 31, 2022 taken on record by the Board of Directors, none of the directors is disqualified as on March 31, 2022 from being appointed as a director in terms of Section 164 (2) of the Act;
- (f) With respect to the adequacy of the internal financial controls with reference to these standalone financial statements and the operating effectiveness of such controls, refer to our separate Report in "Annexure 2" to this report;
- (g) In our opinion, the managerial remuneration for the year ended March 31, 2022, has been paid/provided by the Company to its directors in accordance with the provisions of section 197 read with Schedule V to the Act;
- (h) With respect to the other matters to be included in the Auditor's Report in accordance with Rule 11 of the Companies (Audit and Auditors) Rules, 2014, as amended in our opinion and to the best of our information and according to the explanations given to us:
  - i. The Company has disclosed the impact of pending litigations on its financial position in its standalone financial statements Refer Note 31 to the standalone financial statements;
  - ii. The Company did not have any long-term contracts including derivative contracts for which there were any material foreseeable losses;
  - iii. There has been no delay in transferring amounts, required to be transferred, to the Investor Education and Protection Fund by the Company;
  - iv. a) The management has represented that, to the best of its knowledge and belief, other than as disclosed in note 38(x) to the standalone financial statements, no funds have been advanced or loaned or invested (either from borrowed funds or share premium or any other sources or kind of funds) by the company to or in any other persons or entities, including foreign entities ("Intermediaries"), with the understanding, whether recorded in writing or otherwise, that the Intermediary shall, whether, directly or indirectly lend or invest in other persons or entities identified in any manner whatsoever by or on behalf of the company ("Ultimate Beneficiaries") or provide any guarantee, security or the like on behalf of the Ultimate Beneficiaries;
    - b) The management has represented that, to the best of its knowledge and belief, other than as disclosed in note 38(xi) to the standalone financial statements, no funds have been received by the company from any persons or entities, including foreign entities ("Funding Parties"), with the understanding, whether recorded in writing or otherwise, that the company shall, whether, directly or indirectly, lend or invest in other persons or entities identified in any manner whatsoever by or on behalf of the Funding Party ("Ultimate Beneficiaries") or provide any guarantee, security or the like on behalf of the Ultimate Beneficiaries; and
    - c) Based on such audit procedures that are considered reasonable and appropriate in the circumstances, nothing has come to the notice that has caused us to believe that the representations under sub-clause (a) and (b) contain any material misstatement.
  - v. The dividend declared or paid during the year by the Company is in compliance with section 123 of the Act.

### For S.R. Batliboi & Associates LLP

Chartered Accountants ICAI Firm Registration Number: 101049W/E300004

per Sanjay Bachchani Partner Membership Number: 400419 UDIN: 22400419AJMVLF6824

Place of Signature: Gurugram Date: May 24, 2022



### ANNEXURE 1 REFERRED TO IN PARAGRAPH UNDER HEADING "REPORT ON OTHER LEGAL AND REGULATORY REQUIREMENTS" OF OUR REPORT OF EVEN DATE

### Re: NIIT Limited ("The Company")

In terms of the information and explanations sought by us and given by the company and the books of account and records examined by us in the normal course of the audit and to the best of our knowledge and belief, we state that:

- i. (a) (A) The Company has maintained proper records showing full particulars, including quantitative details and situation of Property, Plant and Equipment.
  - (B) The Company has maintained proper records showing full particulars of intangible assets.
  - (b) The property, plant and equipment are physically verified by the management according to a phased programme designed to cover all the items over a period of two years which, in our opinion, is reasonable having regard to the size of the Company and nature of its assets. Pursuant to the programme, a portion of property, plant and equipment has been physically verified by the Management during the year and no material discrepancies have been noted on such verification.
  - (c) The title deeds of all the immovable properties (other than properties where the Company is the lessee and the lease agreements are duly executed in favour of the lessee) are held in the name of the Company.
  - (d) The Company has not revalued its Property, Plant and Equipment (including Right of use assets) or intangible assets during the year ended March 31, 2022.
  - (e) There are no proceedings initiated or are pending against the Company for holding any Benami property under the Prohibition of Benami Property Transactions Act, 1988 and rules made thereunder.
- ii. (a) The management has conducted physical verification of inventory at reasonable intervals during the year. In our opinion the coverage and the procedure of such verification by the management is appropriate. No discrepancies of 10% or more in aggregate for each class of inventory were noticed on such physical verification. There was no inventory lying with third parties.
  - (b) As disclosed in note 38 (xii) to the financial statements, the Company has been sanctioned working capital limits in excess of Rs. five crores in aggregate from banks during the year on the basis of security of current assets of the Company. The quarterly returns/statements filed by the Company with such banks are in agreement with the books of accounts of the Company. The Company has not availed working capital limits from financial institutions.
- (a) During the year the Company has not provided loans, advances in the nature of loans, stood guarantee or provided security to companies, firms, Limited Liability Partnerships or any other parties. Accordingly, the requirement to report on clause 3(iii)(a) of the Order is not applicable to the Company.
  - (b) During the year the Company has not provided guarantees, provided security and granted loans and advances in the nature of loans to companies, firms, Limited Liability Partnerships or any other parties. The Company, during the year, has made investment in a subsidiary, the terms and conditions of which are not prejudicial to company interest.
  - (c) The Company has not granted loans and advances in the nature of loans to companies, firms, Limited Liability Partnerships or any other parties. Accordingly, the requirement to report on clause 3(iii)(c) of the Order is not applicable to the Company.
  - (d) The Company has not granted loans or advances in the nature of loans to companies, firms, Limited Liability Partnerships or any other parties. Accordingly, the requirement to report on clause 3(iii)(d) of the Order is not applicable to the Company.
  - (e) There were no loans or advance in the nature of loan granted to companies, firms, Limited Liability Partnerships or any other parties. Accordingly, the requirement to report on clause 3(iii)(e) of the Order is not applicable to the Company.
  - (f) The Company has not granted any loans or advances in the nature of loans, either repayable on demand or without specifying any terms or period of repayment to companies, firms, Limited Liability Partnerships or any other parties. Accordingly, the requirement to report on clause 3(iii)(f) of the Order is not applicable to the Company.
- iv. There are no loans in respect of which provisions of sections 185 of the Act is applicable. Loans, investments, guarantees and security in respect of which provisions of section 186 of the Act is applicable have been complied with by the Company.



### ANNEXURE 1 REFERRED TO IN PARAGRAPH UNDER HEADING "REPORT ON OTHER LEGAL AND REGULATORY REQUIREMENTS" OF OUR REPORT OF EVEN DATE Contd..

- v. The Company has neither accepted any deposits from the public nor accepted any amounts which are deemed to be deposits within the meaning of sections 73 to 76 of the Act and the rules made thereunder, to the extent applicable. Accordingly, the requirement to report on clause 3(v) of the Order is not applicable to the Company.
- vi. We have broadly reviewed the books of account maintained by the Company pursuant to the rules made by the Central Government for the maintenance of cost records under section 148(1) of the Act related to educational services, and are of the opinion that prima facie, the specified accounts and records have been made and maintained. We have not, however, made a detailed examination of the same.
- vii. (a) The Company is regular in depositing with appropriate authorities undisputed statutory dues including goods and services tax, provident fund, employees' state insurance, income tax, sales tax, service tax, duty of customs, value-added tax, cess and other statutory dues applicable to it. The provisions relating to duty of excise are not applicable to the Company. According to the information and explanations given to us and based on audit procedures performed by us, no undisputed amounts payable in respect of these statutory dues were outstanding, at the year-end, for a period of more than six months from the date they became payable.
  - (b) The dues of income tax, work contract tax, sales tax and duty of custom have not been deposited on account of any dispute, are as follows:

Name of the statute	Nature of the dues	Amount (Rs. in Mn)	Period	Forum where the dispute is pending
Andhra Pradesh General Sales Tax Act, 1957	Works Contract tax	31.32	2002 - 2005	Supreme Court of India
Central Sales Tax Act, 1956	Sales tax	44.57*	2005 – 2011	VAT Appellate Tribunal
Income Tax Act, 1961	Income Tax	3.09	AY 2009-10	CIT (Appeals)
Income Tax Act, 1961	Income Tax	14.17	AY 1999 -00 to 2005 - 06	High Court/ Income Tax Appellate Tribunal
Income Tax Act, 1961	Income Tax	15.87	AY 2010 - 11	CIT (A) (Company appeal)
Income Tax Act, 1961	Income Tax	11.37	AY 2011 – 12	CIT (A) (Company appeal)
Customs Act, 1962	Custom duty	4.80	2012 – 13 and 2013 – 14	Director of revenue intelligence

\*This includes amount paid under protest of Rs. 22.22 Mn.

- viii. The Company has not surrendered or disclosed any transaction, previously unrecorded in the books of account, in the tax assessments under the Income Tax Act, 1961 as income during the year. Accordingly, the requirement to report on clause 3(viii) of the Order is not applicable to the Company.
- ix. (a) The Company has not defaulted in repayment of loans or other borrowings or in the payment of interest thereon to any lender.
  - (b) The Company has not been declared a wilful defaulter by any bank or financial institution or government or any government authority.
  - (c) No term loans were raised by the Company during the year. Term loans raised by the Company in previous years were applied for the purpose for which the loans were obtained.
  - (d) On an overall examination of the financial statements of the Company, no funds raised on a short-term basis have been used for long-term purposes by the Company.
  - (e) On an overall examination of the financial statements of the Company, the Company has not taken any funds from any entity or person on account of or to meet the obligations of its subsidiaries.



### ANNEXURE 1 REFERRED TO IN PARAGRAPH UNDER HEADING "REPORT ON OTHER LEGAL AND REGULATORY REQUIREMENTS" OF OUR REPORT OF EVEN DATE Contd..

- (f) The Company has not raised loans during the year on the pledge of securities held in its subsidiaries. Hence, the requirement to report on clause (ix)(f) of the Order is not applicable to the Company.
- x. (a) The Company has not raised any money during the year by way of initial public offer / further public offer (including debt instruments) hence, the requirement to report on clause 3(x)(a) of the Order is not applicable to the Company.
  - (b) The Company has not made any preferential allotment or private placement of shares /fully or partially or optionally convertible debentures during the year under audit and hence, the requirement to report on clause 3(x)(b) of the Order is not applicable to the Company.
- xi. (a) No fraud by the Company or no fraud on the Company has been noticed or reported during the year.
  - (b) During the year, no report under sub-section (12) of section 143 of the Act has been filed by cost auditor/ secretarial auditor or by us in Form ADT – 4 as prescribed under Rule 13 of Companies (Audit and Auditors) Rules, 2014 with the Central Government.
  - (c) As represented to us by the management, there are no whistleblower complaints received by the Company during the year.
- xii. (a) The Company is not a Nidhi Company as per the provisions of the Act. Therefore, the requirement to report on clause 3(xii)(a) of the Order is not applicable to the Company.
  - (b) The Company is not a Nidhi company as per the provisions of the Act. Therefore, the requirement to report on clause 3(xii)(b) of the Order is not applicable to the Company.
  - (c) The Company is not a Nidhi company as per the provisions of the Act. Therefore, the requirement to report on clause 3(xii)(c) of the Order is not applicable to the Company.
- xiii. Transactions with the related parties are in compliance with sections 177 and 188 of the Act where applicable and the details have been disclosed in the notes to the financial statements, as required by the applicable accounting standards.
- xiv. (a) The Company has an internal audit system commensurate with the size and nature of its business.
  - (b) The internal audit reports of the Company issued till the date of the audit report, for the period under audit have been considered by us.
- xv. The Company has not entered into any non-cash transactions with its directors or persons connected with its directors and hence the requirement to report on clause 3(xv) of the Order is not applicable to the Company.
- xvi. (a) The provisions of section 45-IA of the Reserve Bank of India Act, 1934 (2 of 1934) are not applicable to the Company. Accordingly, the requirement to report on clause (xvi)(a) of the Order is not applicable to the Company.
  - (b) The Company has not conducted any Non-Banking Financial or Housing Finance activities without obtaining a valid Certificate of Registration (CoR) from the Reserve Bank of India as per the Reserve Bank of India Act, 1934.
  - (c) The Company is not a Core Investment Company as defined in the regulations made by the Reserve Bank of India. Accordingly, the requirement to report on clause 3(xvi) of the Order is not applicable to the Company.
  - (d) There is no Core Investment Company as a part of the Group, hence, the requirement to report on clause 3(xvi) of the Order is not applicable to the Company.
- xvii. The Company has not incurred cash losses in the current financial year and in the immediately preceding financial year.
- xviii. There has been no resignation of the statutory auditors during the year and accordingly requirement to report on Clause 3(xviii) of the Order is not applicable to the Company.
- xix. On the basis of the financial ratios disclosed in note 38 (viii) to the financial statements, ageing and expected dates of realization of financial assets and payment of financial liabilities, other information accompanying the financial statements, our knowledge of the Board of Directors and management plans and based on our examination of the evidence supporting the assumptions, nothing has come to our attention, which causes us to believe that any material uncertainty exists as on the date of the audit report that Company is not capable of meeting its liabilities existing at the date of the balance sheet as and when they fall due within a period of one year from the balance sheet date. We, however, state that this is not an assurance as to the future viability of the Company. We further state that our reporting



### ANNEXURE 1 REFERRED TO IN PARAGRAPH UNDER HEADING "REPORT ON OTHER LEGAL AND REGULATORY REQUIREMENTS" OF OUR REPORT OF EVEN DATE Contd..

is based on the facts up to the date of the audit report and we neither give any guarantee nor any assurance that all liabilities falling due within a period of one year from the balance sheet date, will get discharged by the Company as and when they fall due.

- xx. (a) In respect of other than ongoing projects, there are no unspent amounts that are required to be transferred to a fund specified in Schedule VII of the Act in compliance with second proviso to sub section 5 of section 135 of the Act. This matter has been disclosed in note 22 to the financial statements.
  - (b) There are no unspent amounts in respect of ongoing projects, that are required to be transferred to a special account in compliance of provision of sub section (6) of section 135 of Act. This matter has been disclosed in note 22 to the financial statements.

### For S.R. Batliboi & Associates LLP

Chartered Accountants ICAI Firm Registration Number: 101049W/E300004

### per Sanjay Bachchani

Partner Membership Number: 400419 UDIN: 22400419AJMVLF6824

Place of Signature: Gurugram Date: May 24, 2022



ANNEXURE - 2 TO THE INDEPENDENT AUDITOR'S REPORT OF EVEN DATE ON THE STANDALONE FINANCIAL STATEMENTS OF NIIT LIMTED

# Report on the Internal Financial Controls under Clause (i) of Sub-section 3 of Section 143 of the Companies Act, 2013 ("the Act")

We have audited the internal financial controls with reference to standalone financial statements of NIIT Limited ("the Company") as of March 31, 2022 in conjunction with our audit of the standalone financial statements of the Company for the year ended on that date.

### Management's Responsibility for Internal Financial Controls

The Company's Management is responsible for establishing and maintaining internal financial controls based on the internal control over financial reporting criteria established by the Company considering the essential components of internal control stated in the Guidance Note on Audit of Internal Financial Controls Over Financial Reporting issued by the Institute of Chartered Accountants of India ("ICAI"). These responsibilities include the design, implementation and maintenance of adequate internal financial controls that were operating effectively for ensuring the orderly and efficient conduct of its business, including adherence to the Company's policies, the safeguarding of its assets, the prevention and detection of frauds and errors, the accuracy and completeness of the accounting records, and the timely preparation of reliable financial information, as required under the Companies Act, 2013.

### Auditor's Responsibility

Our responsibility is to express an opinion on the Company's internal financial controls with reference to these standalone financial statements based on our audit. We conducted our audit in accordance with the Guidance Note on Audit of Internal Financial Controls Over Financial Reporting (the "Guidance Note") and the Standards on Auditing, as specified under section 143(10) of the Act, to the extent applicable to an audit of internal financial controls, both issued by ICAI. Those Standards and the Guidance Note require that we comply with ethical requirements and plan and perform the audit to obtain reasonable assurance about whether adequate internal financial controls with reference to these standalone financial statements was established and maintained and if such controls operated effectively in all material respects.

Our audit involves performing procedures to obtain audit evidence about the adequacy of the internal financial controls with reference to these standalone financial statements and their operating effectiveness. Our audit of internal financial controls with reference to standalone financial statements included obtaining an understanding of internal financial controls with reference to these standalone financial statements, assessing the risk that a material weakness exists, and testing and evaluating the design and operating effectiveness of internal control based on the assessed risk. The procedures selected depend on the auditor's judgement, including the assessment of the risks of material misstatement of the financial statements, whether due to fraud or error.

We believe that the audit evidence we have obtained is sufficient and appropriate to provide a basis for our audit opinion on the Company's internal financial controls with reference to these standalone financial statements.

### Meaning of Internal Financial Controls With Reference to these Standalone Financial Statements

A company's internal financial controls with reference to standalone financial statements is a process designed to provide reasonable assurance regarding the reliability of financial reporting and the preparation of financial statements for external purposes in accordance with generally accepted accounting principles. A company's internal financial controls with reference to standalone financial statements include those policies and procedures that (1) pertain to the maintenance of records that, in reasonable detail, accurately and fairly reflect the transactions and dispositions of the assets of the company; (2) provide reasonable assurance that transactions are recorded as necessary to permit preparation of financial statements in accordance with generally accepted accounting principles, and that receipts and expenditures of the company are being made only in accordance with authorisations of management and directors of the company; and (3) provide reasonable assurance regarding prevention or timely detection of unauthorised acquisition, use, or disposition of the company's assets that could have a material effect on the financial statements.

### Inherent Limitations of Internal Financial Controls With Reference to Standalone Financial Statements

Because of the inherent limitations of internal financial controls with reference to standalone financial statements, including the possibility of collusion or improper management override of controls, material misstatements due to error or fraud may occur and not be detected. Also, projections of any evaluation of the internal financial controls with reference to standalone financial statements to future periods are subject to the risk that the internal financial control with reference to standalone financial statements may become inadequate because of changes in conditions, or that the degree of compliance with the policies or procedures may deteriorate.



### ANNEXURE - 2 TO THE INDEPENDENT AUDITOR'S REPORT OF EVEN DATE ON THE STANDALONE FINANCIAL STATEMENTS OF NIIT LIMTED (Contd...)

### Opinion

In our opinion, the Company has, in all material respects, adequate internal financial controls with reference to standalone financial statements and such internal financial controls with reference to standalone financial statements were operating effectively as at March 31, 2022, based on the internal control over financial reporting criteria established by the Company considering the essential components of internal control stated in the Guidance Note issued by the ICAI.

### For S.R. Batliboi & Associates LLP

Chartered Accountants ICAI Firm Registration Number: 101049W/E300004

per Sanjay Bachchani Partner Membership Number: 400419 UDIN: 22400419AJMVLF6824

Place of Signature: Gurugram Date: May 24, 2022



### STANDALONE BALANCE SHEET

(Amount in Rs. Millions, unless otherwise stated)

			at
	Notes	March 31, 2022	March 31, 202
ASSETS			
Non-current assets		1 (07 (0	1 000 0
Property, plant and equipment	3	1,427.69	1,399.8
nvestment property	4	0.56	0.5
	5(i)	-	18.3
Other intangible assets	5(i)	136.25	169.3
Right-of-use assets	7(ii)	68.88	94.8
ntangible assets under development	6	61.11	16.4
inancial assets	0(1)	0.0/0.0/	1 40/ 0
Investments	8(i)	2,269.36	1,436.9
Other financial assets	8(ii)	44.93	3.6
Deferred tax assets (net)	9(i)	245.13	106.3
ncome tax assets (net)	9(ii)	318.06	394.7
Other non-current assets	10	18.23	0.2
otal non-current assets		4,590.20	3,641.2
Current assets			0.0
nventories	11	-	0.2
inancial assets	0(1)	7 105 1/	0.504.4
Investments	8(i)	7,135.16	8,534.4
Trade receivables	8(iii)	889.90	728.6
Cash and cash equivalents	8(iv)	57.99	57.6
Bank balances other than above	8(v)	940.66	2,941.8
Other financial assets	8(ii)	1,524.07	1,160.4
Other current assets	10	142.97	120.8
iotal current assets TOTAL ASSETS		10,690.75	13,544.0
EQUITY AND LIABILITIES		15,280.95	17,185.3
EQUITY			
Equity share capital	12	267.74	284.7
Other equity	13		
Reserves and surplus	13(i)	13,344.87	15,357.2
Other reserves	13(ii)	8.30	9.6
TOTAL EQUITY	- ()	13,620.91	15,651.6
LIABILITIES			
Non-current liabilities			
inancial liabilities			
Borrowings	14(i)	5.31	
Lease liabilities	7(ii)	58.65	75.2
Other financial liabilities	14(iii)	0.52	0.5
Other non-current liabilities	16	0.79	1.1
Total non-current liabilities		65.27	76.9
Current liabilities			
inancial liabilities			
Borrowings	14(i)	4.86	70.7
Lease liabilities	7(ii)	18.73	26.3
Trade payables	14(ii)		
(a) Total outstanding dues of micro enterprises and small enterprises	( )	33,48	8.1
(b) Total outstanding dues of creditors other than micro enterprises & small enterprises		567.97	515.2
Other financial liabilities	14(iii)	398.80	340.6
Other current liabilities	16	262.72	159.9
Provisions	15	308.21	327.6
ncome tax liabilities (net)	9(ii)		8.2
iotal current liabilities		1,594.77	1,456.8
TOTAL LIABILITIES		1,660.04	1,533.7
TOTAL EQUITY AND LIABILITIES		15,280.95	17,185.3
VIAL EQUIT I AND LIADILITIES			

### For S.R.Batliboi & Associates LLP

For and on behalf of the Board of Directors of NIIT Limited

Chartered Accountants Firm Registration No.: 101049W/E300004

### **Sanjay Bachchani** Partner Membership No. 400419

Place: Gurugram

Date : May 24, 2022

**Rajendra S Pawar** Chairman DIN - 00042516

### Sapnesh Kumar Lalla

Executive Director & Chief Executive Officer DIN - 06808242 Vijay K Thadani Vice-Chairman & Managing Director DIN - 00042527

### Sanjay Mal Chief Financial Officer

Deepak Bansal

Company Secretary

Date : May 24, 2022



### STANDALONE STATEMENT OF PROFIT AND LOSS

### (Amount in Rs. Millions, unless otherwise stated)

		-	Year er	
Continuing and Discontinued Operation	IS	Notes	March 31, 2022	March 31, 202
INCOME			4 453 66	o ( oo o
Revenue from operations		17	4,451.90	3,680.8
Other income		18	1,533.04	1,125.8
Total income EXPENSES		-	5,984.94	4,806.7
			2.45	10 (
Purchase of stock-in-trade		11	3.45	10.6
Changes in inventories of stock-in-trade		11	0.26	4.6
Employee benefits expenses		19	2,428.15	1,886.3
Professional & technical outsourcing expe	nses	00	1,147.01	1,061.6
Finance costs		20	9.35	32.2
Depreciation and amortisation expenses		5(ii)	211.37	267.0
Other expenses		21	749.21	478.1
Total expenses		-	4,548.80	3,740.7
Profit before exceptional items and tax			1,436.14	1,065.9
Exceptional items		24	(23.35)	(386.96
Profit before tax		-	1,412.79	679.0
Tax expense:		25		
- Current tax			61.71	7.2
- Deferred Tax (credit) / charge		-	(111.01)	104.6
Total tax expenses		-	(49.30)	111.8
Profit after tax for the year from continui	• •	-	1,462.09	567.14
Loss after tax for the year from discontin	ued operations	37	(38.92)	(31.03
Profit for the year			1,423.17	536.1
Other comprehensive income				
Items that will not be reclassified to profit or	loss			
a) Remeasurement of the defined benefit a	obligation	26	(67.05)	(51.53
b) Fair value changes on cash flow hedge	s, net	13(ii)	0.14	3.82
c) Income tax effect		9(i)	16.88	12.92
		-	(50.03)	(34.69
Items that will be reclassified to profit or loss	3			
a) Fair value changes on cash flow hedge	s, net	13(ii)	(1.46)	31.70
b) Income tax effect			÷	
		-	(1.46)	31.70
Total other comprehensive loss for the ye	ear, net of tax		(51.49)	(2.99
Total comprehensive income for the yea	r	-	1,371.68	533.12
Earnings per equity share (Face Value Rs	s. 2 each) for Continuing Operations:	34		
- Basic			10.88	4.00
- Diluted			10.63	3.93
Loss per equity share (Face Value Rs. 2 e	each) for Discontinued Operations:			
- Basic			(0.29)	(0.22
- Diluted			(0.29)	(0.22
Earnings per equity share (Face Value R	s. 2 each) for Continuing and			
Discontinued Operations:				
- Basic			10.59	3.78
- Diluted			10.34	3.73
The accompanying notes form an integral p	art of these financial statements.			
As per our report of even date.				
or S.R.Batliboi & Associates LLP	For and on behalf of the Board	d of Directors of NIIT Lim	itad	
	for and on behalf of the board		lieu	
Chartered Accountants				
irm Registration No.: 101049W/E300004				
anjay Bachchani	Rajendra S Pawar	Vijay K Thadani		
artner	Chairman	Vice-Chairman & Mar	naging Director	
Vembership No. 400419	DIN - 00042516	DIN - 00042527	109.119 Director	
aembership 140, 400417	DIN - 00042310	DIN - 00042327		
	Sapnesh Kumar Lalla	Sanjay Mal	Deepal	Bansal
	Executive Director &	Chief Financial Office	r Compai	ny Secretary
lace: Gurugram	Chief Executive Officer			
Deta : Mar. 24, 2022	DIN 04000040			

DIN - 06808242

# Equity Share Capital (p

Particulars	Numbers	Amount
Eauity share of Rs. 2 each subscribed and fully paid		
Balance as at April 1, 2020*	141,508,401	283.03
Issue of equity share capital [Refer note 12(b)]	836,583	1.67
Balance as at March 31, 2021	142,344,984	284.70
Issue of equity share capital [Refer note 12(b)]	1,397,263	2.79
Buyback of equity shares [Refer note 12(b)]	(9,875,000)	(19.75)
Balance as at March 31, 2022	133,867,247	267.74
* Paid up share capital includes Rs. 0.01 Million originally paid up towards 6,000 forfeited shares.	paid up towards 6,000 f	orfeited shares.

NIIT Learning Systems Limited

Other Equity (q

		Kese	Reserves and Surplus			Other Reserves	
Particulars	Capital Reserve	Securities Premium	Employees Stock Option Outstanding	Capital Redemption Reserve	Retained Earnings	Cash flow hedge	Total other equity
Balance as at April 1, 2020	4,962.46		134.60	53.60	9,919.51	(25.95)	15,044.22
Profit for the year	1			1	536.11		536.11
Other comprehensive (loss) / Income (net of tax)					(38.56)	35.57	(2.99)
Total comprehensive income for the year	•	•	•	•	497.55	35.57	533.12
Additions during the year on account of exercise of Employee Stock Options		48.77					48.77
Transferred to Securities Premium from Employee Stock Options outstanding	1	18.41	(18.41)	ļ	1		1
Share Based Payments recovered from subsidiaries			17.90				17.90
Share Based Payments (Refer note 27)			22.79				22.79
Transferred to Retained earning from Employee Stock Options Outstanding			(5.98)		5.98		
Dividend [Refer note 33]					(283.33)		(283.33)
Buyback expenses (Refer note 13)					(16.57)		(16.57)
Balance as at March 31, 2021	4,962.46	67.18	150.90	53.60	10,123.14	9.62	15,366.90
Balance as at April 1, 2021	4,962.46	67.18	150.90	53.60	10,123.14	9.62	15,366.90
Profit for the year					1,423.17		1,423.17
Other comprehensive loss (net of tax)				1	(50.17)	(1.32)	(51.49)
Total comprehensive income for the year	•	•	•	•	1,373.00	(1.32)	1,371.68
Additions during the year on account of exercise of Employee Stock Options		105.72			•		105.72
Transferred to Securities Premium from Employee Stock Options outstanding		42.41	(42.41)	'	1		'
Share Based Payments recovered from subsidiaries	,		68.47	'	1		68.47
Share Based Payments (Refer note 27)			89.68				89.68
Transferred to Retained earning from Employee Stock Options Outstanding			(2.36)		2.36		'
Utilization against buyback (Refer note 13)		(67.18)			(2,283.07)		(2,350.25)
Creation of Capital Redemption Reserve (Refer note 13)	1		1	19.75	(19.75)		1
Buyback expenses (net of tax) including tax on buyback (Refer note 13)					(564.64)		(564.64)
Dividend [Refer note 33]					(734.39)		(734.39)
Balance as at March 31, 2022	4,962.46	148.13	264.28	73.35	7,896.65	8.30	13,353.17

The accompanying notes form an integral part of these financial statements. As per our report of even date.

# For S.R.Batliboi & Associates LLP

For and on behalf of the Board of Directors of NIIT Limited

Firm Registration No.: 101049W/E300004 Chartered Accountants

Sanjay Bachchani Partner

Membership No. 400419

Place: Gurugram Date : May 24, 2022

Executive Director & Chief Executive Officer DIN - 06808242 Sapnesh Kumar Lalla

DIN - 00042527

Vice-Chairman & Managing Director

Vijay K Thadani

Rajendra S Pawar DIN - 00042516

Chairman

Sanjay Mal Chief Financial Officer

**Deepak Bansal** Company Secretary



### STANDALONE STATEMENT OF CASH FLOWS

### (Amount in Rs. Millions, unless otherwise stated)

	, , , , , , , , , , , , , , , , , , ,	Year e	nded
		March 31, 2022	March 31,2021
A. Cash Flow From	Operating Activities:	·	
Profit/(Loss) befo	re exceptional items and Tax		
From Continu	ing Operations	1,436.14	1,065.98
From Disconti	nued Operations	(50.10)	(31.03)
Adjustments to re	concile profit before tax to net cash flows		
Depreciation and		211.41	267.68
	stomers written back	(2.01)	(3.82)
	btful debts (net of reversal)	(3.80)	3.22
Allowance for Uni		43.28	19.87
	ubtful Advances and other receivables (net of reversal)	5.12	7.84
	v / Non-moving Inventory (Net)	(1.04)	(18.56)
	n Exchange Loss (Net)	33.92	20.31
Finance Cost	r Exclidinge Loss (Nel)	8.46	31.08
		0.89	1.27
	ount on deferred payment liability	89.68	
Share based payn Interest Income	ienis		22.79
		(185.55)	(375.59)
Rent Concession		(1.21)	-
Gain on terminati	on of Leases (Net)	(0.89)	(0.18)
Dividend Income	rom Subsidiary	(743.64)	-
Gain on sale / dis	posal of Property, Plant and Equipment and Intangible assets (Net)	(3.33)	(12.45)
Net gain on Inves	ment carried at fair value through profit and loss	(257.97)	(468.10)
ő	ow before changes in working capital	579.36	530.31
		077100	
Working Capital	-		
	ise in Trade Receivables	(188.10)	171.26
Decrease in Inven		1.30	23.19
	ise in Non-Current Financial Assets	(0.99)	40.42
Decrease in Curre		29.13	105.90
Increase in Other I		(1.47)	(0.15)
· · · ·	ise in Other Current Assets	(22.23)	59.39
	se) in Trade Payables	59.36	(13.75)
· · · ·	ise in Short Term Provisions	(86.51)	40.27
	se) in Other Current Liabilities	104.80	(12.42)
	Non-Current Financial Liabilities	-	(0.25)
	Non Current Liabilities	(0.38)	(1.62)
Increase/ (Decreas	e) in Other Current Financial Liabilities	48.18	(58.33)
	we want to defense the second state of the sec	(56.91)	353.91
-	nerated from operations before tax	522.45	884.22
	cluding TDS) / refund received (Net)	9.68	0.19
•	nerated from Operating activities before exceptional items	532.13	884.41
	Other than those disclosed in movement in working capital) nerated from operating activities (A)	532.13	(37.77) 846.64
•			040.04
	Investing Activities:	(000.15)	(110.20)
	ty, Plant and Equipment (including Capital Work-in-progress, internally oles and Capital Advances)	(203.15)	(118.39)
	of Property, Plant and Equipment	4.45	15.02
Loans given to Sub		4:45	(50.00)
0	idiary received back	-	350.00
Interest received	laidiy leceived back	311.28	435.57
Dividend received	from Subsidian	743.64	400.07
	ement of Fixed Deposits from / with Banks (Net)		-
	posits from other Financial Institution (Net)	1,457.09	(800.29) 476.22
		773.78	
Purchase of Mutua		(4,106.80)	(2,339.49)
Sale of Mutual Fur		4,990.26	2,222.53
Investment in Subs		(832.39)	(811.95)
	n to Investment in Subsidiary	(2.56)	-
	n to Scheme of arrangement nerated from / (used in) investing activities (B)	(5.33) 3,130.27	(620.79)
iver cash now ge	nervieu nom / (useu m) mvesning activities (b)	3,130.27	(620.78)



### STANDALONE STATEMENT OF CASH FLOWS

(Amount in Rs. Millions, unless otherwise stated)

		Year ended	
		March 31, 2022	March 31,2021
C.	Cash Flow From Financing Activities:		
	Issue of Shares under Employee stock options scheme	108.51	50.44
	Purchase of shares under buyback scheme	(2,370.00)	-
	Tax on buyback	(552.12)	-
	Expenses in relation to buyback	(15.12)	(16.57)
	Term Loan repaid	(66.67)	(133.33)
	Payment of Lease Liabilities	(31.25)	(51.28)
	Interest Paid on Term Loan	(1.01)	(15.13)
	Dividend Paid	(734.82)	(279.47)
	Net Cash flow used in financing activities (C)	(3,662.48)	(445.34)
	Net decrease in cash and cash equivalents (A) + (B) + (C)	(0.08)	(219.48)
	Cash and cash equivalents at the beginning of the year (Footnote 1)	68.50	287.98
	Cash and cash equivalents as at the end of the year (Footnote 1)	68.42	68.50

Notes: Reconciliation of cash and cash equivalents as per the cash flow statement

	As at	
Particulars	March 31, 2022	March 31,2021
Composition of Cash and cash equivalents included in the statement of cash flows comprise of the following balance sheet amounts:		
Cash and cash equivalents as per the balance sheet [Refer note 8(iv)]	57.99	57.64
Add: Dividend accounts [Refer note 8(v)]	10.43	10.86
Total	68.42	68.50

For and on behalf of the Board of Directors of NIIT Limited

2 Figures in parenthesis indicate cash outflow.

3 The cash flows statement has been prepared using the indirect method as set out in Ind-AS 7. The accompanying notes form an integral part of these financial statements. As per our report of even date.

### For S.R.Batliboi & Associates LLP

Chartered Accountants Firm Registration No.: 101049W/E300004

Sanjay Bachchani Partner Membership No. 400419

Place: Gurugram Date : May 24, 2022 **Rajendra S Pawar** Chairman DIN - 00042516

### Sapnesh Kumar Lalla

Executive Director & Chief Executive Officer DIN - 06808242 Vijay K Thadani Vice-Chairman & Managing Director DIN - 00042527

Sanjay Mal Chief Financial Officer Deepak Bansal Company Secretary



### 1 Company Information

NIIT Limited ('the Company') is a talent development Company which was set up in 1981. NIIT Limited currently offers learning and knowledge solutions across the globe to individuals, enterprises and various institutions. The Company is a public listed Company and is listed on Bombay Stock Exchange (BSE) and the National Stock Exchange (NSE). The current registered place of business of the Company is : Plot No. 85, Sector - 32, Institutional Area, Gurugram - 122001 (Haryana) India.

During the year, the Company's registered office has been shifted to Plot No. 85, Sector - 32, Institutional Area, Gurugram - 122001 (Haryana) India, w.e.f. November 5, 2021, pursuant to the approval of Regional Director, Northern Region, Ministry of Corporate Affairs, New Delhi.

### 2 Significant Accounting Policies

This note provides a list of the significant accounting policies adopted in the preparation of these financial statements. These policies have been consistently applied to all the years presented, unless otherwise stated.

### 2.a) Basis of preparation

### (i) Compliance with Ind AS

These financial statements ('financial statements') have been prepared in accordance with the Indian Accounting Standard ('Ind AS') notified under section 133 of the Companies Act, 2013, read with the Companies (Indian Accounting Standards) Rules as amended from time to time by the Ministry of Corporate Affairs ('MCA').

The financial statements are based on the classification provisions contained in Ind AS 1, 'Presentation of Financial Statements' and division II of schedule III of the Companies Act 2013. Further, for the purpose of clarity, various items are aggregated in the statement of profit and loss and balance sheet. Nonetheless, these items are dis-aggregated separately in the notes to the financial statements, where applicable or required. All the amounts included in the financial statements are reported in millions of Indian Rupees ('Rupees' or 'Rs.') and are rounded to the nearest Million with two decimals, except per share data and unless stated otherwise.

The financial statements were authorised for issue by the Board of Directors of the Company on May 24, 2022.

### (ii) Basis of measurement

The financial statements have been prepared on a historical cost basis, except for the following:

- Financial assets and liabilities (including derivative instruments) are measured at fair value or amortised cost
- Defined benefit plans plan assets measured at fair value
- Share-based payments (ESOP's) are measured at fair value

### b) Foreign currency translation

### (i) Functional and presentation currency

Items included in the financial statements are measured using the currency of the primary economic environment in which the entity operates ('the functional currency'). The financial statements are presented in Indian Rupee (Rs.), which is the Company's functional and presentation currency.

### (ii) Transactions and balances

Foreign currency transactions are translated into the functional currency using the exchange rates at the dates of the transactions. Foreign exchange gains and losses resulting from the settlement of such transactions and from the translation of monetary assets and liabilities denominated in foreign currencies at period end exchange rates are generally recognised in the Statement of Profit or Loss. They are deferred in equity if they relate to qualifying cash flow hedges.

Foreign exchange differences regarded as an adjustment to borrowing costs are presented in the statement of profit and loss, within finance costs. All other foreign exchange gains and losses are presented in the Statement of Profit and Loss on a net basis within other gains/ (losses).

Non-monetary items that are measured at fair value in a foreign currency are translated using the exchange rates at the date when the fair value was determined.

### c) Current and non-current classification

Assets and liabilities are classified into current and non-current as follows :

### Assets

An asset is classified as current when it satisfies any of the following criteria:

• it is expected to be realised in, or is intended for sale or consumption in, the Company's normal operating cycle;



- it is held primarily for the purpose of being traded;
- it is expected to be realised within 12 months after the reporting period; or
- it is cash or cash equivalent unless it is restricted from being exchanged or used to settle a liability for at least 12 months after the reporting period.

Current assets include the current portion of non-current financial assets. All other assets (including deferred tax assets) are classified as non-current.

### Liabilities

A liability is classified as current when it satisfies any of the following criteria:

- it is expected to be settled in the Company's normal operating cycle;
- it is held primarily for the purpose of being traded;
- it is due to be settled within 12 months after the reporting period; or
- the Company does not have an unconditional right to defer settlement of the liability for at least 12 months after the reporting period. Terms of a liability that could, at the option of the counterparty, result in its settlement by the issue of equity instruments do not affect its classification.

Current liabilities include the current portion of non-current financial liabilities. All other liabilities (including deferred tax liabilities) are classified as non-current.

### Operating cycle

The operating cycle is the time between the acquisition of assets for processing and their realisation in cash or cash equivalents. Based on the nature of operations and the time between the acquisition of assets for processing and their realisation in cash and cash equivalents, the Company has ascertained its operating cycle being a period of 12 months for the purpose of classification of assets and liabilities as current and non-current.

### d) Revenue recognition

Revenue is measured at the fair value of the consideration received or receivable. Amounts disclosed as revenue are net of returns, trade allowances, rebates, discounts and taxes.

When two or more revenue generating activities or deliverables are provided under a single arrangement, each deliverable that is considered to be a separate deliverable is accounted separately. Where the contracts include multiple performance obligations, the transaction price is allocated to each performance obligation based on the standalone selling prices. Where the standalone selling prices are not directly observable, these are estimated based on expected cost plus margin or residual method to allocate the total transaction price. In cases of residual method, the standalone selling prices of other goods or services promised in the contract.

Services are provided under time and material contracts and fixed price contracts. Revenue from providing services is recognised over a period of time in the accounting period in which services are rendered. The revenue from time and material contracts is recognised at the amount to which the Company has right to invoice.

In respect of fixed price contracts, revenue is recognised based on the technical evaluation of utilization of services as per the proportionate completion method when no significant uncertainty exists regarding the amount of consideration that will be determined from rendering the service. The customer pays the fixed amount based on a payment schedule. If the services rendered by the Company exceed the payment, a contract asset is recognised. If the payment exceed the services rendered, a contract liability is recognised. Revenue from training is recognised over the period of delivery. The foreseeable losses on completion of contract, if any, are provided for.

Estimates of revenues, costs or extent of progress towards completion are revised if circumstances change. Any resulting increase or decrease in estimated revenues or costs are reflected in profit or loss in the period in which the circumstances that give rise to the revision become known to management.

On certain contracts, where the Company acts as agent, only commission and fees receivable for services rendered are recognised as revenue. Any third party costs incurred on behalf of the principal that are rechargeable under the contractual arrangement are not included in revenue.

Revenue in respect of sale of courseware and other physical deliverables is recognised at a point in time when these are delivered, the legal title is passed and the customer has accepted the courseware and other physical deliverables.

In other cases, where courseware is not considered a separate component under a contract, revenue from the composite course is recognised over the period of the training or the contract period, depending upon the terms and conditions.



Revenue for providing Technical Information and Reference Material (TIRM) to the business partners is recognised over the period of the contract.

### e) Other Income

### (i) Interest income

Interest income from debt instruments is recognised using the effective interest rate method. The effective interest rate is the rate that exactly discounts estimated future cash receipts through the expected life of the financial asset to the gross carrying amount of a financial asset. When calculating the effective interest rate, the Company estimates the expected cash flows by considering all the contractual terms of the financial instrument (for example, prepayment, extension, call and similar options) but does not consider the expected credit losses.

### (ii) Dividend income

It is recognised when the right to receive dividend is established.

### f) Segment reporting

Operating segments are reported in a manner consistent with the internal reporting provided to the Chief Operating Decision Maker (CODM).

The CEO & CFO of the Company are considered as chief operating decision makers who assess the financial performance and position of the Company, and make strategic decisions.

### g) Income taxes

Income tax expense comprises current tax expense and the net change in the deferred tax asset or liability during the year. Current and deferred taxes are recognised in statement of profit and loss, except when they relate to items that are recognised in other comprehensive income or directly in equity, in which case, the current and deferred tax are also recognised in other comprehensive income or directly in equity, respectively.

### Current income taxes

The current income tax expense includes income taxes payable by the Company. The current tax payable by the Company in India is Indian income tax payable on worldwide income after taking credit for tax relief available.

Advance taxes and provisions for current income taxes are presented in the balance sheet after off-setting advance tax paid and income tax provision.

### Deferred income taxes

Deferred income tax is provided in full, using the liability method, on temporary differences arising between the tax bases of assets and liabilities and their carrying amounts in the financial statements. Deferred income tax is determined using tax rates (and laws) that have been enacted or substantially enacted by the end of the reporting period and are expected to apply when the related deferred income tax asset is realised or the deferred income tax liability is settled.

Deferred tax assets are recognised for all deductible temporary differences and unused tax losses only if it is probable that future taxable amounts will be available to utilise those temporary differences and losses.

### h) Leases

A contract is, or contains, a lease if the contract conveys the right to control the use of an identified asset for a period of time in exchange for consideration.

### (a) Company as a lessee

The Company accounts for each lease component within the contract as a lease separately from non-lease components of the contract and allocates the consideration in the contract to each lease component on the basis of the relative standalone price of the lease component and the aggregate standalone price of the non-lease components.

The Company recognises right-of-use asset representing its right to use the underlying asset for the lease term at the lease commencement date. The cost of the right-of-use asset measured at inception shall comprise of the amount of the initial measurement of the lease liability adjusted for any lease payments made at or before the commencement date less any lease incentives received, plus any initial direct costs incurred and an estimate of costs to be incurred by the lessee in dismantling and removing the underlying asset or restoring the underlying asset or site on which it is located. The right-of-use assets is subsequently measured at cost less any accumulated depreciation, accumulated impairment losses, if any and adjusted for any remeasurement of the lease liability. The right-of-use assets is depreciated using the straight-line method from the commencement date over the shorter of lease term or useful life of right-of-use assets. The estimated useful lives of right-of use assets are determined on the same basis as those of property, plant and equipment. Right-of-use assets are tested for impairment whenever there is any indicction that their carrying amounts may not be recoverable. Impairment loss, if any, is recognised in the statement of profit and loss.



The Company has adopted the amendments to Ind AS 116 for the first time in the previous year. The amendments provide practical relief to lessees in accounting for rent concessions occurring as a direct consequence of COVID-19, by introducing a practical expedient to Ind AS 116. The practical expedient permits a lessee to elect not to assess whether a COVID-19-related rent concession is a lease modification. A lessee that makes this election shall account for any change in lease payments resulting from the COVID-19-related rent concession the same way it would account for the change applying Ind AS 116 if the change were not a lease modification.

The practical expedient applies only to rent concessions occurring as a direct consequence of COVID-19 and only if all of the following conditions are met:

- (a) The change in lease payments results in revised consideration for the lease that is substantially the same as, or less than, the consideration for the lease immediately preceding the change;
- (b) Any reduction in lease payments affects only payments originally due on or before June 30, 2022 (a rent concession meets this condition if it results in reduced lease payments on or before June 30, 2022 and increased lease payments that extend beyond June 30, 2022); and
- (c) There is no substantive change to other terms and conditions of the lease.

### (b) Company as a lessor

At the inception of the lease the Company classifies each of its leases as either an operating lease or a finance lease. The Company recognises lease payments received under operating leases as income on a straight-line basis over the lease term. In case of a finance lease, finance income is recognised over the lease term based on a pattern reflecting a constant periodic rate of return on the lessor's net investment in the lease. When the Company is an intermediate lessor it accounts for its interests in the head lease and the sub-lease separately. It assesses the lease classification of a sub-lease with reference to the right-of-use asset arising from the head lease, not with reference to the underlying asset. If a head lease is a short term lease to which the Company applies the exemption described above, then it classifies the sub-lease as an operating lease.

If an arrangement contains lease and non-lease components, the Company applies Ind AS 115 Revenue from contracts with customers to allocate the consideration in the contract.

### i) Business Combinations

Business combinations are accounted for using the acquisition method. The cost of an acquisition is measured as the aggregate of the consideration transferred measured at acquisition date fair value and the amount of any noncontrolling interests in the acquiree. For each business combination, the Company elects whether to measure the noncontrolling interests in the acquiree at fair value or at the proportionate share of the acquiree's identifiable net assets. Acquisition-related costs are expensed as incurred.

At the acquisition date, the identifiable assets acquired and the liabilities assumed are recognised at their acquisition date fair values. For this purpose, the liabilities assumed include contingent liabilities representing present obligation and they are measured at their acquisition fair values irrespective of the fact that outflow of resources embodying economic benefits is not probable.

Goodwill is initially measured at cost, being the excess of the aggregate of the consideration transferred and the amount recognised for non-controlling interests, and any previous interest held, over the net identifiable assets acquired and liabilities assumed.

After initial recognition, goodwill is measured at cost less any accumulated impairment losses. For the purpose of impairment testing, goodwill acquired in a business combination is, from the acquisition date, allocated to each of the Company's cash-generating units that are expected to benefit from the combination, irrespective of whether other assets or liabilities of the acquiree are assigned to those units.

Where settlement of any part of cash consideration is deferred, the amounts payable in the future are discounted to their present value as on the acquisition date. The discount rate used is the entity's incremental borrowing rate, being the rate at which a similar borrowing could be obtained from an independent financier under comparable terms and conditions. If the business combination is achieved in stages, the acquisition date carrying value of the acquirer's previously held equity interest in the acquiree is remeasured to fair value at the acquisition date. Any gains or losses arising from such remeasurement are recognised in profit or loss or other comprehensive income, as appropriate.

If the initial accounting for a business combination is incomplete by the end of the reporting period in which the combination occurs, the Company reports provisional amounts for the items for which the accounting is incomplete. Those provisional amounts are adjusted through goodwill during the measurement period, or additional assets or liabilities are recognised, to reflect new information obtained about facts and circumstances that existed at the acquisition date that, if known, would have affected the amounts recognised at that date. These adjustments are called as measurement period adjustments. The measurement period does not exceed one year from the acquisition date.



When the consideration transferred by the Company in a business combination includes a contingent consideration arrangement, the contingent consideration is measured at its acquisition-date fair value and included as part of the consideration transferred in a business combination. Changes in fair value of the contingent consideration that qualify as measurement period adjustments are adjusted retrospectively, with corresponding adjustments against Goodwill/capital reserve. Measurement period adjustments are adjustments that arise from additional information obtained during the 'measurement period' (which cannot exceed one year from the acquisition date) about facts and circumstances that existed at the acquisition date.

The subsequent accounting for changes in the fair value of the contingent consideration that do not qualify as measurement period adjustments depends on how the contingent consideration is classified. Contingent consideration that is classified as equity is not remeasured at subsequent reporting dates and its subsequent settlement is accounted for within equity. Other contingent consideration is remeasured to fair value at subsequent reporting dates with changes in fair value recognised in profit or loss.

### j) Investments and other financial assets

### (i) Classification

The Company classifies its financial assets in the following measurement categories:

- those to be measured subsequently at fair value (either through other comprehensive income, or through profit or loss), or
- those measured at amortised cost.

The classification depends on the Company's business model for managing the financial assets and the contractual terms of the cash flows.

For assets measured at fair value, gains and losses will either be recorded in profit or loss or other comprehensive income. For investments in debt instruments, this will depend on the business model in which the investment is held. For investments in equity instruments, this will depend on whether the Company has made an irrevocable election at the time of initial recognition to account for the equity investment at fair value through other comprehensive income.

The Company reclassifies debt investments when and only when its business model for managing those assets changes.

### (ii) Measurement

At initial recognition, the Company measures a financial asset at its fair value plus, in the case of a financial asset not at fair value through profit or loss, transaction costs that are directly attributable to the acquisition of the financial asset. Transaction costs of financial assets carried at fair value through profit or loss are expensed in profit or loss.

Financial assets with embedded derivatives are considered in their entirety when determining whether their cash flows are solely payment of principal and interest.

### Debt instruments

Subsequent measurement of debt instruments depends on the Company's business model for managing the asset and the cash flow characteristics of the asset. There are three measurement categories into which the Company classifies its debt instruments:

• Amortised Cost : Assets that are held for collection of contractual cash flows where those cash flows represent solely payments of principal and interest are measured at amortised cost. A gain or loss on a debt investment that is subsequently measured at amortised cost and is not part of a hedging relationship is recognised in profit or loss when the asset is derecognised or impaired. Interest income from these financial assets is included in finance income using the effective interest rate method.

• Fair value through other comprehensive income (FVOCI): Assets that are held for collection of the contractual cash flows and for selling the financial assets, where the asset's cash flow represents solely payments of principal and interest, are measured at fair value through other comprehensive income (FVOCI). Movements in the carrying amount are taken through Other Comprehensive Income (OCI), except for the recognition of impairment gains or losses, interest revenue and foreign exchange gains and losses which are recognised in profit and loss. When the financial asset is derecognised, the cumulative gain or loss previously recognised in OCI is reclassified from equity to profit or loss and recognised in other gains/ (losses). Interest income from these financial assets is included in other income using the effective interest rate method.

• Fair value through profit or loss : Assets that do not meet the criteria for amortised cost or fair value through other comprehensive income (FVOCI) are measured at fair value through profit or loss (FVTPL). A gain or loss on a debt



investment that is subsequently measured at fair value through profit or loss and is not part of a hedging relationship is recognised in profit or loss and presented net in the Statement of Profit and Loss within other gains/(losses) in the period in which it arises. Interest income from these financial assets is included in other income.

### (iii) Impairment of financial assets

The Company recognises a loss allowance for expected credit losses on investments in debt instruments that are measured at amortised cost or at FVOCI, trade receivables and contract assets, financial guarantee contracts, and certain other financial assets measured at amortised cost such as deferred consideration receivable on disposal of subsidiaries. The amount of expected credit losses is updated at each reporting date to reflect changes in credit risk since initial recognition of the respective financial instrument.

The Company recognises lifetime expected credit losses (ECL) for trade receivables and contract assets. The expected credit losses on these financial assets are estimated using a provision matrix based on the Company's historical credit loss experience, adjusted for factors that are specific to the debtors, general economic conditions and an assessment of both the current as well as the forecast direction of conditions at the reporting date, including time value of money where appropriate.

For all other financial instruments, the Company recognises lifetime ECL when there has been a significant increase in credit risk since initial recognition. However, if the credit risk on the financial instrument has not increased significantly since initial recognition, the Company measures the loss allowance for that financial instrument at an amount equal to 12-month ECL.

Lifetime ECL represents the expected credit losses that will result from all possible default events over the expected life of a financial instrument. In contrast, 12-month ECL represents the portion of lifetime ECL that is expected to result from default events on a financial instrument that are possible within 12 months after the reporting date.

### (iv) Derecognition of financial assets

A financial asset is derecognised only when

- The Company has transferred the rights to receive cash flows from the financial asset or
- Retains the contractual rights to receive the cash flows of the financial asset, but assumes a contractual obligation to pay the cash flows to one or more recipients.

Where the entity has transferred an asset, the Company evaluates whether it has transferred substantially all risks and rewards of ownership of the financial asset. In such cases, the financial asset is derecognised. Where the entity has not transferred substantially all risks and rewards of ownership of the financial asset, the financial asset is not derecognised.

Where the entity has neither transferred a financial asset nor retains substantially all risks and rewards of ownership of the financial asset, the financial asset is derecognised if the Company has not retained control of the financial asset. Where the Company retains control of the financial asset, the asset is continued to be recognised to the extent of continuing involvement in the financial asset.

### k) Cash and cash equivalents

For the purpose of presentation in the statement of cash flows, cash and cash equivalents includes cash on hand, deposits held at call with financial institutions, other short-term, highly liquid investments with original maturities of three months or less that are readily convertible to known amounts of cash and which are subject to an insignificant risk of changes in value. Bank overdrafts are shown as borrowings in current liabilities in the balance sheet.

### l) Trade receivables

Trade receivables are recognised initially at fair value and subsequently adjusted for expected credit loss using the effective interest method.

### m) Inventories

Traded goods are stated at the lower of cost or net realisable value. Cost of traded goods comprises cost of purchases and all other costs incurred in bringing the inventories to their present location and condition. Costs are assigned to individual items of inventory on the basis of weighted average method. Costs of purchased inventory are determined after deducting rebates and discounts. Net realisable value is the estimated selling price in the ordinary course of business less the estimated costs of completion and the estimated costs necessary to make the sale.

### n) Derivatives and hedging activities

Derivatives are initially recognised at fair value on the date a derivative contract is entered into and are subsequently re-measured to their fair value at the end of each reporting period. The accounting for subsequent changes in fair value depends on whether the derivative is designated as a hedging instrument, and if so, the nature of the item being hedged and the type of hedge relationship designated.



For the purpose of hedge accounting, hedges are classified as:

- Fair value hedges when hedging the exposure to changes in the fair value of a recognised asset or liability or an unrecognised firm commitment;
- Cash flow hedges when hedging the exposure to variability in cash flows that is either attributable to a particular
  risk associated with a recognised asset or liability or a highly probable forecast transaction.

At the inception of a hedge relationship, the Company formally designates and documents the hedge relationship to which the Company wishes to apply hedge accounting and the risk management objective and strategy for undertaking the hedge. The documentation includes the Company's risk management objective and strategy for undertaking hedge, the hedging/ economic relationship, the hedged item or transaction, the nature of the risk being hedged, hedge ratio and how the entity will assess the effectiveness of changes in the hedging instrument's fair value in offsetting the exposure to changes in the hedged item's fair value or cash flows attributable to the hedged risk. Such hedges are expected to be highly effective in achieving offsetting changes in fair value or cash flows and are assessed on an ongoing basis to determine that they actually have been highly effective throughout the financial reporting periods for which they were designated.

The full fair value of a hedging derivative is classified as a non-current asset or liability when the remaining maturity of the hedged item is more than 12 months; it is classified as a current asset or liability when the remaining maturity of the hedged item is less than 12 months.

### (i) Cash flow hedges that qualify for hedge accounting

The effective portion of changes in the fair value of derivatives that are designated and qualify as cash flow hedges is recognised in the other comprehensive income in cash flow hedging reserve within equity, limited to the cumulative change in fair value of the hedged item on a present value basis from the inception of the hedge. The gain or loss relating to the ineffective portion is recognised immediately in profit or loss, within other gains/(losses).

Forward contracts are used to hedge forecast transactions, the Company generally designates only the change in fair value of the forward contract related to the spot component as the hedging instrument. Gains or losses relating to the effective portion of the change in the spot component of the forward contracts are recognised in other comprehensive income in cash flow hedging reserve within equity. The change in the forward element of the contract that relates to the hedged item ('aligned forward element') is recognised within other comprehensive income in the costs of hedging reserve within equity. In some cases, the entity may designate the full change in fair value of the forward contract (including forward points) as the hedging instrument. In such cases, the gains and losses relating to the effective portion of the change in fair value of the entire forward contract are recognised in the cash flow hedging reserve within equity.

Amounts accumulated in equity are reclassified to profit or loss in the periods when the hedged item affects profit or loss (for example, when the forecast sale that is hedged takes place).

When a hedging instrument expires, or is sold or terminated, or when a hedge no longer meets the criteria for hedge accounting, any cumulative deferred gain or loss and deferred costs of hedging in equity at that time remains in equity until the forecast transaction occurs. When the forecast transaction is no longer expected to occur, the cumulative gain or loss and deferred costs of hedging that were reported in equity are immediately reclassified to profit or loss within other gains/(losses).

If the hedge ratio for risk management purposes is no longer optimal but the risk management objective remains unchanged and the hedge continues to qualify for hedge accounting, the hedge relationship will be rebalanced by adjusting either the volume of the hedging instrument or the volume of the hedged item so that the hedge ratio aligns with the ratio used for risk management purposes. Any hedge ineffectiveness is calculated and accounted for in profit or loss at the time of the hedge relationship rebalancing.

### (ii) Fair value hedges

The change in the fair value of a hedging instrument is recognised in the statement of profit and loss. The change in the fair value of the hedged item attributable to the risk hedged is recorded as part of the carrying value of the hedged item and is also recognised in the Statement of Profit and Loss as finance costs.

For fair value hedges relating to items carried at amortised cost, any adjustment to carrying value is amortised through profit or loss over the remaining term of the hedge using the Effective Interest Rate (EIR) method. EIR amortisation may begin as soon as an adjustment exists and no later than when the hedged item ceases to be adjusted for changes in its fair value attributable to the risk being hedged.

If the hedged item is derecognised, the unamortised fair value is recognised immediately in the Statement of Profit and Loss.



### (iii) Derivatives that are not designated as hedges

The Company enters into certain derivative contracts to hedge risks which are not designated as hedges. Such contracts are accounted for at fair value through profit or loss and are included in other gains/(losses).

### o) Property, plant and equipment

The Company had applied for the one-time transition exemption of considering the carrying cost on the transition date i.e. April 01, 2016 as the deemed cost under Ind AS, regarded thereafter as historical cost.

Freehold land is carried at historical cost. All other items of property, plant and equipment are stated at historical cost less depreciation. Historical cost includes expenditure that is directly attributable to the acquisition of the items.

Subsequent costs are included in the asset's carrying amount or recognised as a separate asset, as appropriate, only when it is probable that future economic benefits associated with the item will flow to the Company and the cost of the item can be measured reliably. The carrying amount of any component accounted for as a separate asset is derecognised when replaced. All other repairs and maintenance are charged to profit or loss during the reporting period in which they are incurred.

### Depreciation methods, estimated useful lives and residual value

Depreciation is calculated using the straight-line method to allocate their cost, net of their residual values, over their estimated useful lives as follows:

Description of Assets	Useful life	
Buildings	58 years	
Leasehold Land	99 years or lease period, whichever is lower	
Plant and Equipment including:		
- Computers, Printers and related Accessories	3 years	
- Computer Servers and Networks	5 years	
- Electronic Equipments	8 years	
- Air Conditioners	10 years	
Office Equipments	5 years	
Furniture & Fixtures	7 years	
Leasehold Improvements	3-5 years or lease period, whichever is lower	
Assets under employee benefits scheme except vehicles	3 years	
All other assets (including vehicles)	Lives prescribed under Schedule II to the Companies Act, 2013	

Freehold land is not depreciated.

Depreciation is provided on a pro-rata basis on the straight-line method over the useful lives of the assets. The depreciation charge for each period is recognised in the Statement of Profit and Loss. The residual values is considered as nil.

The assets' residual values and useful lives are reviewed, and adjusted if appropriate, at the end of each reporting period.

An asset's carrying amount is written down immediately to its recoverable amount if the asset's carrying amount is greater than its estimated recoverable amount.

Gains and losses on disposals are determined by comparing proceeds with carrying amount. These are included in profit or loss within other income / (expenses).

### p) Investment property

Property that is held for long-term rental yields or for capital appreciation or both, and that is not occupied by the Company, is classified as investment property. Investment property is measured initially at its cost, including related transaction costs and where applicable borrowing costs. Subsequent expenditure is capitalised to the asset's carrying amount only when it is probable that future economic benefits associated with the expenditure will flow to the Company and the cost of the item can be measured reliably. All other repairs and maintenance costs are expensed when incurred. An investment property is derecognised upon disposal or when the investment property is permanently withdrawn from use and no future economic benefits are expected from the disposal. Any gain or loss arising on derecognition of the property (calculated as the difference between the net disposal proceeds and the carrying amount of the asset) is included in profit or loss in the period in which the property is derecognised.



### q) Intangible assets

### Computer software, Educational content/products - Acquired

These Intangible assets are carried at cost less accumulated amortisation and accumulated impairment losses.

### Education content/products-Internally generated

Expenditure on research activities is recognised as an expense in the period in which it is incurred. Development costs that are directly attributable to the design and testing of identifiable and unique software products controlled by the Company are recognised as intangible assets when the following criteria are met:

- it is technically feasible to complete the development so that it will be available for use;
- management intends to complete the content / products and use or sell it;
- there is an ability to use or sell the content / products;
- it can be demonstrated how the content / products will generate probable future economic benefits;
- adequate technical, financial and other resources to complete the development and to use or sell the content / products are available, and
- the expenditure attributable to the content / products during its development can be reliably measured.

Directly attributable costs that are capitalised as part of the intangible include employee costs and an appropriate portion of relevant overheads.

Capitalised development costs are recorded as intangible assets and amortised from the point at which the asset is available for use.

### Goodwill

Goodwill on acquisitions of subsidiaries is included in intangible assets. Goodwill is not amortised but it is tested for impairment annually, or more frequently if events or changes in circumstances indicate that it might be impaired, and is carried at cost less accumulated impairment losses. Gains and losses on the disposal of an entity include the carrying amount of goodwill relating to the entity sold.

### Amortisation methods and periods

Intangible assets are amortised on a straight line basis over their estimated useful lives which are as follows:

Particulars	Useful life
Internally generated (Content and products)	3-5 years
Acquired (Software, content and products)	3-5 years

### r) Impairment testing of goodwill and intangible assets

Goodwill is allocated to cash-generating units for the purpose of impairment testing. The allocation is made to those cash-generating units that are expected to benefit from the business combination in which the goodwill arose. The units are identified at the lowest level at which goodwill is monitored.

Other assets are tested for impairment whenever events or changes in circumstances indicate that the carrying amount may not be recoverable. An impairment loss is recognised for the amount by which the asset's carrying amount exceeds its recoverable amount. The recoverable amount is the higher of an asset's fair value less costs of disposal and value in use. For the purposes of assessing impairment, assets are grouped at the lowest levels for which there are separately identifiable cash inflows which are largely independent of the cash inflows from other assets or groups of assets (cash-generating units).

An impairment loss is reversed if there has been a change in the estimates used to determine the recoverable amount. Such a reversal is made only to the extent that the asset's carrying amount does not exceed the carrying amount that would have been determined, net of depreciation or amortisation, if no impairment loss had been recognised.

### s) Trade and other payables

These amounts represent liabilities for goods and services provided to the Company prior to the end of financial year which are unpaid. Trade and other payables are presented as current liabilities unless payment is not due within 12 months after the reporting period. They are recognised initially at their fair value and subsequently measured at amortised cost using the effective interest method.

### t) Borrowings

Borrowings are initially recognised at fair value, net of transaction costs incurred. Borrowings are subsequently measured at amortised cost. Any difference between the proceeds (net of transaction costs) and the redemption amount



is recognised in profit or loss over the period of the borrowings using the effective interest method. Fees paid on the establishment of loan facilities are recognised as transaction costs of the loan to the extent that it is probable that some or all of the facility will be drawn down. In this case, the fee is deferred until the draw down occurs. To the extent there is no evidence that it is probable that some or all of the facility will be drawn down. In this case, the fee is deferred until the draw down occurs. To the extent there is no evidence that it is probable that some or all of the facility will be drawn down, the fee is capitalised as a prepayment for liquidity services and amortised over the period of the facility to which it relates.

Borrowings are derecognised from the balance sheet when the obligation specified in the contract is discharged, cancelled or expired. The difference between the carrying amount of a financial liability that has been extinguished or transferred to another party and the consideration paid, including any non-cash assets transferred or liabilities assumed, is recognised in profit or loss as other gains/(losses).

Borrowings are classified as current liabilities unless the Company has an unconditional right to defer settlement of the liability for at least 12 months after the reporting period. Where there is a breach of a material provision of a long-term loan arrangement on or before the end of the reporting period with the effect that the liability becomes payable on demand on the reporting date, the entity does not classify the liability as current, if the lender agreed, after the reporting period and before the approval of the financial statements for issue, not to demand payment as a consequence of the breach.

### u) Borrowing costs

General and specific borrowing costs that are directly attributable to the acquisition, construction or production of a qualifying asset are capitalised during the period of time that is required to complete and prepare the asset for its intended use or sale. Qualifying assets are assets that necessarily take a substantial period of time to get ready for their intended use or sale.

Other borrowing costs are expensed in the period in which they are incurred. Borrowing cost includes exchange differences to the extent regarded as an adjustment to the borrowing costs.

### v) Provisions

Provisions are recognised when the Company has a present legal or constructive obligation as a result of past events, it is probable that an outflow of resources will be required to settle the obligation and the amount can be reliably estimated. Provisions are not recognised for future operating losses.

Where there are a number of similar obligations, the likelihood that an outflow will be required in settlement is determined by considering the class of obligations as a whole. A provision is recognised even if the likelihood of an outflow with respect to any one item included in the same class of obligations may be small.

Provisions are measured at the present value of management's best estimate of the expenditure required to settle the present obligation at the end of the reporting period. The discount rate used to determine the present value is a pre-tax rate that reflects current market assessments of the time value of money and the risks specific to the liability.

Provisions for onerous contracts are recognised when the expected benefits to be derived by the Company from a contract are lower than the unavoidable costs of meeting the future obligations under the contract. The provision is measured at the present value of the lower of the expected cost of terminating the contract and the expected net cost of continuing with the contract. Before a provision is established the Company recognizes any impairment loss on the assets associated with that contract.

### w) Employee benefits

### (i) Short-term obligations

Liabilities for wages and salaries, including non-monetary benefits that are expected to be settled wholly within 12 months after the end of the period in which the employees render the related service are recognised in respect of employees' services up to the end of the reporting period and are measured at the amounts expected to be paid when the liabilities are settled. The liabilities are presented as current employee benefit obligations in the balance sheet.

### (ii) Other long-term employee benefit obligations

The liabilities for earned leave and sick leave are not expected to be settled wholly within 12 months after the end of the period in which the employees render the related service. They are therefore measured as the present value of expected future payments to be made in respect of services provided by employees up to the end of the reporting period using the projected unit credit method. The benefits are discounted using the market yields at the end of the reporting period that have terms approximating to the terms of the related obligation. Remeasurement as a result of experience adjustments and changes in actuarial assumptions are recognised in profit or loss.

The obligations are presented as current liabilities in the balance sheet if the entity does not have an unconditional right to defer settlement for at least twelve months after the reporting period, regardless of when the actual settlement is expected to occur.



### (iii) Post-employment obligations

The Company operates the following post-employment schemes:

- Defined benefit plans such as Gratuity and Compensated Absences.
- Defined contribution plan such as Provident fund, Superannuation Fund, Pension fund and National Pension system.

### Gratuity

The liability or asset recognised in the balance sheet in respect of defined benefit gratuity plans is the present value of the defined benefit obligation at the end of the reporting period less the fair value of plan assets. The defined benefit obligation is calculated annually by actuaries using the projected unit credit method.

The present value of the defined benefit obligation denominated in Rs. is determined by discounting the estimated future cash outflows by reference to market yields at the end of the reporting period on government bonds that have terms approximating to the terms of the related obligation.

The net interest cost is calculated by applying the discount rate to the net balance of the defined benefit obligation and the fair value of plan assets. This cost is included in employee benefit expense in the Statement of Profit and Loss.

Remeasurement gains and losses arising from experience adjustments and changes in actuarial assumptions are recognised in the period in which they occur, directly in other comprehensive income. They are included in retained earnings in the Statement of Changes in Equity and in the balance sheet.

Changes in the present value of the defined benefit obligation resulting from plan amendments or curtailments are recognised immediately in profit or loss as past service cost.

### Compensated absences

Liability in respect of compensated absences is provided for both encashable leave and those expected to be availed. The Company has defined benefit plans for compensated absences for employees, the liability for which is determined on the basis of an actuarial valuation at the end of the year using projected unit credit method. Any gain or loss arising out of such valuation is recognised in the Statement of Profit and Loss as income or expense as the case may be.

Accumulated compensated absences, which are expected to be availed within twelve months from the end of the year are treated as short term employee benefits. The obligation towards the same is measured at the expected undiscounted cost of accumulated compensated absences expected to be availed based on the unutilised entitlement at the year end.

### Provident fund

The Company makes contribution to the "NIIT Limited Employees' Provident Fund Trust" for certain entities in India, which is a defined benefit plan to the extent that the Company has an obligation to make good the shortfall, if any, between the return from the investments of the trust and the notified interest rate. The Company's obligation in this regard is actuarially determined using projected unit credit method and provided for if the circumstances indicate that the Trust may not be able to generate adequate returns to cover the interest rates notified by the Government.

The Company's contribution towards Provident Fund is charged to Statement of Profit and Loss.

### Superannuation fund

The Company makes defined contribution to the Trust established for the purpose by the Company towards superannuation fund maintained with Life Insurance Corporation of India. The Company has no further obligations beyond its monthly contributions. Contribution made during the year is charged to Statement of Profit and Loss.

### Pension Fund

The Company makes defined contribution to a government administered pension fund towards it's pension plan on behalf of its employees. The Company has no further obligations beyond its monthly contributions. The contribution towards Employee Pension Scheme is charged to Statement of Profit and Loss.

### National Pension System

The Company makes defined contribution towards National Pension System for certain employees for which Company has no further obligation. Contributions made during the year are charged to Statement of Profit and Loss.

### x) Share based payments - Employee stock option plan (ESOP)

The Company operates equity settled employee share based employee settled plan. The fair value of options granted under the 'NIIT Employee Stock Option Plan 2005' is recognised as an employee benefits expense with a corresponding increase in equity. The total amount to be expensed is determined by reference to the fair value of the options granted:

• including any market performance conditions (e.g., the entity's share price)



- excluding the impact of any service and non-market performance vesting conditions (e.g. profitability, sales growth targets and remaining an employee of the entity over a specified time period), and
- including the impact of any non-vesting conditions (e.g. the requirement for employees to save or holdings shares for a specific period of time).

The total expense is recognised over the vesting period, which is the period over which all of the specified vesting conditions are to be satisfied. At the end of each period, the entity revises its estimates of the number of options that are expected to vest based on the non-market vesting and service conditions. It recognises the impact of the revision to original estimates, if any, in profit or loss, with a corresponding adjustment to equity.

### y) Share capital

### Equity share capital

Issuance of ordinary shares are recognised as equity share capital in equity. Incremental costs directly attributable to the issuance of new equity shares are recognised as a deduction from equity, net of any tax effects.

### z) Dividends

The final dividend on shares is recorded as a liability on the date of approval by the shareholders and interim dividends are recorded as a liability on the date of declaration by the Company's Board of Directors.

The Company declares and pays dividends in Indian rupees. Companies are required to pay/distribute dividend after deducting applicable taxes. The remittance of dividends outside India is governed by Indian law on foreign exchange and is also subject to withholding tax at applicable rates.

### aa) Earnings per share

### (i) Basic earnings per share

Basic earnings per share is calculated by dividing the profit attributable to owners of the Company by the weighted average number of equity shares outstanding during the financial year.

### (ii) Diluted earnings per share

Diluted earnings per share adjusts the figures used in the determination of basic earnings per share to take into account:

- the after income tax effect of interest and other financing costs associated with dilutive potential equity shares, and
- the weighted average number of additional equity shares that would have been outstanding assuming the conversion of all dilutive potential equity shares.

### ab) Fair value measurement

Fair value is the price that would be received to sell an asset or paid to transfer a liability in an orderly transaction between market participants at the measurement date. The fair value measurement is based on the presumption that the transaction to sell the asset or transfer the liability takes place either:

- In the principal market for the asset or liability, or
- In the absence of a principal market, in the most advantageous market for the asset or liability.

The principal or the most advantageous market must be accessible to/ by the Company.

All assets and liabilities for which fair value is measured or disclosed in the financial statements are categorised within the fair value hierarchy, described as follows, based on the lowest level input that is significant to the fair value measurement as a whole:

Level 1: Level 1 hierarchy includes financial instruments measured using quoted prices. This includes listed equity instruments, traded bonds and mutual funds that have quoted price. The fair value of all equity instruments (including bonds) which are traded in the stock exchanges is valued using the closing price as at the reporting period. The mutual funds are valued using the closing net asset value.

Level 2: The fair value of financial instruments that are not traded in an active market (for example foreign exchange forward contracts) is determined using valuation techniques which maximize the use of observable market data and rely as little as possible on entity-specific estimates. If all significant inputs required to fair value an instrument are observable, the instrument is included in level 2.

Level 3: If one or more of the significant inputs is not based on observable market data, the instrument is included in level 3. This is the case for unlisted equity securities, contingent consideration and indemnification asset included in level 3.



For assets and liabilities that are recognised in the financial statements on a recurring basis, the Company determines whether transfers have occurred between levels in the hierarchy by reassessing categorisation (based on the lowest level input that is significant to the fair value measurement as a whole) at the end of each reporting period.

For the purpose of fair value disclosures, the Company has determined classes of assets and liabilities on the basis of the nature, characteristics and risks of the asset or liability and the level of the fair value hierarchy as explained above.

The Company measures financial instruments, such as, investments (other than investment in subsidiaries), at fair value at each reporting date.

### ac) Critical accounting estimates and judgements

In preparing these financial statements, management has made judgements, estimates and assumptions that affect the application of accounting policies and the reported amounts of assets, liabilities, income and expenses. Actual results may differ from these estimates.

Estimates and underlying assumptions are reviewed on an ongoing basis. Revisions to accounting estimates are recognised prospectively.

Information about significant areas of estimation/uncertainty and judgements in applying accounting policies that have the most significant effect on the financial statements are as follows:

- measurement of defined benefit obligations: key actuarial assumptions refer notes 2w and 26.
- measurement of useful life and residual values of property, plant and equipment -refer note 20 and 3.
- judgement required to determine grant date fair value technique -refer notes 2x and 27.
- fair value measurement of financial instruments refer notes 2ab and 28.
- judgement required to determine probability of recognition of deferred tax assets refer note 2g.

There are no assumptions and estimation uncertainties that have a significant risk of resulting in a material adjustment within the next financial year.

### ad) Exceptional items

Exceptional items refer to items of income or expense within the income statement that are of such size, nature or incidence that their separate disclosure is considered necessary to explain the performance for the period.

Materiality threshold can be used to select items to be disclosed as exceptional on case to case basis. This threshold would be applied separately for standalone as well as consolidated financial statements. However, in case an item qualifies for disclosure in standalone financial statements but not in consolidated financial statements or vice versa, this would need to be evaluated on case to case basis.

Basis the above analysis, mainly following items would be evaluated for disclosure as exceptional items:

- Business Combination: Impact of one-time accounting policy alignment / unusual write off / impairment of assets arising as a result of business combination, including transaction cost.
- b) Fair valuation gains on business combination.
- c) Reassessment / Change in life of asset (in case of re-evaluation of business/product, impact of all assets specific to that business/product to be considered for applying the threshold).
- d) Disputed regulatory / tax levies including tax rate change having retrospective impact (other than impact on account of restatement of deferred tax asset / liability for tax rate change) – only impact for the past periods to be disclosed as exceptional.
- e) Provision for other than temporary diminution in the value of non-current investment.
- f) Shareholders' dispute settlement arising out of merger / acquisition transactions.
- g) Write-downs of inventories to net realisable value or of property, plant and equipment to recoverable amount, as well as reversals of such write-downs.
- h) Restructurings of the activities of an entity and reversals of any provisions for the costs of restructuring.

In case of other significant item of income or expense, not covered above, the same would be evaluated on a case to case basis for disclosure under exceptional items.



### ae) Non-current assets held for sale and discontinued operations

Non-current assets (or disposal Company) are classified as held for sale if their carrying amount will be recovered principally through a sale transaction rather than through continuing use and a sale is considered highly probable. They are measured at the lower of their carrying amount and fair value less cost to sell, except for assets such as deferred tax assets, assets arising from employee benefits, financial assets and contractual rights under insurance contracts, which are specifically exempt from this requirement.

An impairment loss is recognised for any initial or subsequent write-down of the asset (or disposal Company) to fair value less costs to sell. A gain is recognised for any subsequent increase in fair value less costs sell of an asset (or disposal Company), but not in excess of any cumulative impairment loss previously recognised. A gain or loss not previously recognised by the date of the sale of the non-current asset (or disposal Company) is recognised at the date of derecognition.

Non-current assets (including those that are part of a disposal Company) are not depreciated or amortised while they are classified as held for sale. Interest and other expenses attributable to the liabilities of a disposal Company classified as held for sale continue to recognised.

Non-current assets classified as held for sale and the assets of a disposal Company classified as held for sale are presented separately from the other assets in balance sheet. The liabilities of a disposal Company classified as held for sale are presented separately from other liabilities in balance sheet.

A discontinued operations is a component of the entity that has been disposed off or is classified as held for sale and that represents a separate major line of business or geographical area of operations, is part of a single co-ordinated plan to dispose off such a line of business or area of operations, or is a subsidiary acquired exclusively with a view to resale. The results of discontinued operations are presented separately in the statement of profit and loss.

(Amount in Rs. Millions, unless otherwise stated)

Contd..

3. Property, Plant and Equipment ar	nd Capital	ipment and Capital work-in-progress	lress								
		Land	Building	Plant 8.	l accebold	Euroitura 8.		Office	Total tangible assets	Capital	Total
Particulars	Freehold	Leasehold (Footnote i)	(Footnote ii)	Equipments	Improvements	Fixtures	Vehicles	Equipments	other than Capital Work-in- Progress	Work-in- Progress	tangible assets
Year ended March 31, 2021											
Gross carrying amount											
Opening gross carrying amount	741.99	6.93	604.93	279.24	124.83	55.64	11.06	24.28	1,848.90	1.03	1.03 1,849.93
Additions				32.52		3.69		3.22	39.43		39.43
Disposals/Sale		1		17.08	59.55	11.63	1.14	3.12	92.52	1.03	93.55
Closing gross carrying amount (A)	741.99	6.93	604.93	294.68	65.28	47.70	9.92	24.38	1,795.81	•	1,795.81
Accumulated depreciation											
Opening accumulated depreciation		0.95	44.77	194.62	119.70	37.93	5.82	13.21	417.00		417.00
Depreciation charged during the year		0.07	11.44	43.05	4.72	5.09	1.48	3.34	69.19		69.19
Disposals/Sale	1	'	I	16.35	59.41	11.06	1.12	2.24	90.18	I	90.18
Closing accumulated depreciation (B)		1.02	56.21	221.32	65.01	31.96	6.18	14.31	396.01		396.01
Net Carrying Amount (A-B)	741.99	5.91	548.72	73.36	0.27	15.74	3.74	10.07	1,399.80	•	1,399.80
Year ended March 31, 2022											
Gross carrying amount											
Opening gross carrying amount	741.99	6.93	604.93	294.68	65.28	47.70	9.92	24.38	1,795.81	'	1,795.81
Additions		I		78.81	0.28	0.37	15.73	0.07	95.26		95.26
Disposals/Sale	1			9.25	2.10	2.57	2.70	0.04	16.66	1	16.66
Closing Gross Carrying Amount (C)	741.99	6.93	604.93	364.24	63.46	45.50	22.95	24.41	1,874.41	-	1,874.41
Accumulated Depreciation											
Opening accumulated depreciation	'	1.02	56.21	221.32	65.01	31.96	6.18	14.31	396.01	'	396.01
Depreciation charged during the year		0.07	11.44	45.59	0.23	4.18	1.28	3.46	66.25		66.25
Disposals/Sale				8.69	2.10	2.03	2.70	0.02	15.54		15.54
Closing accumulated depreciation (D)	'	1.09	67.65	258.22	63.14	34.11	4.76	17.75	446.72		446.72
Net Carrying Amount (C-D)	741.99	5.84	537.28	106.02	0.32	11.39	18.19	6.66	1,427.69		1,427.69
Footnotes:											

Leasehold land represents 25 acres of land at Teksil Behror, District Alwar is allotted for education purpose. The Company has filed an application seeking approval to transfer this land with the allotment authority, Government of Rajasthan. Ξ

Building includes 10 shares of Rs. 50 each in the Guru Vidya Co-operative Housing Society Limited. Building includes 10 shares of Rs. 50 each in the Guru Vic (iii) For details of assets pledged as security [Refer note 14(i)].





Contd..

# Notes to the Standalone Financial Statements for the year ended March 31, 2022

(Amount in Rs. Millions, unless otherwise stated)

Particulars	Amount
Year ended March 31, 2021	
Gross carrying amount	
Opening gross carrying amount	0.56
Closing Gross Carrying Amount	0.56
Year ended March 31, 2022	
Gross carrying amount	
Opening gross carrying amount	0.56
Closing Gross Carrying Amount	0.56

(i) The Company has not generated any rental income from the investment property, since inception.

(ii) The Company's investment property consist of one piece of Land in district Mehsana, Gujarat, India. The management has determined that the investment property consist of only one classes of assets – Land – based on the nature, characteristics and risks of property.

### 5(i) Intangible Assets, Goodwill and Intangible assets under development

Particulars	Educational Content/ Products Internally Generated	Software Acquired	Total intangibles assets other than Goodwill and intangibles assets under development	Goodwill (refer footnote iii)	Intangible assets under development (footnote i)	Total Intangible assets
Year ended March 31, 2021						
Gross carrying amount						
Opening gross carrying amount	584.08	191.24	775.32	18.35	76.32	869.99
Additions	112.48	-	112.48	-	52.58	165.06
Transfer	-	-	-	-	112.48	112.48
Disposals/Sale	-	75.95	75.95	-	-	75.95
Closing gross carrying amount (A)	696.56	115.29	811.85	18.35	16.42	846.62
Accumulated amortisation and						
impairment						
Opening accumulated amortisation and impairment	414.69	156.71	571.40	-	-	571.40
Amortisation charge for the year	115.64	31.19	146.83	-	-	146.83
Disposals/Sale	-	75.70	75.70	-	-	75.70
Closing accumulated amortisation (B)	530.33	112.20	642.53	-	-	642.53
Net carrying amount (A-B)	166.23	3.09	169.32	18.35	16.42	204.09
Year ended March 31, 2022						
Gross carrying amount						
Opening gross carrying amount	696.56	115.29	811.85	18.35	16.42	846.62
Additions	52.05	14.73	66.78	-	96.74	163.52
Transfer	-	-	-	-	52.05	52.05
Disposals/Sale	-	-	-	-	-	-
Closing gross carrying amount (C)	748.61	130.02	878.63	18.35	61.11	958.09
Accumulated Amortisation and						
Impairment						
Opening accumulated amortisation and impairment	530.33	112.20	642.53	-	-	642.53
Amortisation charge for the year	92.28	7.57	99.85	-	-	99.85
Impairment charge for the year	-	-	-	18.35	-	18.35
Disposals/Sale	-	-	-	-	-	-
Closing accumulated amortisation (D)	622.61	119.77	742.38	18.35	-	760.73
Net carrying amount (C-D)	126.00	10.25	136.25	-	61.11	197.36

### Footnotes:-

(i) Refer note 6 for cost incurred during the year on internally generated intangible assets.

(ii) For details of assets pledged as security [Refer note 14(i)].

(iii) The recoverable amount of the Perceptron Labs CGU has been determined based on a value in use calculation using cash flow projections approved by senior management. Based on which, it was concluded that the carrying value exceeds the recoverable amount. As a result of this analysis, the Company has recognised an impairment charge of Rs. 18.35 Million against goodwill in the statement of profit and loss for the year ended March 31, 2022. The Company has considered discount rate of 11.75% and long term growth rate as nil.



(Amount in Rs. Millions, unless otherwise stated)

Reconciliation of Depreciation and Amortisation charged to Statement of Profit and	March 31, 2022	March 31, 202
Loss (Continuing and discontinued operations)		
Depreciation and amortisation recognised in statement of profit and loss under the		
head depreciation and amortisation expenses		
(i) Depreciation on Property, plant and equipment	66.25	69.19
(ii) Amortisation/Impairment on Intangible assets	118.20	146.83
(iii) Depreciation on Right-of-use Assets	26.96	51.60
Total (A)	211.41	267.68
Depreciation / Amortisation recognised in statement of profit and loss of Discontinued		
operations		
(i) Depreciation / Amortisation on Property, plant and equipment and Intangible assets	0.04	0.30
(ii) Depreciation on Right-of-use Assets	-	0.28
Total (B)	0.04	0.64
Depreciation / Amortisation recongnised in statement of profit and loss as continuing operations (A-B)	211.37	267.0

### 6 Intangible assets under development

The Company internally develops software tools, platforms and content / courseware. The management estimates that this would result in enhanced productivity and offer more technology based learning products / solutions to the customers in future. The Company is confident of its ability to generate future economic benefits out of the above mentioned assets. The costs incurred during the year towards the development are as follows:

	Year	Year ended	
Description	March 31, 2022	March 31, 2021	
Opening Balance	16.42	76.32	
Add:-Expenses capitalised during the year			
Salary and other Employee Benefits	62.97	34.45	
Professional & Technical Outsourcing Expenses	26.13	18.13	
Other expenses	7.64	-	
Less:-Intangible assets capitalised during the year	(52.05)	(112.48)	
Closing Balance	61.11	16.42	
Anning of Designate			

Ageing of Projects

Projects in progress	Less than 1 year	1-2 years	2-3 years	More than 3 years	Total
March 31, 2022	50.95	10.16	-	-	61.11
March 31, 2021	16.42	-	-	-	16.42

7 Leases

7(i) The following are the amounts recognised in the statement of profit and loss for short term leases:

	Year e	ended
Particulars	March 31, 2022	March 31, 2021
In respect of Premises*	2.51	2.67
In respect of Equipments**	50.86	39.99
In respect of Vehicles	1.97	2.94
	55.34	45.60

\* Includes payment in respect of premises for office and employee accommodation.

\*\* Includes payment in respect of computers, printers and other equipments.



Contd..

## Notes to the Standalone Financial Statements for the year ended March 31, 2022

(Amount in Rs. Millions, unless otherwise stated)

### 7(ii) Right-of-use Assets / (Lease Liabilities)

The following are the carrying amount of right-of-use assets recognised and movement :

Particulars	Building	Vehicle	Total
As at April 1, 2020	380.31	36.24	416.55
Additions / Modifications	18.04	7.43	25.47
Deletion [Refer note 24(i)]	(292.35)	(3.19)	(295.54)
Depreciation	(36.61)	(15.05)	(51.66)
As at March 31, 2021	69.39	25.43	94.82
Additions / Modifications	5.57	3.94	9.51
Deletion	(5.50)	(2.99)	(8.49)
Depreciation	(14.70)	(12.26)	(26.96)
As at March 31, 2022	54.76	14.12	68.88

### The following are the carrying amount of lease liabilities and movement:

Particulars	Total
As at April 01, 2020	428.56
Additions / Modifications	24.77
Deletion [Refer note 24(i)]	(309.05)
Accretion of interest	16.46
Payments	(51.28)
Rent concession*	(7.92)
As at March 31, 2021	101.54
Additions / Modifications	9.38
Deletion	(9.06)
Accretion of interest	7.98
Payments	(31.25)
Rent concession*	(1.21)
As at March 31, 2022	77.38

\*During the year, the Company has availed rent concessions of Rs. 1.21 Million (Previous year Rs. 7.92 Million) from lessors on account of COVID-19 and recorded the same as other income and exceptional income respectively in the statement of profit and loss consequent to amendment in Ind AS 116 "Leases" [Refer notes 18 and 24(ii)].

### The following is the break-up of current and non-current lease liabilities:-

Particulars	March 31, 2022	March 31, 2021
Current Lease liabilities	18.73	26.33
Non-Current Lease liabilities	58.65	75.21
Total	77.38	101.54

### The following are the amounts recognised in the statement of profit and loss:-

Particulars	March 31, 2022	March 31, 2021
Depreciation expenses of right-of-use assets*	26.96	51.38
Interest expense on lease liabilities (Refer note 20)**	7.98	16.39
Gain on termination of Leases (Net) [Refer notes 18 and 24(i)] #	(0.89)	(25.60)
Total	34.05	42.17

There are only fixed rental payable as per the terms of the contracts.

\*Excluding depreciation charged in discontinued operations in statement of profit and loss Rs. Nil (Previous year Rs. 0.28 Million). \*\*Excluding Interest on lease liabilities charged in discontinued operations in statement of profit and loss Rs. Nil (Previous year Rs. 0.07 Million).

#Includes Rs. Nil (Previous year Rs. 25.42 Million) recognised as exceptional items in the statement of profit and loss [Refer note 24(i)].

### The table below provides details regarding the contractual maturities of lease liabilities:

Particulars	March 31, 2022	March 31, 2021
Less than one year	18.73	26.33
One to two years	14.43	20.71
More than two years	44.22	54.50
Total	77.38	101.54



(Amount in Rs. Millions, unless otherwise stated)

8	Finan	cial .	Assets
0	I IIIUII	ciui i	

8(i) Investments

()		As at			
A.	Non-Current Investment	March 31, 2022	March 31, 2021		
	Investments in equity instruments (fully paid)				
	Unquoted in subsidiary companies: In Subsidiary Companies				
	-Equity				
	(Valued at cost)				
	10,662,113 (Previous year : 10,662,113) shares of US \$ 1 each fully paid-up in NIIT (USA) Inc., USA [Refer footnote (v)]	478.15	478.15		
	10,000,000 (Previous year : 10,000,000) Equity Shares of NGN 1 each fully paid-up in NIIT West Africa Limited, Nigeria	8.37	8.37		
	Less: Provision for impairment in value of Investment	(8.37)	(8.37)		
	5,541,000 (Previous year : 5,541,000) shares of MYR 1 each fully paid-up in NIIT Malaysia SDN. BHD, Malaysia	91.66	91.66		
	2,400,000 (Previous year : 2,400,000) shares of US\$ 1 each fully paid-up in NIIT GC Limited, Mauritius	389.07	389.07		
	4,150,000 (Previous year : 4,150,000) shares of Euro 1 each fully paid-up in NIIT Ireland Limited, Ireland	357.73	357.73		
	155,000 (Previous year : 155,000) shares of GBP 1 each fully paid-up in NIIT Limited, UK	13.10	13.10		
	115,564,072 (Previous year : 115,564,072) shares of Rs. 10 each fully paid-up in NIIT Learning Systems Limited, India [Formerly known as Mindchampion Learning Systems Limited] [Refer footnote (iii)]	1,274.78	1,274.78		
	Less: Provision for impairment in value of Investment [Refer note 24(iii)]	(1,253.50)	(1,253.50)		
		21.28	21.28		
	8,162,500 (Previous year : 8,162,500) shares of Rs. 10 each fully paid-up in NIIT Institute of Finance Banking and Insurance Training Limited, India	85.98	85.98		
	22,000,000 (Previous year : 22,000,000) shares of Rs. 10 each fully paid-up in NIIT Institute of Process Excellence Limited, India	220.00	220.00		
	Less:- Interim Amount received pursuant to liquidation process of entity [Refer footnote (i)]	(220.00)	(220.00)		
	Nil (Previous year : 60,000,000) shares of Rs. 10 each fully paid-up in NIIT Yuva Jyoti		482.55		
	Limited, India [Refer footnote (ii)] Less: Provision for impairment in value of Investment [Refer footnote (ii)]	-	(482.55)		
		-			
	525,000 (Previous year : Nil) shares of Rs. 10 each fully paid-up in RPS Consulting Private Limited, India [Refer footnote (iv)]	832.39	-		
	Total Non-Current Investments	2,269.36	1,436.97		
В.	Current Investment				
(i)	Carried at Fair Value through statement of profit and loss [Quoted]				
	Investment in Mutual Funds	5,688.16	6,313.65		
(ii)	Carried at amortised cost [Unquoted]				
	Investment in term deposits with Financial Institution	1,447.00	2,220.78		
	Total Current Investments	7,135.16	8,534.43		
		- 100	5 (05		
	Aggregate amount of Unquoted Investments	5,198.23	5,622.17		
	Less: Aggregate of Interim Amount received pursuant to liquidation process of entity Less: Aggregate Provision for impairment in the value of Investments	(220.00) (1,261.87)	(220.00) (1,744.42)		
	Total Unquoted Investments	3,716.36	3,657.75		
	Aggregate amount of Quoted Investments at market value	5,688.16	6,313.65		
	Total Quoted Investments	5,688.16	6,313.65		
	Total Investments	9,404.52	9,971.40		



Contd.

# Notes to the Standalone Financial Statements for the year ended March 31, 2022

### (Amount in Rs. Millions, unless otherwise stated)

### Footnotes:-

cancelled

- (i) On February 19, 2020, the members of the NIIT Institute of Process Excellence Limited passed a special resolution at the extra-ordinary general meeting of the Company to liquidate the Company by way of voluntary liquidation. The Company shall from the date of the commencement of liquidation i.e. February 19, 2020, cease to carry on its business except as far as required for the beneficial winding up of its business. During the process of liquidation, the Liquidator had distributed an interim amount of Rs. 220 Million to the Shareholder (NIIT Limited), post realisation of assets and payment of liabilities. The voluntary liquidation of NIPE is in progress.
- (ii) On February 19, 2020, the members of the NIIT Yuva Jyoti Limited (NYJL) passed a special resolution at the extra-ordinary general meeting of the Company to liquidate the Company by way of voluntary liquidation. The Company shall from the date of the commencement of liquidation i.e. February 19, 2020, cease to carry on its business except as far as required for the beneficial winding up of its business. During the year, NCLT vide its order dated February 25, 2022, read with the rectification order dated March 23, 2022 approved the dissolution of NYJL with effect from February 25, 2022. Consequent to the above, all the shares held by the Company in NYJL were
- (iii) During the financial year 2019-20, the Company decided to divest NIIT Learning Systems Limited (NLSL) [Formerly known as Mindchampion Learning Systems Limited], to a strategic or financial investor. Therefore as per provisions of Ind AS 105 - 'Non-current assets held for sale and Discontinued Operations', the investment made by the Company in NLSL was classified as 'Asset held for Sale'.

The Board of Directors in its meeting held on January 28, 2022 decided not to pursue the process of divestment of NLSL and leverage its assets and resources of the company for its offerings in the education sector and house the CLG Business Undertaking under the Scheme. Consequently, as per Ind AS 105 the investment of NLSL has been reclassified as non-current investment with corresponding restatement in the previous year [Refer note 38(ix)].

- (iv) During the year, the Company entered into Share Purchase Agreement and other transaction documents with RPS Consulting Private Limited ("RPS") and promoters/existing shareholders of RPS to acquire 70% equity shareholding (on a fully diluted basis) for a consideration of Rs. 826.61 Million. The remaining 30% shareholding of RPS will be acquired by the Company in next 2 tranches based on achievement of certain financial milestones in terms of the transaction documents. Acquisition related cost of Rs. 5.78 Million that are directly attributable to the acquisition of investment in RPS, has been added to the cost of the investment and other indirect cost has been recognised as an exceptional item in the statement of profit and loss for the year ended March 31, 2022.
- (v) The Board of Directors of the Company at its meeting held on June 4, 2021, approved the merger of Eagle International Institute, Inc., USA (step down subsidiary of the Company) with its holding company i.e. NIIT (USA) Inc., USA (a wholly owned subsidiary of the Company). The merger has been made effective from July 1, 2021.

		As at						
8(ii)	Other Financial Assets	March 31, 2022	March 31, 2021	March 31, 2022	March 31, 2021			
		Non-C	urrent	Cu	rrent			
a)	Security Deposits							
	Unsecured, considered good	5.48	3.68	2.20	7.87			
	Unsecured, considered doubtful	14.39	14.39	-	-			
	Less: Allowance for doubtful deposits	(14.39)	(14.39)					
		5.48	3.68	2.20	7.87			
b)	Contract Assets - Unbilled Revenue							
	Unsecured, considered good (Refer note 17.1) *	-	-	158.48	140.94			
	Unsecured, considered doubtful	-	-	91.31	48.03			
	Less: Allowance for doubtful unbilled revenue			(91.31)	(48.03)			
	(Refer note 29)							
				158.48	140.94			
c)	Interest Receivable							
	Interest Accrued on bank and other deposits	0.20	-	106.15	232.71			
		0.20		106.15	232.71			
d)	Derivative Assets (Refer note 29)	-	-	16.20	26.34			
				16.20	26.34			
e)	Other Receivables							
	Other Receivables	-	-	196.77	269.57			
	Receivables from related parties	-	-	166.77	109.93			
	Unsecured, considered doubtful	-	-	11.47	7.23			
	Less: Allowance for doubtful receivables	-	-	(11.47)	(7.23)			
				363.54	379.50			
f)	Bank deposits							
	With remaining maturity of less than 12 months	-	-	877.50	373.07			
	With remaining maturity of more than 12 months**	39.25	-	-	-			
		39.25		877.50	373.07			
		44.93	3.68	1,524.07	1,160.43			

\*Includes unbilled revenue from related parties Rs. 1.80 Million (Previous year Rs. Nil).

\*\*Deposit of Rs. 0.25 Million (Previous year Rs. Nil) pledged as margin money with bank for issuance of bank guarantees.



### (Amount in Rs. Millions, unless otherwise stated) Ageing of unbilled revenue from transaction date as at March 31, 2022

Particulars	Less than 6 Months	6 months - 1 year	1-2 years	2-3 years	More than 3 years	Total
Undisputed Unbilled revenue - Considered Good	150.77	7.71	-	-	-	158.48
Undisputed Unbilled revenue - Credit impaired	-	-	0.30	1.83	89.18	91.31
Total	150.77	7.71	0.30	1.83	89.18	249.79
Less: Allowance for doubtful unbilled revenue						(91.31)
Total Unbilled Revenue						158.48

### Ageing of unbilled revenue from transaction date as at March 31, 2021

Particulars	Less than 6 Months	6 months - 1 year	1-2 years	2-3 years	More than 3 years	Total
Undisputed Unbilled revenue - Considered Good	101.36	2.73	1.83	-	35.02	140.94
Undisputed Unbilled revenue - Credit impaired	-	-	-	-	48.03	48.03
Total	101.36	2.73	1.83	-	83.05	188.97
Less: Allowance for doubtful unbilled revenue						(48.03)
Total Unbilled Revenue						140.94

		As	at
8(iii)	Trade Receivables	March 31, 2022	March 31, 2021
		Curr	ent
	Unsecured, considered good		
	Trade Receivables	425.93	250.84
	Receivables from related parties	463.97	477.78
	Unsecured - credit impaired	312.92	329.79
	Less: Allowance for doubtful debts (Refer note 29)	(312.92)	(329.79)
		889.90	728.62

Trade receivables are non-interest bearing and are generally on terms of 30 to 90 days.

### Ageing of Trade Receivables as at March 31, 2022

		Outstanding for following periods from due date of payment					
Particulars	Not due	Less than 6 Months	6 months - 1 year	1-2 years	2-3 years	More than 3 years	Total
Undisputed Trade Receivables - Considered Good	816.95	67.63	4.68	-	0.64	-	889.90
Undisputed Trade Receivables – credit impaired	0.18	0.39	0.91	0.37	11.56	299.51	312.92
Total	817.13	68.02	5.59	0.37	12.20	299.51	1,202.82
Less: Allowance for doubtful debts							(312.92)
Total Trade Receivables							889.90

### Ageing of Trade Receivables as at March 31, 2021

		Outstanding for following periods from due date of payment					
Particulars	Not due	Less than 6 Months	6 months - 1 year	1-2 years	2-3 years	More than 3 years	Total
Undisputed Trade Receivables - Considered Good	624.47	38.55	21.81	43.79	-	-	728.62
Undisputed Trade Receivables – credit impaired	0.19	0.18	1.75	19.04	6.46	302.17	329.79
Total	624.66	38.73	23.56	62.83	6.46	302.17	1,058.41
Less: Allowance for doubtful debts							(329.79)
Total Trade Receivables					728.62		



(Amount in Rs. Millions, unless otherwise stated)

		As	at
8(i∨)	Cash and Cash Equivalents	March 31, 2022	March 31, 2021
		Curr	ent
	Balance with banks		
	-Current accounts	57.99	32.64
	-Deposits with original maturity of less than 3 months*	-	25.00
		57.99	57.64

\*Short term Deposits are made with banks for varying periods of up to three months depending on the immediate cash requirements of the Company and to earn interest at the respective short term deposit rates.

		As	at
8(v)	Bank Balances other than above	March 31, 2022	March 31, 2021
	Bank deposits -With original maturity of more than 3 months and upto 12 months*	930.23	2.931.00
	Dividend accounts	10.43	10.86
		940.66	2,941.86

\*Deposit of Rs. 0.10 Million (Previous year Rs. 2.24 Million) pledged as margin money with bank for issuance of bank guarantees. Deposits are made with banks for varying periods, depending on the immediate cash requirements of the Company and to earn interest at the respective term deposit rates.

9	Tax Assets (Net)	As	at
9(i)	Deferred tax assets/ liabilities	March 31, 2022	March 31, 2021
	Deferred Tax Assets		
	The balance comprises temporary differences attributable to:		
	Provision for Employee benefits	69.22	74.01
	Provision for Doubtful debts, Unbilled revenue, inventory & other assets	106.08	99.99
	Provision for Contingency	11.22	11.22
	Difference between carrying value of Property, plant and equipment and intangible assets in the financial statements and as per the Income Tax	75.74	94.36
	Difference between carrying value of right-of-use assets and lease liabilities as per Ind AS 116 in the financial statements and as per the Income Tax	2.14	1.69
	Long Term Capital Loss upon NIIT Yuva Jyoti Limited (NYJL) Liquidation [Refer notes (b) below and 8(i)]	179.51	-
	Scheme related expenses	4.91	-
	Deferred Tax Liabilities		
	Unrealised gain on Investment marked to market	(203.51)	(174.92)
	Others	(0.18)	
	Net Deferred Tax Assets recognised	245.13	106.35

a) Deferred Tax Assets and Liabilities are being offset as they relate to taxes on income levied by the tax jurisdiction in India.

b) Based on the expected return on investments as per future business plan, the Company has recognised Deferred Tax Asset of Rs. 179.51 Million on long term capital losses on cancellation of shares of NYJL [Refer note 25(b)].

### The movement in deferred tax assets during the year is as follows:

Particulars	Amount
Opening balance as at April 1, 2020	198.05
Movement during the year recognised in statement of profit and loss	(104.67)
Movement during the year recognised in other comprehensive income	12.97
As at March 31, 2021	106.35
Movement during the year recognised in statement of profit and loss	111.01
Movement during the year recognised in other comprehensive income	16.88
Movement during the year recognised in statement of profit and loss from discontinued operations (Refer note 37)	10.89
As at March 31, 2022	245.13

			at		
9(ii)	Income tax assets / (liabilities) (Net)	March 31, 2022	March 31, 2021	March 31, 2022	March 31, 2021
		Non-C	Non-Current		ent
	Advance Income Tax	439.52	1,911.16	-	51.05
	Less : Provision for Income Tax	(121.46)	(1,516.39)	-	(59.26)
		318.06	394.77	-	(8.21)



		(Amount in Rs. Millions, unless otherwise stated As at				
0	Other Assets	March 31, 2022	March 31, 2021	March 31, 2022	March 31, 2021	
		Non-C	Current	Cur	rent	
	Capital Advances					
	Unsecured, considered good	16.51	-	-		
		16.51				
	Advances to Suppliers in cash or in kind					
	Unsecured, considered good	-	-	17.78	19.04	
	Unsecured, considered doubtful	-	-	7.81	9.74	
	Less: Allowance for doubtful advances	-	-	(7.81)	(9.74	
				17.78	19.04	
)	Other Advances recoverable in cash or in kind					
	Unsecured, considered good*	0.28	0.05	8.17	7.45	
	Unsecured, considered doubtful	-	-	0.84	1.85	
	Less: Allowance for doubtful advances			(0.84)	(1.85	
		0.28	0.05	8.17	7.45	
	*Includes recoverable from related parties Rs	. 0.26 Million (Previo	us year Rs. 0.48 Millior	ı).		
)	Prepaid expenses					
	Unsecured, considered good	1.44	0.20	106.82	76.99	
		1.44	0.20	106.82	76.99	
	Balances with Government Authorities (net)	-	-	10.20	17.32	
			-	10.20	17.32	
		18.23	0.25	142.97	120.80	
			_	As	at	
1	Inventories		_	March 31, 2022	March 31, 202	
	As at the end of the year					
	Stock-in-trade					
	Education and Training Material*				0.2	
	As at the beginning of the year				0.2	
	Stock-in-trade					
	Education and training material*			0.26	4.8	
				0.26	4.8	
	Decrease in inventories			0.26	4.6	

\* Net of provision for non-moving inventories of Rs. 0.24 Million (Previous year Rs. 1.28 Million).

### 12 Share Capital

### a) Authorised share capital

	Equity shares of Rs. 2 each		Redeemable preference shares of Rs. 100 each		Cumulative redeemable preference shares of Rs. 1 each	
Particulars	Number of	Amount	Number of	Amount	Number of	Amount
	shares		shares		shares	
As at April 1, 2020	411,000,000	822.00	2,500,000	250.00	350,000,000	350.00
Addition during the year	-	-	-	-	-	-
As at March 31, 2021	411,000,000	822.00	2,500,000	250.00	350,000,000	350.00
Addition during the year	-	-	-	-	-	-
As at March 31, 2022	411,000,000	822.00	2,500,000	250.00	350,000,000	350.00



(Amount in Rs. Millions, unless otherwise stated)

### b) Movement in equity share capital

	Equity sha	res
Subscribed and paid up share capital	Number of shares	Amount
As at April 1, 2020*	141,508,401	283.03
Issued during the year (Refer note 27)	836,583	1.67
As at March 31, 2021	142,344,984	284.70
Issued during the year (Refer note 27)	1,397,263	2.79
Shares extinguished on Buyback #	(9,875,000)	(19.75)
As at March 31, 2022	133,867,247	267.74

\* Paid up share capital includes Rs. 0.01 Million originally paid up towards 6,000 forfeited shares.

#During the year, the Company has concluded the buyback of 9,875,000 equity shares at a price of Rs. 240 per equity share ("Buyback") as approved earlier by the Board of Directors on December 24, 2020. Buyback was completed on May 7, 2021 and the equity shares bought back were extinguished on May 11, 2021. Total outflow of Rs. 2,370 Million has been utilised from the share capital, securities premium account and retained earnings, in line with the requirement under the Companies Act 2013. Further tax on Buyback and Buyback related expenses amounting to Rs. 552.12 Million and Rs. 15.12 Million (Previous year: Rs. 16.57 Million) respectively have also been utilised from retained earnings. Additionally, Capital Redemption Reserve of Rs. 19.75 Million (equivalent to nominal value of the equity shares bought back) has been created out of retained earnings, in line with the requirement under the Companies Act 2013. Further tax on Buyback and Consequent to extinguishment of shares so bought back, the paid-up equity share capital has been reduced by Rs. 19.75 Million (Refer note 13).

### c) Terms / rights attached to equity shares

The Company has only one class of equity shares having par value of Rs. 2 per share. Each holder of equity shares is entitled to one vote per share. The Company declares and pays dividends in Indian rupees. The dividend (excluding interim dividend) proposed by the Board of Directors, if any, is subject to the approval of the shareholders in the ensuing Annual General Meeting.

In the event of liquidation of the Company, the holders of equity shares will be entitled to receive remaining assets of the Company, after distribution of all preferential amounts. The distribution will be in proportion to the number of equity shares held by the shareholders.

### d) Shares reserved for issue under options

Information relating to Employee Stock Option Plan, including details of options issued, granted, exercised and lapsed during the financial year and options outstanding at the end of the reporting year, is set out in Note 27.

### e) Details of Shareholders holding more than 5% shares in the Company

	March 3	1, 2022	March 31, 2021	
Particulars	Number of shares	% of holding	Number of shares	% of holding
Rajendra Singh Pawar as Trustee of Pawar Family Trust	22,445,644	16.77%	23,280,989	16.36%
				16.74%
Vijay Kumar Thadani as Trustee of Thadani Family Trust	22,994,229	17.18%	23,830,065	
Nippon Life India Trustee Ltd - A/c Nippon India Small Cap Fund	10,139,961	7.57%	10,130,712	7.12%
Massachusetts Institute of Technology	7,714,530	5.76%	8,820,000	6.20%
Total	63,294,364	47.28%	66,061,766	46.42%

### f) Other details of equity shares for a period of five years immediately preceding March 31, 2022 Equity shares extinguished on buyback

During the financial year 2019-20, the Company bought back 26,800,000 equity shares for an aggregate amount of Rs. 3,350 Million (excluding taxes, fees and expenses) at a price of Rs. 125 per equity share. The equity shares bought back were extinguished on December 23, 2019.

### g) Details of shares held by promoters and Promoter Group

### As at March 31, 2022

Particulars	No. of shares at the beginning of the year	Change during the year	No. of shares at the end of the year	% of Total Shares	% change during the year
Promoters					
Rajendra Singh Pawar	155,000	-	155,000	0.12%	0.00%
Vijay Kumar Thadani	155,000	-	155,000	0.12%	0.00%
Promoter Group					
Rajendra Singh Pawar as Trustee of Pawar Family Trust	23,280,989	(835,345)	22,445,644	16.77%	(3.59%)
Vijay Kumar Thadani as Trustee of Thadani Family Trust	23,830,065	(835,836)	22,994,229	17.18%	(3.51%)



(Amount in Rs. Millions, unless otherwise sto					erwise stated
Particulars	No. of shares at the beginning of the year	Change during the year	No. of shares at the end of the year	% of Total Shares	% change during the year
Arvind Thakur	606,508	(39,679)	566,829	0.42%	(6.54%)
Neeti Pawar and Rajendra Singh Pawar	427,326	-	427,326	0.32%	0.00%
Urvashi Pawar	56,250	-	56,250	0.04%	0.00%
Unnati Pawar	56,242	-	56,242	0.04%	0.00%
Udai Pawar	7,500	-	7,500	0.01%	0.00%
R S Pawar HUF	2,527	-	2,527	0.00%	0.00%
V K Thadani HUF	2,527	-	2,527	0.00%	0.00%
Renu Kanwar and Vandana Katoch	2,339	-	2,339	0.00%	0.00%
Santosh Dogra	1,687	-	1,687	0.00%	0.00%
Renuka Vijay Thadani and Vijay Kumar Thadani	1,000	-	1,000	0.00%	0.00%
Kailash K Singh and Yogesh Singh	750	-	750	0.00%	0.00%
Janki Jamwal and Neeti Pawar	652	-	652	0.00%	0.00%
Janki Jamwal and Pramod Singh Jamwal	562	-	562	0.00%	0.00%
Janki Jamwal and Keerti Katoch	562	-	562	0.00%	0.00%
Rasina Uberoi	15,464	-	15,464	0.01%	0.00%
Rubika Vinod Chablani*	1,687	-	1,687	0.00%	0.00%

\*Mr. Chablani Vinod passed away on November 12, 2021 and shares were transmitted in the name of Second shareholder i.e. Rubika Vinod Chablani on January 7, 2022.

### As at March 31, 2021

Particulars	No. of shares at the beginning of the year	Change during the year	No. of shares at the end of the year	% of Total Shares	% change during the year
Promoters					
Rajendra Singh Pawar	155,000	-	155,000	0.11%	0.00%
Vijay Kumar Thadani	155,000	-	155,000	0.11%	0.00%
Promoter Group					
Rajendra Singh Pawar as Trustee of Pawar Family Trust	23,280,989	-	23,280,989	16.36%	0.00%
Vijay Kumar Thadani as Trustee of Thadani Family Trust	23,830,065	-	23,830,065	16.74%	0.00%
Arvind Thakur	606,508	-	606,508	0.43%	0.00%
Neeti Pawar and Rajendra Singh Pawar	427,326	-	427,326	0.30%	0.00%
Urvashi Pawar	56,250	-	56,250	0.04%	0.00%
Unnati Pawar	56,242	-	56,242	0.04%	0.00%
Udai Pawar	7,500	-	7,500	0.01%	0.00%
R S Pawar HUF	2,527	-	2,527	0.00%	0.00%
V K Thadani HUF	2,527	-	2,527	0.00%	0.00%
Renu Kanwar and Vandana Katoch	2,339	-	2,339	0.00%	0.00%
Santosh Dogra	1,687	-	1,687	0.00%	0.00%
Renuka Vijay Thadani and Vijay Kumar Thadani	1,000	-	1,000	0.00%	0.00%
Kailash K Singh and Yogesh Singh	750	-	750	0.00%	0.00%
Janki Jamwal and Neeti Pawar	652	-	652	0.00%	0.00%
Janki Jamwal and Pramod Singh Jamwal	562	-	562	0.00%	0.00%
Janki Jamwal and Keerti Katoch	562	-	562	0.00%	0.00%
Rasina Uberoi	15,464	-	15,464	0.01%	0.00%
Vinod Chablani and Rubika Vinod Chablani	1,687	-	1,687	0.00%	0.00%



13         Cher Equity         As of           Particulars         March 31, 2022         March 31, 2021           Reserves and Surplus [Refer note 13(i)]         4,962,46         4,962,46           Securities Premium         148,13         67,18           Capital Reserve         7,876,65         10,123,14           Capital Reserves (Refer note 13(ii)]         13,344,87         15,357,28           Other Reserves (Refer note 13(ii)]         8,30         9,42           Hedging Reserve Account         8,30         9,42           Total Other Equity         13,353,17         15,366,90           Opening Balance         4,962,46         4,962,46           Add: Increase / (decrease) during the year         -         4,962,46           Descript Balance         -         4,962,46         -           Add / Isers is         -         -         4,962,46           Securities Premium (Refer footnote (ii)]         -         -         -           Opening Balance         67,18         -         -           Add / Isers is         -         -         -         -           Capital Reserve on ESOP Reserves of ESOP         105,72         48,77         -         -           Capaing Balance         -			(Amount in I	Rs. Millions,	unless other	wise stated)			
Reserves and Surplus [Refer note 13(i)]         4,962,46         4,962,46           Socurities Premium         148,13         67,18           Employees Stock Option Outstanding         264,28         150,90           Reserves and Surplus         7,335         53,60           Other Reserves [Refer note 13(ii)]         13,344,87         15,357,28           Other Reserves [Refer note 13(ii)]         8,30         9,42           Hedging Reserve Account         8,30         9,42           capital Reserves [Refer footnote (ii)]         0,24,24         4,962,46           Opening Bolance         4,962,46         4,962,46           Additions during the year on account of exercise of ESOP         105,72         48,77           Transferred from ESOP reserve and ESOP Resercised         42,41         18,41           Utilization against buyback of shores [Refer note 12(b)]         (67,18)         -           Capining Bolance         150,90         134,60           Add / (less) :         Transferred to rationed carnings [Refer footnote (iii)]         (2,36)         (5,98)           Transferred to rationed carnings [Refer note 12(b)]         (67,18)         148,11         -           Opening Bolance         0,62,12         17,90         150,90           Add / (less) :         Tra	13	Other Equity		As at					
Capital Reserve         4,962.46         4,962.46           Securities Fremium         148.13         67.18           Employees Stock Option Outstanding         7,896.65         10,123.14           Capital Redemption Reserve         7,335         53.60           Other Reserves Refer note 13(ii)         18,348.87         15,357.28           Other Reserve Stock Option Outstanding         8.30         9.62           Capital Reserve Refer footnote (i)         0 Capital Reserve Refer footnote (i)         0.23.48.87         15,366.90           Opening Balance         4,962.46         4,962.46         4,962.46         4,962.46           Add (lices) :         Add (lices) :         4,962.46         4,962.46         4,962.46           Add/lices of (decrease) during the year         5         5         4,962.46         4,962.46           Socurities Premium [Refer footnote (ii)]         0pening Balance         67.18         -         4,962.46           Add/lices (less) :         105.72         48.77         18.40.7         -         67.18         -           Transferred to rectanded carnings [Refer note 12(b)]         (67.18)         148.13         -         67.18         -           Opening Balance         10,9.90         134.60         -         -		Particulars	Marc	h 31, 2022	Marc	h 31, 2021			
Securities Premium         148,13         67,18           Employees Stock Option Outstanding         244,23         150,90           Retoined Earnings         73,35         53,80           Capital Redemption Reserve         73,35         53,80           Other Reserves [Refer note 13(ii)]         8,30         9,62           Hedging Reserve Account         8,30         9,62           Total Other Equity         13,344,87         15,365,28           Opening Balance         4,962,46         4,962,46           Addit Increase / (decrease) during the year         -         4,962,46           Denning Balance         4,962,46         4,962,46           Add / (less) :         -         -           Addition against buyback of shores [Refer note 12(b)]         (67,18         -           Opening Balance         150,90         134,60         -           Add / (less) :         -         -         4,962,46         -           Add / (less) :         -         -         -         -           Caping Balance         105,72         48,77         -           Transferred from ESOP reserve on ESOP exercised         12,42,11         188,13         -           Opening Balance         10,90         134,		Reserves and Surplus [Refer note 13(i)]							
Employees Stock Option Outstanding         264.28         150.90           Retained Earnings         7,896.65         10,123.14           Capital Redemption Reserve         73.35         53.60           Other Reserves [Refer note 13(ii)]         13,344.87         15,357.28           Integrating Reserve Account         8.30         9.62           Total Other Equity         13,353.17         15,366.90           I Capital Reserve [Refer footnote [ii]         0paning Balance         4,962.46         4,962.46           Add litons during the year on account of exercise of ESOP         105.72         48.77         13,46.87           Opening Balance         42.41         18.41         -         4.962.46         -           Add litions during the year on account of exercise of ESOP         105.72         48.77         -           Transferred from ESOP reserve in ESOP exercised         42.41         18.41         -           Utilization against buyback of shares [Refer note 12(b)]         (67.18)         148.13         -         67.18           C Employees Stock Option Outstanding         0paning Balance         10,123.14         9,919.51         -           Add / [less) :-         Transferred to retained earnings [Refer note 27]         89.68         22.79         -         -		Capital Reserve		4,962.46		4,962.46			
Retained Earnings         7,896.65         10,123.14           Capital Redemption Reserve         73.35         53.60           Other Reserves [Refer note 13(ii)]         13,344.87         15,357.28           Hedging Reserve Account         8.30         9.62           13(i) Reserves and Surplus         8.30         9.62           Opening Balance         4,962.46         4,962.46           Addition adving the year         4,962.46         4,962.46           Depring Balance         67.18         -           Add (less) :-         4,962.46         4,962.46           Add (less) :-         67.18         -           Copening Balance         67.18         -           Add (less) :-         67.18         -           Add (less) :-         105.72         48.77           Transferred from ESOP reserve on ESOP exercised         42.41         18.41           Utilization against buyback of shares [Refer note 12(b)]         (67.18)         -           C Employses Slock Option Outstanding         -         68.47         264.28           Opening Balance         68.47         264.28         17.90         150.90           Add (less) :-         -         -         67.18         -		Securities Premium		148.13		67.18			
Capital Redemption Reserve         73.35         53.60           Other Reserves [Refer note 13(ii)]         13,344.87         15,357.28           Hedging Reserve Account         8.30         9.62           Total Other Equity         13,353.17         15,366.90           13(i)         Reserves and Surplus         8.30         9.62           a)         Capital Reserve [Refer footnote (i)]         0.20         March 31, 2022         March 31, 2021           a)         Capital Reserve [Refer footnote (ii)]         0.20         4,962.46         4,962.46           Add (less) :-         4,962.46         4,962.46         4,962.46           Add (less) :-         4,962.46         4,962.46         4,962.46           Add (less) :-         105.72         48.77         15.366.90           Opening Balance         67.18         -         4.962.46           Add (less) :-         105.72         48.77         17.68           Transferred to retained earnings [Refer note 12(b)]         (67.18         148.13         -           Opening Balance         105.90         134.60         484 (less) :-         17.90           Transferred to retained earnings [Refer note 12(b)]         (67.18         148.13         -         67.18 <t< td=""><td></td><td>Employees Stock Option Outstanding</td><td></td><td>264.28</td><td></td><td>150.90</td></t<>		Employees Stock Option Outstanding		264.28		150.90			
Other Reserves (Refer note 13(ii))         13,344.87         15,357.28           Hedging Reserve Account         5.30         9.62           Total Other Equity         13,353.17         15,366.90           13(i) Reserves and Surplus         6.30         9.62           q) Capital Reserve [Refer footnote (ii)]         0         9.30         9.62           Opening Balance         4.962.46         4.962.46         4.962.46           Add: Increase / (decrease) during the year         67.18         -         4.962.46           Depening Balance         67.18         -         4.962.46         -           Add/ (less) :-         105.72         48.77         -         -           Transfered from ESOP reserve on ESOP exercised         42.41         18.41         -         -           Utilization against buyback of shares [Refer note 12(b)]         (67.18)         148.13         -         67.18           C Employees Stock Option Outstanding         -         89.68         22.79         -           Transferred to retained earnings [Refer footnote (iii)]         (2.36)         (5.98)         -         -           Transferred to securities premium on exercise of ESOP         (42.41)         (18.41)         -         -         -         -		Retained Earnings		7,896.65		10,123.14			
Other Reserves (Refer note 13(ii)]           Hedging Reserve Account         8.30         9.62           Total Other Equity         13,353.17         15,366.90           13(i)         Reserves and Surplus         As at           a)         Capital Reserve Refer footnote (i)]         March 31, 2022         March 31, 2021           Opening Balance         4,962.46         4,962.46         4,962.46           Add: Increase / (decrease) during the year         4,962.46         4,962.46         4,962.46           Opening Balance         67.18         -         4,962.46         4,962.46           Add/ (ress) :-         Add / (less) :-         -         -         -           Additions during the year on account of exercise of ESOP         105.72         48.17         -           Opening Balance         42.41         18.41         -         -           Opening Balance         150.90         134.60         -         -           Opening Balance         150.90         134.60         -           Add / (less) :-         -         -         -           Transferred to retained earnings [Refer footnote (iii)]         (2.36)         (5.98)         -           Transferred to retained earnings [Refer footnote (iii)]         2		Capital Redemption Reserve		73.35		53.60			
Hedging Reserve Account         8.30         9.62           Total Other Equity         13,353.17         15,366.90           13(i)         Reserves and Surplus         March 31, 2022         March 31, 2021           c)         Capital Reserve [Refer footnote (ii)]         March 31, 2022         March 31, 2021           Opening Bolance         4,962.46         4,962.46         4,962.46           Add:Increase / (decrease) during the year         -         4,962.46         -         4,962.46           b)         Securities Premium [Refer footnote (ii)]         -         -         4,962.46         -         4,962.46           Add (ress) :-         -         4,962.46         -         4,962.46         -         -         4,962.46           Add (ress) :-         -         -         4,962.46         -         -         4,962.46         -				13,344.87		15,357.28			
Total Other Equity         13,353.17         15,366.90           13(i)         Reserves and Surplus         As at         March 31, 2022         March 31, 2021           a)         Capital Reserve [Refer footnote (ii)]         Opening Balance         4,962.46         4,962.46         4,962.46           Add: Increase / (decrease) during the year         -         4,962.46         4,962.46         -         4,962.46           b)         Securities Premium (Refer footnote (ii))         Opening Balance         -         -         4,962.46         -         4,962.46           Additions during the year on account of exercise of ESOP         105.72         48.77         - <td< td=""><td></td><td></td><td></td><td></td><td></td><td></td></td<>									
As of         13(i) Reserves and Surplus         (Copital Reserve [Refer footnote (i)]         Opening Balance       4,962.46       4,962.46         Add: Increase / (dacrease) during the year       -       4,962.46       -       4,962.46         Dening Balance       4,962.46       -       4,962.46       -       4,962.46         Additions during the year on account of exercise of ESOP       105.72       48.77         Transferred from ESOP reserve on ESOP exercised       42.41       18.41         Utilization agains buyback of shares [Refer note 12(b)]       (67.18)       148.13       -       67.18         C Employees Stock Option Outstanding       Dening Balance       150.90       134.60       Add / (less) :-         Transferred to retorined earnings [Refer footnote [iii]]       (2.36)       (5.98)       Transferred to retorined earnings [Refer note 27)       89.68       22.79         Share based poyments recovered from Subsidiaries       68.47       264.28       17.90       150.90         Opening Balance       10,123.14       9.919.51       Add / (less) :-       7.536.11       7.536.11         Transferred from ESOP Reserve [Refer note 12(b)]       (2.283.07)       -       -       -         Opening Balance       1.97.5<		0.0							
13(i)       Reserves and Surplus       March 31, 2022       March 31, 2021         a)       Copital Reserve [Refer footnote (i)]       4,962.46       4,962.46       4,962.46         Add: Increase / (decrease) during the year       -       4,962.46       -       4,962.46         b)       Securities Premium [Refer footnote (ii)]       -       -       4,962.46       -       4,962.46         c)       Securities Premium [Refer footnote (ii)]       -       -       4,962.46       -       4,962.46       -       4,962.46         b)       Securities Premium [Refer footnote (ii)]       -       -       4,962.46       -       4,962.46       -       4,962.46       -       4,962.46       -       4,962.46       -       4,962.46       -       4,962.46       -       -       4,962.46       -       -       4,962.46       -       -       4,962.46       -       -       4,962.46       -       <		Total Other Equity		13,353.17		15,366.90			
13(i)       Reserves and Surplus       March 31, 2022       March 31, 2021         a)       Copital Reserve [Refer footnote (i)]       4,962.46       4,962.46       4,962.46         Add: Increase / (decrease) during the year       -       4,962.46       -       4,962.46         b)       Securities Premium [Refer footnote (ii)]       -       -       4,962.46       -       4,962.46         c)       Securities Premium [Refer footnote (ii)]       -       -       4,962.46       -       4,962.46       -       4,962.46         b)       Securities Premium [Refer footnote (ii)]       -       -       4,962.46       -       4,962.46       -       4,962.46       -       4,962.46       -       4,962.46       -       4,962.46       -       4,962.46       -       -       4,962.46       -       -       4,962.46       -       -       4,962.46       -       -       4,962.46       -       <				As	at				
a) Capital Reserve [Refer footnote (i)] Opening Balance Add: Increase / (decrease) during the year b) Securities Premium [Refer footnote (ii)] Opening Balance Add / (less) :- Additions during the year on account of exercise of ESOP Additions during the year on account of exercise of ESOP 105.72 48.77 Transferred from ESOP reserve on ESOP exercised 42.41 18.41 Utilization against buyback of shares [Refer note 12(b)] (67.18) 148.13 67.18 (67.18) 148.13 67.18 (71.8) 148.13 67.18 (18.41) Share based payments [Refer footnote (iii]] (2.36) (5.98) Transferred to retained earnings [Refer footnote (iii]] (2.36) (5.98) Transferred to retained earnings [Refer footnote (iii]] (2.36) (5.98) Transferred to retained earnings [Refer footnote (iii]] (2.36) (5.98) Transferred to securities premium on exercise of ESOP (42.41) (18.41) Share based payments (Refer note 27) Share based payments (Refer note 27) Add / (less) :- Transferred from ESOP Reserve [Refer footnote (iii]] Opening Balance Add / (less) :- Profit for the year Transferred from ESOP Reserve [Refer footnote (iii]] Dividend [Refer note 33] Utilization against buyback of shares [Refer note 12(b)] (2.283.07) - Transferred to Capital Redemption Reserve [Refer note 12(b)] (50.17) 7, 896.65 (38.56) 10,123.14 e) Capital Redemption Reserve [Refer note 12(b)] Opening Balance Add:-Transferred from retained earnings [Refer note 12(b)] Opening Balance Capital Redemption Reserve [Refer note 12(b)] Opening Balance Add:-Transferred from retained earnings [Refer note 12(b)] Opening Balance Capital Redemption Reserve [Refer note 12(b)] Opening Balance Add:-Transferred from retained earnings [Refer note 12(b)] Opening Balance Capital Redemption Reserve [Refer note 12(b)] Opening Balance Capital Redemption Reserve [Refer note 12(b)] Opening Balance Capital Redemption Reserve [Refer note 12(b)] Opening Ba	13(i)	Reserves and Surplus	Marc			h 31, 2021			
Opening Balance       4,962.46       4,962.46         Add: Increase / (decrease) during the year		-							
Add: Increase / (decrease) during the year	,		4,962.46		4,962.46				
b) Securities Premium [Refer footnote (ii)] Opening Balance Add / (less) :- Add / (less) :- Add filoss during the year on account of exercise of ESOP Insferred from ESOP reserve on ESOP exercised Utilization against buyback of shares [Refer note 12(b)] Cpening Balance Add / (less) :- Transferred to retained earnings [Refer footnote (iii)] Copening Balance Add / (less) :- Transferred to securities premium on exercise of ESOP (2.36) (5.98) Transferred to securities premium on exercise of ESOP (42.41) (18.41) Share based payments (Refer note 27) Share based payments (Refer note 27) Share based payments recovered from Subsidiaries (0, pening Balance Add / (less) :- Transferred to retained earnings (0, pening Balance Add / (less) :- Transferred to securities premium on exercise of ESOP (42.41) (18.41) Share based payments recovered from Subsidiaries (42.41) (18.41) Share based payments (Refer note 27) Based as 22.79 Share based payments (Refer note 27) Share based payments (Refer note 27) (1,23.14 9,919.51 Add / (less) :- Profit for the year Transferred from ESOP Reserve [Refer note 12(b)] (12,283.07) - Transferred to Capital Redemption Reserve [Refer note 12(b)] (2,283.07) - Transferred to Capital Redemption Reserve [Refer note 12(b)] (19.75) - Transferred to Capital Redemption Reserve [Refer note 12(b)] (19.75) - Transferred to Capital Redemption Reserve [Refer footnote (iv)] Opening Balance AddTransferred from retained earnings [Refer note 12(b)] (2,283.07) - Transferred from retained earnings [Refer note 12(b)] (19.75) - Transferred from retained earnings [Refer note 12(b)] (2,283.07) - Transferred from retained earnings [Refer note 12(b)] (19.75) - (38.56) 10,123.14 (38.56) 10,123.14 (50.17) 7,896.65 (38.56) 10,123.14 (50.17) 7,335 (38.56) 10,123.14 (50.17			-	4,962,46	-	4,962,46			
Opening Balance       67.18       -         Add / (less) :-       Additions during the year on account of exercise of ESOP       105.72       48.77         Transferred from ESOP reserve on ESOP exercised       42.41       18.41         Utilization against buyback of shares [Refer note 12(b)]       (67.18)       148.13       -       67.18         c)       Employees Stock Option Outstanding       (67.18)       148.13       -       67.18         Opening Balance       150.90       134.60       Add / [less] :-       -       67.18       -         Transferred to retained earnings [Refer footnote (iii)]       (2.36)       (5.98)       -       -         Transferred to securities premium on exercise of ESOP       (42.41)       (18.41)       Share based payments (Refer note 27)       89.68       22.79         Share based payments recovered from Subsidiaries       68.47       264.28       17.90       150.90         d)       Retained Earnings       -       -       -       -         Opening Balance       10,123.14       9,919.51       -       -         Add / [less] :-       -       -       -       -       -       -         Profit for the year       1,423.17       536.11       -       -       -	b)			· -		,			
Add / (less) :-       Additions during the year on account of exercise of ESOP       105.72       48.77         Transferred from ESOP reserve on ESOP exercised       42.41       18.41         Utilization against buyback of shares [Refer note 12(b)]       (67.18)       148.13       -       67.18         c)       Employees Stock Option Outstanding       (67.18)       148.13       -       67.18         Opening Balance       150.90       134.60       Add / [less] :-       -       7         Transferred to retained earnings [Refer footnote (iii)]       (2.36)       (5.98)       -       7         Share based payments (Refer note 27)       89.68       22.79       -       150.90       150.90       150.90         d)       Retained Earnings       -       -       -       150.90       150.90       150.90         d)       Retained Earnings       -       -       -       150.90       150.90       150.90       150.90       150.90       -       150.90       150	,		67.18		-				
Additions during the year on account of exercise of ESOP       105.72       48.77         Transferred from ESOP reserve on ESOP exercised       42.41       18.41         Utilization against buyback of shares [Refer note 12(b)]       (67.18)       148.13       -       67.18         c)       Employees Stock Option Outstanding       -       -       67.18       -       67.18         C)       Employees Stock Option Outstanding       -       -       -       67.18       -       -       67.18         C)       Employees Stock Option Outstanding       -       -       -       67.18       -       -       67.18         Opening Balance       150.90       134.60       - <td< td=""><td></td><td></td><td></td><td></td><td></td><td></td></td<>									
Transferred from ESOP reserve on ESOP exercised42.4118.41Utilization against buyback of shares [Refer note 12(b)](67.18)148.13-67.18c)Employees Stock Option Outstanding150.90134.604d/ (less) :67.18Transferred to retained earnings [Refer footnote (iii)](2.36)(5.98)67.18Transferred to retained earnings [Refer footnote (iii)](2.36)(5.98)67.18Share based payments (Refer note 27)89.6822.79-150.90134.40Share based payments recovered from Subsidiaries68.47264.2817.90150.90d)Retained Earnings-10,123.149,919.51-Opening Balance10,123.149,919.51Add / (less) :Profit for the year1,423.17536.11Transferred from ESOP Reserve [Refer note 12(b)](2,283.07)Dividend [Refer note 33](734.39)(283.33)(283.33)Utilization against buyback of shares [Refer note 12(b)](19.75)Tax and expenses (net of tax) on buyback [Refer note 12(b)](564.64)(16.57)-Other Comprehensive Loss (net of tax)(50.17)7,896.65(38.56)10,123.14e)Capital Redemption Reserve [Refer footnote [iv)]Opening Balance53.6053.60 <td< td=""><td></td><td></td><td>105.72</td><td></td><td>48.77</td><td></td></td<>			105.72		48.77				
Utilization against buyback of shares [Refer note 12[b]](67.18)148.1367.18c)Employees Stock Option Outstanding150.90134.60Add / (less) :-Transferred to retained earnings [Refer footnote (iii)](2.36)(5.98)Transferred to securities premium on exercise of ESOP(42.41)(18.41)Share based payments (Refer note 27)89.6822.79Share based payments recovered from Subsidiaries68.47264.2817.90Opening Balance10,123.149,919.51Add / (less) :-14.423.17536.11Profit for the year1,423.17536.11Transferred from ESOP Reserve [Refer footnote (iii)]2.365.98Dividend [Refer note 33](734.39)(283.33)Utilization against buyback of shares [Refer note 12(b)](19.75)-Transferred to Capital Redemption Reserve [Refer note 12(b)](19.75)-Opening Balance53.6053.6053.60Add:-Transferred from retained earnings [Refer note 12(b)]19.7573.35-Other Comprehensive Loss (net of tax)53.6053.6053.60Opening Balance53.6053.6053.6053.60Add:-Transferred from retained earnings [Refer note 12(b)]19.7573.35-Opening Balance53.6053.6053.60Opening Balance53.6053.6053.60Add:-Transferred from retained earnings [Refer note 12(b)]19.7553.60									
c)       Employees Stock Option Outstanding         Opening Balance       150.90         Add / (less) :-       150.90         Transferred to retained earnings [Refer footnote (iii)]       (2.36)         Transferred to securities premium on exercise of ESOP       (42.41)         Share based payments (Refer note 27)       89.68         Share based payments recovered from Subsidiaries       68.47         Opening Balance       10,123.14         Add / (less) :-       10,123.14         Profit for the year       1,423.17         Transferred from ESOP Reserve [Refer footnote (iii)]       2.36         Dividend [Refer note 33]       (734.39)         Utilization against buyback of shares [Refer note 12(b)]       (19.75)         Transferred to Capital Redemption Reserve [Refer note 12(b)]       (19.75)         Other Comprehensive Loss (net of tax)       (50.17)       7,896.65       (38.56)       10,123.14         e)       Capital Redemption Reserve [Refer note 12(b)]       (50.17)       7,896.65       (38.56)       10,123.14				148 13		67 18			
Opening Balance150.90134.60Add / (less) :- Transferred to retained earnings [Refer footnote (iii)](2.36)(5.98)Transferred to securities premium on exercise of ESOP(42.41)(18.41)Share based payments (Refer note 27)89.6822.79Share based payments recovered from Subsidiaries68.47264.2817.90Opening Balance10,123.149,919.51Add / (less) :-1423.17536.11Profit for the year1,423.17536.11Transferred from ESOP Reserve [Refer footnote (iii)]2.365.98Dividend [Refer note 33](734.39)(283.33)Utilization against buyback of shares [Refer note 12(b)](19.75)-Tax and expenses (net of tax)(50.17)7,896.65(38.56)Opening Balance53.6053.6053.60Add:-Transferred from retained earnings [Refer note 12(b)]19.75-Opening Balance53.6053.6053.60Add:-Transferred from retained earnings [Refer note 12(b)]19.75-	c)					07.10			
Add / [less] :-       Transferred to retained earnings [Refer footnote (iii)]       (2.36)       (5.98)         Transferred to securities premium on exercise of ESOP       (42.41)       (18.41)         Share based payments (Refer note 27)       89.68       22.79         Share based payments recovered from Subsidiaries       68.47       264.28       17.90       150.90         d)       Retained Earnings       0       10,123.14       9,919.51       4dd / (less) :-         Profit for the year       1,423.17       536.11       536.11         Transferred from ESOP Reserve [Refer footnote (iii)]       2.36       5.98         Dividend [Refer note 33]       (734.39)       (283.33)         Utilization against buyback of shares [Refer note 12(b)]       (19.75)       -         Transferred to Capital Redemption Reserve [Refer note 12(b)]       (19.75)       -         Transferred to Capital Redemption Reserve [Refer note 12(b)]       (50.17)       7,896.65       (38.56)       10,123.14         e)       Capital Redemption Reserve [Refer footnote (iv)]       0       53.60       53.60       53.60         Add:-Transferred from retained earnings [Refer note 12(b)]       19.75       73.35       53.60       53.60	9		150.90		134 60				
Transferred to retained earnings [Refer footnote (iii)](2.36)(5.98)Transferred to securities premium on exercise of ESOP(42.41)(18.41)Share based payments (Refer note 27)89.6822.79Share based payments recovered from Subsidiaries68.47264.2817.90d)Retained Earnings10,123.149,919.51Add / (less) :-Profit for the year1,423.17536.11Transferred from ESOP Reserve [Refer footnote (iii)]2.365.98Dividend [Refer note 33](734.39)(283.33)Utilization against buyback of shares [Refer note 12(b)](19.75)-Transferred to Capital Redemption Reserve [Refer note 12(b)](19.75)-Other Comprehensive Loss (net of tax)(50.17)7,896.65(38.56)e)Capital Redemption Reserve [Refer note 12(b)]53.6053.60Opening Balance53.6053.6053.60Add:-Transferred from retained earnings [Refer note 12(b)]19.7553.60					101.00				
Transferred to securities premium on exercise of ESOP(42.41)(18.41)Share based payments (Refer note 27)89.6822.79Share based payments recovered from Subsidiaries68.47264.2817.90d) Retained Earnings0pening Balance10,123.149,919.51Add / (less) :-Profit for the year1,423.17536.11Transferred from ESOP Reserve [Refer footnote (iii)]2.365.98Dividend [Refer note 33](734.39)(283.33)Utilization against buyback of shares [Refer note 12(b)](19.75)-Transferred to Capital Redemption Reserve [Refer note 12(b)](19.75)-Other Comprehensive Loss (net of tax)(50.17)7,896.65(38.56)Other Comprehensive Loss (net of tax)53.6053.6053.60Add:-Transferred from retained earnings [Refer note 12(b)]19.75-53.60			(2.36)		(5.98)				
Share based payments (Refer note 27)89.6822.79Share based payments recovered from Subsidiaries68.47264.2817.90150.90d) Retained Earnings10,123.149,919.514dd / (less) :-1,423.17536.111,423.17536.11Add / (less) :-1,423.17536.112.365.985.9810,123.149,919.51Dividend [Refer note 33](734.39)(283.33)(283.33)101123.149,919.511,423.17536.11Transferred from ESOP Reserve [Refer note 12(b)](2,283.07)Transferred to Capital Redemption Reserve [Refer note 12(b)](19.75)Tax and expenses (net of tax) on buyback [Refer note 12(b)](564.64)(16.57)0.123.14e)Capital Redemption Reserve [Refer footnote (iv)]53.6053.6053.6053.60Opening Balance53.6053.6053.6053.6053.60Add:-Transferred from retained earnings [Refer note 12(b)]19.75-53.60									
Share based payments recovered from Subsidiaries68.47264.2817.90150.90d)Retained Earnings010,123.149,919.514dd / (less) :-14d3.17536.11536.11Add / (less) :-70fit for the year1,423.17536.11536									
d)Retained EarningsOpening Balance10,123.149,919.51Add / (less) :-1,423.17536.11Profit for the year1,423.17536.11Transferred from ESOP Reserve [Refer footnote (iii)]2.365.98Dividend [Refer note 33](734.39)(283.33)Utilization against buyback of shares [Refer note 12(b)](19.75)-Transferred to Capital Redemption Reserve [Refer note 12(b)](19.75)-Tax and expenses (net of tax) on buyback [Refer note 12(b)](564.64)(16.57)Other Comprehensive Loss (net of tax)(50.17)7,896.65(38.56)Opening Balance53.6053.6053.60Add:-Transferred from retained earnings [Refer note 12(b)]19.7573.35_State of the complexities of the complexiti				264 28		150.90			
Opening Balance10,123.149,919.51Add / (less) :-Profit for the year1,423.17536.11Transferred from ESOP Reserve [Refer footnote (iii)]2.365.98Dividend [Refer note 33](734.39)(283.33)Utilization against buyback of shares [Refer note 12(b)](2,283.07)-Transferred to Capital Redemption Reserve [Refer note 12(b)](19.75)-Tax and expenses (net of tax) on buyback [Refer note 12(b)](564.64)(16.57)Other Comprehensive Loss (net of tax)(50.17)7,896.65(38.56)Opening Balance53.6053.6053.60Add:-Transferred from retained earnings [Refer note 12(b)]19.75-53.60	d)			204.20	17.70	150.70			
Add / (less) :-       Profit for the year       1,423.17       536.11         Transferred from ESOP Reserve [Refer footnote (iii)]       2.36       5.98         Dividend [Refer note 33]       (734.39)       (283.33)         Utilization against buyback of shares [Refer note 12(b)]       (19.75)       -         Transferred to Capital Redemption Reserve [Refer note 12(b)]       (19.75)       -         Tax and expenses (net of tax) on buyback [Refer note 12(b)]       (564.64)       (16.57)         Other Comprehensive Loss (net of tax)       (50.17)       7,896.65       (38.56)       10,123.14         e)       Capital Redemption Reserve [Refer footnote (iv)]       53.60       53.60       53.60         Opening Balance       53.60       53.60       53.60       53.60         Add:-Transferred from retained earnings [Refer note 12(b)]       19.75       73.35	u)	-	10 122 14		0 010 51				
Profit for the year1,423.17536.11Transferred from ESOP Reserve [Refer footnote (iii)]2.365.98Dividend [Refer note 33](734.39)(283.33)Utilization against buyback of shares [Refer note 12(b)](2,283.07)-Transferred to Capital Redemption Reserve [Refer note 12(b)](19.75)-Tax and expenses (net of tax) on buyback [Refer note 12(b)](564.64)(16.57)Other Comprehensive Loss (net of tax)(50.17)7,896.65(38.56)Opening Balance53.6053.6053.60Add:-Transferred from retained earnings [Refer note 12(b)]19.7573.35_53.6053.6053.6053.60			10,123.14		7,717.JI				
Transferred from ESOP Reserve [Refer footnote (iii)]2.365.98Dividend [Refer note 33](734.39)(283.33)Utilization against buyback of shares [Refer note 12(b)](2,283.07)-Transferred to Capital Redemption Reserve [Refer note 12(b)](19.75)-Tax and expenses (net of tax) on buyback [Refer note 12(b)](564.64)(16.57)Other Comprehensive Loss (net of tax)(50.17)7,896.65(38.56)Opening Balance53.6053.6053.60Add:-Transferred from retained earnings [Refer note 12(b)]19.7573.35_53.6053.6053.6053.60			1 402 17		524 11				
Dividend [Refer note 33]       (734.39)       (283.33)         Utilization against buyback of shares [Refer note 12(b)]       (2,283.07)       -         Transferred to Capital Redemption Reserve [Refer note 12(b)]       (19.75)       -         Tax and expenses (net of tax) on buyback [Refer note 12(b)]       (564.64)       (16.57)         Other Comprehensive Loss (net of tax)       (50.17)       7,896.65       (38.56)       10,123.14         e)       Capital Redemption Reserve [Refer footnote (iv)]       53.60       53.60       53.60         Opening Balance       53.60       53.60       53.60       53.60		,							
Utilization against buyback of shares [Refer note 12(b)]       (2,283.07)       -         Transferred to Capital Redemption Reserve [Refer note 12(b)]       (19.75)       -         Tax and expenses (net of tax) on buyback [Refer note 12(b)]       (564.64)       (16.57)         Other Comprehensive Loss (net of tax)       (50.17)       7,896.65       (38.56)       10,123.14         e)       Capital Redemption Reserve [Refer footnote (iv)]       53.60       53.60       53.60         Opening Balance       53.60       53.60       53.60       53.60         Add:-Transferred from retained earnings [Refer note 12(b)]       19.75       73.35									
Transferred to Capital Redemption Reserve [Refer note 12(b)]       (19.75)       -         Tax and expenses (net of tax) on buyback [Refer note 12(b)]       (564.64)       (16.57)         Other Comprehensive Loss (net of tax)       (50.17)       7,896.65       (38.56)       10,123.14         e)       Capital Redemption Reserve [Refer footnote (iv)]       53.60       53.60       53.60         Opening Balance       53.60       53.60       53.60         Add:-Transferred from retained earnings [Refer note 12(b)]       19.75       73.35					(203.33)				
Tax and expenses (net of tax) on buyback [Refer note 12(b)]       (564.64)       (16.57)         Other Comprehensive Loss (net of tax)       (50.17)       7,896.65       (38.56)       10,123.14         e)       Capital Redemption Reserve [Refer footnote (iv)]       53.60       53.60       53.60         Opening Balance       53.60       53.60       53.60         Add:-Transferred from retained earnings [Refer note 12(b)]       19.75       73.35					-				
Other Comprehensive Loss (net of tax)       (50.17)       7,896.65       (38.56)       10,123.14         e)       Capital Redemption Reserve [Refer footnote (iv)]       53.60       53.60       53.60         Opening Balance       53.60       19,75       73.35       -       53.60         Add:-Transferred from retained earnings [Refer note 12(b)]       19,75       73.35       -       53.60					-				
e) Capital Redemption Reserve [Refer footnote (iv)] Opening Balance 53.60 53.60 Add:-Transferred from retained earnings [Refer note 12(b)] 19.75 73.35 - 53.60									
Opening Balance         53.60         53.60           Add:-Transferred from retained earnings [Refer note 12(b)]         19.75         73.35         53.60			(50.17)	/,896.65	(38.56)	10,123.14			
Add:-Transferred from retained earnings [Refer note 12(b)] 19.75 73.35 53.60	e)		50.15		50 / 5				
					53.60				
Total Reserves and Surplus         13,344.87         15,357.28		Add:-Iransterred trom retained earnings [Reter note 12(b)]	19.75	/3.35	-	53.60			
		Total Reserves and Surplus		13,344.87		15,357.28			



(Amount in Rs. Millions, unless otherwise stated)

## Notes to the Standalone Financial Statements for the year ended March 31, 2022 Contd..

	(Amouni in Ks. Millions, C	mess omerwis	e sialeaj		
	As at				
13(ii) Other Reserves	March 31, 2022	March 3	1, 2021		
Hedging Reserve Account (Cash flow Hedge) [Refer footnote (v)]					
Opening Balance	9.62	(25.95)			
Add / (less) :-					
Impact of restatement of derivative on Receivables	(1.46)	31.70			
Impact of restatement of derivative on Term Loan	4.05	14.47			
Impact of restatement of interest	(O.14)	(0.26)			
Movement in Derivative Instrument Fair Value Asset/ (Liability)	(3.77) 8.30	(10.34)	9.62		
Total Other Reserves	8.30		9.62		

### Footnotes:

(i) Capital reserve represents the reserve created on Amalgamation and Business Combinations.

- (ii) The amount represents the additional amount shareholders paid for their issued shares that was in excess of the par value of those shares. The same can be utilised for the items specified under section 52 of Companies Act, 2013.
- (iii) During the year, the Company has transferred employee stock option outstanding of Rs. 2.36 Million (Previous year Rs. 5.98 Million) to retained earnings on account of lapse of vested options.
- (iv) As per Companies Act, 2013, capital redemption reserve is created when Company purchases its own shares out of free reserves or security premium. A sum equal to the nominal value of shares so purchased is transferred to capital redemption reserve. The reserve can be utilised in accordance with the provisions of Section 69 of Companies Act, 2013.
- (v) The Company uses hedging instruments as part of its management of foreign currency risk associated with its highly probable forecasted transactions, i.e., revenue, as described in Note 29. The Company uses Foreign Currency Forward Contracts which are designated as Cash Flow Hedges for hedging foreign currency risk. To the extent these hedges are effective, the change in fair value of the hedging instrument is recognised in the Cash Flow Hedging Reserve. Amount recognised in the Cash Flow Hedging Reserve is reclassified to profit or loss when the hedged item effects profit and loss, i.e., Revenue.

14 Financial Liabilities	As at					
14(i) Borrowings	March 31, 2022	March 31, 2021	March 31, 2022	March 31, 2021		
	Non-C	Current	Current A	Aaturities		
Secured						
Term Loans from Banks						
- Foreign Currency Term Loans#	-	-	-	70.72		
	-	-	-	70.72		
Unsecured						
From other Parties						
- Deferred payment liabilities	5.31	-	4.86	-		
	5.31	-	4.86	-		
	5.31	-	4.86	70.72		

### #Details of Interest and Security given against loans :-

During the year, the Company has repaid foreign currency loan of USD 0.96 Million equivalent to Rs. 66.67 Million which was fully hedged by converting it from the floating rate in USD 3 Month Libor with spread of 135 bps into fixed rate Rupee loan through a currency swap at a spot reference (USD INR) exchange rate of USD 1 = INR 68.98, through full maturity of the loan. The said loan was secured by way of whole of the Company's tangible and intangible, moveable fixed assets, both present and future, land and building of the Company at Sector-34, Gurugram. The rate of interest on fully hedged equivalent loan amount was fixed at 9.25% p.a. for the tenure of the loan.

		As at		
14(ii)	Trade Payables	March 31, 2022	March 31, 2021	
		Current		
	Total outstanding dues of creditors other than micro enterprises and small enterprises	368.91	294.96	
	Total outstanding dues of micro enterprises and small enterprises	33.48	8.13	
	Trade Payables to related parties	199.06	220.24	
		601.45	523.33	

Trade payables are non-interest bearing and are normally settled on 45 days term.



## (Amount in Rs. Millions, unless otherwise stated)

Parties covered under Micro, Small and Medium Enterprises Development Act, 2006 (MSMED Act) have been identified on the basis of information available with the Company. Disclosures as per Section 22 of the Micro, Small and Medium Enterprises Development (MSMED) Act, 2006 are as follows:

		As at		
	Particulars	March 31, 2022	March 31, 2021	
a)	The principal amount and the interest due thereon remaining unpaid to any supplier			
,	i) Principal amount	33.48	8.13	
	ii) Interest thereon	0.00	0.00	
b)	The amount of payment made to the supplier beyond the appointed day and the interest thereon, during an accounting year			
	i) Principal amount	12.81	13.14	
	ii) Interest thereon	0.03	0.08	
c)	The amount of interest due and payable for the year of delay in making payment (which have been paid but beyond the appointed day during the year) but without adding the interest specified under this Act	-	-	
d)	The amount of interest accrued and remaining unpaid at the end of accounting year	0.00	0.00	
e)	Amount of further interest remaining due and payable even in the succeeding years, until such date when the interest dues above are actually paid to the small investor	-	-	

### Ageing of trade payables as at March 31, 2022

Particulars		Outstandin	<b>T</b>			
niculars	Not due	Less than 1 year	1-2 years	2-3 years	More than 3 years	Total
Undisputed outstanding dues of micro enterprises and small enterprises	33.48	-	-	-	-	33.48
Undisputed outstanding dues of creditors other than micro enterprises and small enterprises	148.42	133.95	2.05	1.46	31.32	317.20
Total	181.90	133.95	2.05	1.46	31.32	350.68
Add: Unbilled dues						250.77
Total trade payables	les				601.45	

### Ageing of trade payables as at March 31, 2021

Particulars	Not due	Outstandin	Dutstanding for following periods from due date of payment			
nicolars	INOT QUE	Less than 1 year	1-2 years	2-3 years	More than 3 years	Total
Undisputed outstanding dues of micro enterprises and small enterprises	7.99	0.14	-	-	-	8.13
Undisputed outstanding dues of creditors other than micro enterprises and small enterprises	158.35	115.77	5.61	1.04	31.26	312.03
Total	166.34	115.91	5.61	1.04	31.26	320.16
Add: Unbilled dues						203.17
Total trade payables						523.33

As at					
March 31, 2022 Marc	ch 31, 2021 Ma	rch 31, 2022 Ma	rch 31, 2021		
Non-Currer	nt	Current			
-	-	-	0.39		
-	-	10.43	10.86		
0.52	0.52	-	-		
-	-	388.37	329.39		
0.52	0.52	398.80	340.64		
	Non-Curren 0.52	March 31, 2022 March 31, 2021 Ma Non-Current  0.52 0.52 	March 31, 2022 March 31, 2021 March 31, 2022 March 31, 2021 March 31, 2022 March 31, 2021 March 31, 2022 March 31, 2021 M		

\* There are no amounts due for payment to the Investor Protection Fund as at the year end.

\*\* Includes Payable to Employees amounting to Rs. 307.50 Million (Previous year Rs. 251.90 Million), Payables to related parties Rs. 7.52 Million (Previous year Rs. 29.70 Million) and Capital Creditors amounting to Rs. 13.84 Million (Previous year Rs. 3.04 Million).



(Amount in Rs. Millions, unless otherwise stated)

					at
15	Provisions		1	March 31, 2022	March 31, 2021
			_	Cur	rent
	Provision for Employee Benefits :				
	-Provision for Gratuity (Refer note 26)			170.60	203.99
	-Provision for Compensated Absences			93.04	79.11
	Provision for indirect tax under litigation		_	44.57 <b>308.21</b>	44.57
	The movement of provision towards indirect tax liti	igation is as below:-	-	300.21	327.67
	Particulars	•		As	at
				March 31, 2022	March 31, 2021
	Opening balance Utilised/(written back) during the year			44.57	49.60 (5.03
	Closing balance			44.57	44.57
2	Other Liabilities				
6	Other Liddilities	March 31, 2022 March	As		March 21 2021
		Non-Current		March 31, 2022	Current
	Contract Liabilities (Refer note 17.1)				Contenn
	-Deferred Revenue	0.79	1.17	11.25	9.44
	-Advances from Customers	-		145.86	79.11
	Statutory Dues*	-	-	105.61	71.38
		0.79	1.17	262.72	159.93
	*Statutory Dues mainly includes withholding tax and Co	ontribution to Provident fund			
				Year er	dod
7	Revenue From Operations		hAr	arch 31, 2022	March 31, 202
<i>'</i>	Sale of products : Courseware			45.62	46.56
	Sale of Services			4,406.71	3,634.50
	Less: Discounts & Rebates			(0.43)	(0.21)
				4,451.90	3,680.85
α.	Disclosure under Ind AS - 115 (Revenue from con Disaggregated revenue information Type of Services Sale of Courseware and Training Material Sale of Services	,		45.62 4,406.28	46.56 3,634.29
				4,451.90	3,680.85
	Timing of Revenue Recognition	Later a statistic stars		45.40	44 E4
	Goods (Courseware, Training Material) transferred Services transferred over time	i at a point in time		45.62 4,406.28	46.56 3,634.29
	Services indisiened over line			4,451.90	3,680.85
b.	Contract Balances			4,401.70	0,000.00
	Trade Receivables [Refer note 8(iii)]			889.90	728.62
	Contract Assets [Refer note 8(ii)]			158.48	140.94
	Contract Liabilities (Refer note 16)			(157.90)	(89.72)
	Trade receivables are non-interest bearing and are generall is recognised as allowance for doubtful debts (net of revers Unbilled revenues are billed in a terms of 30 - 90 days. A for expected credit losses on unbilled revenue during the yu The Company classifies the right to consideration in exchar A receivables is right to consideration that is unconditional Revenue for ongoing services at the reporting date yet to b	sal) on trade receivables during sum of Rs. 43.28 Million (Prev ear. nge for deliverables as either a upon passage of time.	the year. ious year Rs. receivable or	19.87 Million) is rec	, ognised as provision
c.	Reconciliation of revenue recognised in the staten	nent of profit and loss with	the contra	ted price:	
	Revenue as per contracted price	-		4,417.89	3,671.22
	Adjustments			24.44	0.04
	Gain on hedging contracts			34.44	9.84
	Discount			(0.43)	(0.21)
	Biscoon			4,451.90	3,680.85

### d. Performance obligation and remaining performance obligation

The remaining performance obligation disclosure provides the aggregate amount of the transaction price yet to be recognised as at the end of the reporting period and an explanation as to when the Company expects to recognize these amounts in revenue. As on March 31, 2022, there were no remaining performance obligation as the same is satisfied upon delivery of goods/services.



(Amount	t in Rs. Millions, unle	ss otherwise stated)
	Year e	ended
18 Other Income	March 31, 2022	March 31, 2021
Interest Income		
-Interest Income on Bank and other Deposits carried at amortized cost	168.54	327.60
- Unwinding of Interest on Security Deposit	0.62	1.41
- Others	15.99	46.02
Dividend Income from Subsidiaries	743.64	-
Net gain on Investment carried at fair value through profit and loss	257.97	468.10
Gain on sale / disposal of Property, Plant and Equipment and Intangible assets (Net)	3.27	12.24
Gain on termination of Leases (Net)	0.89	0.18
Gain on foreign currency translation and transaction (Net)	21.60	0.73
Recovery from Subsidiaries for Corporate and Management Support Services (Refer note 35)	298.43	243.63
Provision for Doubtful debts written back (Refer note 29)	3.30	-
Advances from customers written back	2.01	3.82
Rent concession	1.21	-
Other non-operating income	15.57	22.13
	1,533.04	1,125.86

	Year e	Year ended			
Employee Benefits Expenses#	March 31, 2022	March 31, 2021			
Salary, Wages and Bonus	2,140.85	1,728.78			
Contribution to Provident and Other Funds* (Refer note 26)	142.35	108.29			
Share Based Payments (Refer note 27)	89.66	22.66			
Staff Welfare expense	55.29	26.65			
	2,428.15	1,886.38			

# Net of Rs. 62.97 Million (Previous year Rs. 34.45 Million) capitalised in intangible assets (Refer note 6).

\* There are numerous interpretative issues relating to the Supreme Court (SC) judgement on Provident fund dated February 28, 2019. As a matter of caution, the Company has implemented the provisions on a prospective basis from the date of the SC order. The Company will assess its position, on receiving further clarity on the subject.

		Year	Year ended		
20	Finance Costs	March 31, 2022	March 31, 2021		
	Interest expense	1.37	15.89		
	Interest on lease liabilities [Refer note 7(ii)]	7.98	16.39		
		9.35	32.28		

		Year ended		
21	Other Expenses *	March 31, 2022	March 31, 2021	
	Equipment Hiring [Refer note 7(i)]	50.86	39.99	
	Software Subscriptions	54.01	-	
	Royalties	29.11	14.37	
	Freight and Cartage	3.43	5.17	
	Rent [Refer note 7(i)]	4.48	5.61	
	Rates and Taxes	1.55	1.71	
	Power & Fuel	15.04	20.88	
	Communication	29.51	30.51	
	Legal and Professional (Refer note 23)	238.63	139.48	
	Travelling and Conveyance	18.21	8.07	
	Allowance for Doubtful Debts (Refer note 29)	-	3.22	



, ,	Amount in R	, s. Millions,	unless othe	erwise stated)
	Year ended			
	March	31, 2022	Mar	ch 31, 2021
Bad Debts Written off	13.07		510.05	
Less:- Provision for Doubtful debts written back	<u>(13.07)</u>	-	<u>(510.05)</u>	-
Allowance for Doubtful Advances and other receivables		4.30		7.99
Advances written off	3.00		0.49	
Less:- Provision for advances written back	<u>(3.00)</u>	-	(0.49)	-
Provision for doubtful unbilled revenue (Refer note 29)		-		4.67
Insurance		8.12		7.71
Repairs and Maintenance				
- Plant and Machinery		15.55		15.53
- Buildings		5.46		2.13
- Others		19.07		28.33
Consumables		16.75		32.71
Security and Administration Services		22.44		27.97
Bank Charges		1.52		3.58
Donation		-		10.20
Expenditure towards Corporate Social Responsibility (CSR) activities (Refer note 22)		5.70		3.10
Marketing and Advertising Expenses		199.29		61.03
Sundry Expenses		6.18	_	4.22
	_	749.21	-	478.18

\* Net of Rs. 7.64 Million (Previous year Rs. Nil) capitalised in intangible assets (Refer note 6).

		Year e	nded
22	Corporate Social Responsibility Expenditure	March 31, 2022	March 31, 2021
a)	Gross amount required to be spent by the Company during the year	5.60	3.03
b)	Amount approved by the board to be spent during the year	5.70	3.10
c)	Amount spent during the year:		
	-Construction/acquisition of any asset	-	
	-On purposes other than above	5.70	3.10
d)	Details of related party transactions in relation to CSR expenditure		
	-Contribution to NIIT Institute of Information Technology	5.70	3.10
e)	The amount of shortfall at the end of the year out of the amount required to be spent by the Company during the year	-	-
f)	Total of previous years shortfall	-	
g)	Reason for above shortfall	-	
h)	Nature of CSR activities:	Educ	ation
		(Grant of Scholarship to	

(Grant of Scholarship to meritorious students at NIIT University during the financial year 2021-22 & 2020-21)

	Year e	Year ended		
Payment To Auditors (included in legal and professional fees and exceptional items)	March 31, 2022	March 31, 2021		
Audit Fee	8.07	6.69		
Tax Audit Fee	0.52	0.49		
Limited Review Fee	3.68	3.41		
For other Certification#	2.48	1.10		
For reimbursement of expenses (excluding GST)	0.69	0.78		
	15.44	12.47		

# Fees of Rs. 0.12 Million (Previous year Rs. 0.30 Million) for buyback certification has been charged to retained earnings as part of buyback expenses. Further Fee of Rs. 1.75 Million towards Composite Scheme related certification has been charged to Exceptional items.



		(Amount in Rs. Millions, u	unless otherwise stated)
		Year e	ended
24	Exceptional Items	March 31, 2022	March 31, 2021
	Income :		
	Gain on termination of leases [Refer footnote (i) below]	-	25.42
	Lease discount received [Refer footnote (ii) below]	-	7.92
	Expenses :		
	Expenses against committed contracts and other related expenses [Refer footnote (i) below]	-	(28.77)
	Compensation to Vendors [Refer footnote (i) below]	-	(9.00)
	Provision for Impairment of Investment / Loan in NIIT Learning Systems Limited (net) [Formerly known as Mindchampion Learning Systems Limited] [Refer footnote (iii) below]	-	(382.53)
	Legal and professional cost towards acquisition [Refer note 8(i)]	(3.85)	-
	Legal and professional cost towards scheme of arrangement [Refer note 38(ix)]	(19.50)	
		(23.35)	(386.96)

### Footnotes:

(i) During the previous year, the Company continued to accelerate transition from face to face learning to Digital in its Skills & Careers business. Based on student choices in the changed environment and considering viability of Company operated education centres, the Company had decided to vacate some of its leased premises in India. Accordingly, net carrying amount of right-of-use assets, lease liabilities and security deposit in respect of such leased premises amounting to Rs. 25.42 Million had been reversed as exceptional income and the Company had also incurred additional expenses amounting to Rs. 28.77 Million for committed contracts, other related expenses and compensation to vendors amounting to Rs. 9.00 Million recognised as exceptional expenses.

(ii) During the previous year, the Company had availed rent concessions of Rs. 7.92 Million from lessors on account of COVID-19 and recorded the same as exceptional income in the statement of profit and loss consequent to amendment in Ind AS 116 "Leases".

(iii) Based on the reassessment of carrying value of its investment and loan in NLSL, the Company had made an additional provision for impairment of investment for Rs. Nil (Previous year Rs. 682.53 Million) and also (reversed) the provision of impairment of loan amounting to Rs. Nil (Previous year Rs. 300 Million) as exceptional item in the statement of profit and loss for the year [Refer note 8(i)].

25	Tax Expense	Year ended	
		March 31, 2022	March 31, 2021
(a)	Income tax expense		
	Current tax		
	Current tax on profits for the year	60.67	59.26
	Adjustments for current tax for earlier years	1.04	(52.05)
	Total current tax expense	61.71	7.21
	Deferred tax		
	Deferred tax (credit) / charge	(111.01)	104.67
	Total deferred tax (credit) / charge	(111.01)	104.67
	Income tax expense	(49.30)	111.88

(b) Reconciliation of tax expense and the accounting profit multiplied by India's tax rate:

Year ended	
March 31, 2022	March 31, 2021
1,412.79	679.02
355.60	170.91
1.04	(52.05)
2.41	3.35
-	(85.07)
-	96.28
(184.84)	
(26.52)	
2.89	-
(20.37)	
(179.51)	-
-	(21.54)
(49.30)	111.88
	March 31, 2022 1,412.79 355.60 1.04 2.41 (184.84) (26.52) 2.89 (20.37) (179.51)



(Amount in Rs. Millions, unless otherwise stated)

# Notes to the Standalone Financial Statements for the year ended March 31, 2022 Contd..

### 26 Employee Benefits

### A) Defined Contribution Plans

The Company makes contribution towards Superannuation Fund and Pension Scheme to the defined contribution plans for eligible employees.

The Company has charged the following costs in Contribution to Superannuation and Other Funds in the Statement of Profit and Loss:-

	Year ended	
Particulars	March 31, 2022	March 31, 2021
Employers' Contribution to Superannuation Fund	13.51	10.16
Employers' Contribution to Employees Pension Scheme	31.27	27.30
Employers' Contribution to Employee National Pension System	2.72	1.63
Total **	47.50	39.09

\*\*Includes Rs. 0.19 Million (Previous year Rs. 0.50 Million) recognised in statement of profit and loss from discontinued operations.

The Company has charged the following costs in Contribution to Other Funds in the Statement of Profit and Loss for Key Management Personnel:

	Year ended	
Particulars	March 31, 2022	March 31, 2021
Employers' Contribution to Provident Fund	3.12	1.10
Employers' Contribution to Superannuation Fund	2.28	0.45
Employers' Contribution to Employees Pension Scheme	0.03	0.04
Total	5.43	1.59

### B) Defined Benefit Plans

### I. Provident Fund

The Company makes contribution to the "NIIT LIMITED EMPLOYEES' PROVIDENT FUND TRUST" ("the Trust"). The Company contributed Rs. 54.19 Million (Previous year Rs. 37.44 Million) including Rs. 3.12 Million (Previous year Rs. 1.10 Million) in respect of Key Management personnel during the year to the Trust. The same has been recognised in the statement of profit and loss under the head employee benefit expenses. The Company contributed Rs. 0.09 Million (Previous year Rs. 0.23 Million) to the trust. The same has been recognised in the statement of profit and loss from discontinued operations.

The Company has an obligation to make good the shortfall, if any, between the return from the investments of the Trust and the notified interest rate. The Company's obligation in this regard is actuarially determined and provided for if the circumstances indicate that the Trust may not be able to generate adequate returns to cover the interest rates notified by the Government.

The guidance on implementing Ind AS 19 Employee Benefits , issued by Accounting Standards Board (ASB) of The Institute of Chartered Accountants of India, states that benefits involving employer established provident fund trust, which require interest shortfall to be compensated by the employer is required to be considered as Defined Benefits Plans. The actuary has provided a valuation and based on the below mentioned assumptions, determined that there is no short fall as at March 31, 2022.

Each year, the board of trustees reviews the level of funding in the provident fund plan. Such a review includes the assets-liability matching strategy and investment risk management policy. This includes employing the use of annuities and longevity swaps to manage the risks. The board of trustees decides its contribution based on the result of this annual review.

	As at	
	March 31, 2022	March 31, 2021
i) Change in Defined Benefit Obligation		
Present Value of Defined Benefit Obligation as at the beginning of the year	1,449.64	1,237.95
Current service cost	54.45	39.71
Acquisition cost	53.52	21.39
Interest Cost	92.25	80.97
Benefit paid	(151.33)	(107.76)
Employee Contribution	95.99	77.17
Actuarial (gain)/ loss on Obligations	1.54	100.21
Present Value of Defined Benefit Obligation as at the end of the year	1,596.06	1,449.64



As at

(2.55)

186.31

(0.05)

66.73

#### Notes to the Standalone Financial Statements for the year ended March 31, 2022 Contd..

	,	(Amount in Rs. Millions, un	less otherwise stated)
		Year en	, ded
(ii)	Change in Fair value of Assets:-	March 31, 2022	March 31, 2021
	Fair value of Plan Assets as at the beginning of the year	1,665.19	1,639.88
	Benefit paid	(151.33)	(107.76)
	Employee Contribution	95.99	77.17
	Acquisition Adjustment	53.52	21.39
	Interest Income on Plan Assets	92.25	80.97
	Return on plan assets greater/(lesser) than discount rate	6.66	(86.17)
	Employers' Contribution	54.45	39.71
	Fair value of Plan Assets as at the end of the year	1,816.73	1,665.19
(iii)	Estimated Net Asset/ (Liability) recognised in the Balance Sheet :	Year ende	ed
	, _	March 31, 2022	March 31, 2021
	Present value of Defined Benefit Obligation	1,596.06	1,449.64
	Fair Value of Plan Assets	1,816.73	1,665.19
	Funded Status [Surplus/(Deficit)] with the trust	220.67	215.55
	Net Asset/(Liability) recognised in the Balance Sheet	-	-
(iv)	Assumptions used in accounting for provident fund:-	As at	ł
		March 31, 2022	March 31, 2021

	March 31, 2022	March 31, 2021
Discount Rate (per annum)	6.75%	6.25%
EPFO Rate	8.10%	8.50%
Expected return of exempt fund	7.50%	7.60%
Investment details of Plan Assets:-	As at	

#### Investment details of Plan Assets:-(v)

	March 31, 2022	March 31, 2021
Government Securities	60.81%	52.54%
Debt Instruments	32.50%	40.01%
Equities	1.06%	0.94%
Short term Debt Instruments	5.63%	6.51%
Total	100.00%	100.00%

#### II. Gratuity Fund - Funded

		March 31, 2022	March 31, 2021
i)	Change in Present value of Obligation:-		
	Present value of obligation as at beginning of the year	270.72	199.42
	Interest cost	16.08	12.40
	Current service cost	32.48	24.38
	Benefits paid	(27.09)	(16.94)
	Acquisiton cost / (credit)	0.22	(0.02)
	Actuarial loss on experience	9.37	30.88
	Actuarial loss on financial assumption	55.13	20.60
	Present value of obligation as at the year end	356.91	270.72
		As at	ł
(ii)	Change in Fair value of Plan Assets:-	March 31, 2022	March 31, 2021
	Fair value of Plan Assets as at the beginning of the year	66.73	75.60
	Expected return on Plan Assets	7.75	4.48
	Contributions	141.25	3.66
	Acquisition adjustment	0.22	(0.02)
	Benefits Paid	(27.09)	(16.94)

# Fair value of Plan Assets as at the end of the year

Return on plan assets lesser than discount rate

Estimated contributions for the year ended on March 31, 2023 is Rs. 170.60 Million (Previous year Rs. 203.99 Million).

<ul> <li>(iii) Amount of Asset/ (Liability) recognised in the Balance Sheet:-</li> </ul>	Fair value of Plan Assets as at the end of the year	Present value of obligation as at the end of the year	Liability recognised in Balance Sheet
As at March 31, 2022	186.31	356.91	(170.60)
As at March 31, 2021	66.73	270.72	(203.99)



	(Amount in Rs. Millions, unless otherwise stated)	
(iv) Gratuity Cost recognised in the Statement of Profit and Loss:-	Year ended	
	March 31, 2022	March 31, 2021
Current service cost	32.48	24.38
Net interest on net defined benefit liability / (asset)	8.33	7.92
Expense recognised in the Statement of Profit and Loss*	40.81	32.30

\*Includes Rs. (0.04) Million (Previous year Rs. 0.04 Million) recognised in statement of profit and loss from discontinued operations.

(v)	Gratuity Cost recognised through Other Comprehensive Income:-	Year ei	nded
		March 31, 2022	March 31, 2021
	Actuarial loss on experience	9.37	30.88
	Actuarial loss on financial assumption	55.13	20.60
	Return on plan assets lesser than discount rate	2.55	0.05
	Expense recognised through other comprehensive income	67.05	51.53
(vi)	Assumptions used in accounting for gratuity plan:-	As c	at .
		March 31, 2022	March 31, 2021
	Discount Rate (Per Annum)	6.75%	6.25%
	Future Salary Increase	16% for next 2 years	12% for next 2 years
		and 10% thereafter	and 8% thereafter
	Expected Rate of return on plan assets	7.15%	7.05%

Expected Rate of return on plan assets

Estimates of future salary increase considered in actuarial valuation, takes into account inflation, seniority, promotion and other relevant factors such as supply and demand in the employment market.

### vii) Investment details of Plan Assets:-

The plan assets are maintained with Life Insurance Corporation of India Gratuity Scheme. The details of investment maintained by Life Insurance Corporation are not available with the Company and have not been disclosed.

The expected return on plan assets is determined considering several applicable factors mainly the compensation of plan assets held, assessed risk of asset management, historical result of the return on plan assets.

### Sensitivity analysis

The sensitivity of the defined benefit obligation to changes in the weighted principal assumptions is:

	Im	pact on defined benefit obliga	tion
	Change in assumption	Increase in assumption	Decrease in assumption
	March 31, 2022	March 31, 2022	March 31, 2022
Discount rate	0.50%	(13.88)	14.87
Salary growth rate	0.50%	13.97	(13.18)
Withdrawal rate	5.00%	(25.54)	26.08

	Im	pact on defined benefit obliga	tion
	Change in assumption	Increase in assumption	Decrease in assumption
	March 31, 2021	March 31, 2021	March 31, 2021
Discount rate	0.50%	(9.95)	10.63
Salary growth rate	0.50%	10.00	(9.44)
Withdrawal rate	5.00%	(11.49)	11.55

The above sensitivity analyses are based on a change in an assumption while holding all other assumptions constant. In practice, this is unlikely to occur, and changes in some of the assumptions may be correlated. When calculating the sensitivity of the defined benefit obligation to significant actuarial assumptions the same method (present value of the defined benefit obligation calculated with the projected unit credit method at the end of the reporting period) has been applied for calculating the defined benefit liability recognised in the balance sheet.

### **Risk exposure**

Through its defined benefit plans, the Company is exposed to a number of risks, the most significant of which are market volatility, changes in inflation, changes in interest rates, rising longevity, changing economic environment, regulatory changes etc. The Company ensures that the investment positions are managed within an asset-liability matching framework that has been developed to achieve investments which are in line with the obligations under the employee benefit plans. Within this framework, the Company's asset-liability matching objective is to match assets to the obligations by investing in securities to match the benefit payments as they fall due.

The Company actively monitors how the duration and the expected yield of the investments are matching the expected cash outflows arising from employee benefit obligations. The Company has not changed the processes used to manage its risks from previous periods. Investments are well diversified, such that failure of any single investment should not have a material impact on the overall level of assets.



(Amount in Rs. Millions, unless otherwise stated)

Contd..

# Notes to the Standalone Financial Statements for the year ended March 31, 2022

# Share Based Payments

### (a) Employee option plan

27

During the year 2005-06, the Company had established NIIT Employee Stock Option Plan 2005 "ESOP 2005" and the same was approved at the General Meeting of the Company held on May 18, 2005. The plan was set up so as to offer and grant, for the benefit of employees (excluding promoters) of the Company, who are eligible under "Securities and Exchange Board of India (SEBI) (Employee Stock Option Scheme and Employee Stock Purchase Scheme) Guidelines, 1999", options of the Company in one or more tranches, and on such terms and conditions as may be fixed or determined by the Board, in accordance with the provisions of law or guidelines issued by the relevant authorities in this regard.

As per the plan, each option is exercisable for one equity share of face value of Rs. 2 each (Rs. 10 each pre bonus and split) fully paid up on payment to the Company, at a price to be determined in accordance with ESOP 2005. ESOP information is given for the number of shares after sub-division and Bonus issue.

### i) Summary of options granted under plan:

	March 31,	2022	March 31,	2021	
Particulars	Average exercise price	Number of options	Average exercise price	Number of options	
	per share option		per share option	Number of options	
Opening balance	89.14	5,637,204	80.45	4,942,121	
Granted during the year	289.49	3,260,000	100.94	1,755,000	
Exercised during the year	77.66	1,397,263	60.30	836,583	
Forfeited/ Lapsed during the year	92.32	311,047	97.55	223,334	
Closing balance	182.09	7,188,894	89.14	5,637,204	
Vested and Exercisable		2,778,894		3,180,496	

### ii) Share options outstanding at the end of year have following expiry date and exercise prices

Grant	Vests	Grant date	Vesting	E . I.	Exercise	Share options	outstanding
Grant	vests	Grant date	date	Expiry date	price	March 31, 2022	March 31, 2021
Grant 9	Vest I	21-May-14	21-May-15	21-May-20	35.40	-	-
	Vest II	21-May-14	21-May-16	21-May-21	35.40	-	83,300
	Vest III	21-May-14	21-May-17	21-May-22	35.40	-	123,400
Grant 10	Vest I	28-Aug-14	28-Aug-15	28-Aug-20	49.75	-	-
	Vest II	28-Aug-14	28-Aug-16	28-Aug-21	49.75	-	-
	Vest III	28-Aug-14	28-Aug-17	28-Aug-22	49.75	2	20,002
Grant 12	Vest I	24-Jun-15	24-Jun-16	24-Jun-21	41.60	-	13,000
	Vest II	24-Jun-15	24-Jun-17	24-Jun-22	41.60	45,000	155,000
	Vest III	24-Jun-15	24-Jun-18	24-Jun-23	41.60	146,844	150,000
Grant 13	Vest I	17-Jul-15	17-Jul-16	17-Jul-21	52.15	-	26,664
	Vest II	17-Jul-15	17-Jul-17	17-Jul-22	52.15	33,336	75,334
	Vest III	17-Jul-15	17-Jul-18	17-Jul-23	52.15	66,684	135,022
Grant 16	Vest I	16-Jun-16	16-Jun-17	16-Jun-22	83.30	13,332	33,330
	Vest II	16-Jun-16	16-Jun-18	16-Jun-23	83.30	13,332	39,996
	Vest III	16-Jun-16	16-Jun-19	16-Jun-24	83.30	20,672	40,676
Grant 17	Vest I	05-Feb-17	05-Feb-18	05-Feb-23	73.60	6,666	6,666
	Vest II	05-Feb-17	05-Feb-19	05-Feb-24	73.60	6,666	6,666
	Vest III	05-Feb-17	05-Feb-20	05-Feb-25	73.60	13,336	24,336
Grant 18	Vest I	23-Jun-17	23-Jun-18	23-Jun-23	92.55	140,664	263,460
	Vest II	23-Jun-17	23-Jun-19	23-Jun-24	92.55	207,330	316,660
	Vest III	23-Jun-17	23-Jun-20	23-Jun-25	92.55	233,340	316,680
Grant 19	Vest I	27-Jul-17	27-Jul-18	27-Jul-23	88.85	93,333	93,333
	Vest II	27-Jul-17	27-Jul-19	27-Jul-24	88.85	93,333	93,333
	Vest III	27-Jul-17	27-Jul-20	27-Jul-25	88.85	93,334	93,334
Grant 20	Vest I	24-Oct-17	24-Oct-18	24-Oct-23	108.10	-	89,199
	Vest II	24-Oct-17	24-Oct-19	24-Oct-24	108.10	-	89,999
	Vest III	24-Oct-17	24-Oct-20	24-Oct-25	108.10	-	90,002
Grant 21	Vest I	25-Jun-18	25-Jun-19	25-Jun-24	96.15	120,000	145,000
	Vest II	25-Jun-18	25-Jun-20	25-Jun-25	96.15	140,000	165,000
	Vest III	25-Jun-18	25-Jun-21	25-Jun-26	96.15	140,000	165,000



				,	(Amount ir	n Rs. Millions, unless	otherwise stated)	
<b>a</b> .			Vesting		Exercise	Share options outstanding		
Grant	Vests	Grant date	date	Expiry date	price	March 31, 2022	March 31, 2021	
Grant 22	Vest I	19-Jul-18	19-Jul-19	19-Jul-24	89.65	82,324	117,754	
	Vest II	19-Jul-18	19-Jul-20	19-Jul-25	89.65	100,000	166,650	
	Vest III	19-Jul-18	19-Jul-21	19-Jul-26	89.65	154,366	206,708	
Grant 23	Vest I	23-Jan-19	23-Jan-20	23-Jan-25	93.65	-	16,700	
	Vest II	23-Jan-19	23-Jan-21	23-Jan-26	93.65	20,000	50,000	
	Vest III	23-Jan-19	23-Jan-22	23-Jan-27	93.65	50,000	50,000	
Grant 24	Vest I	16-Jul-19	16-Jul-20	16-Jul-25	99.00	140,000	140,000	
	Vest II	16-Jul-19	16-Jul-21	16-Jul-26	99.00	140,000	140,000	
	Vest III	16-Jul-19	16-Jul-22	16-Jul-27	99.00	140,000	140,000	
Grant 25	Vest I	10-Jul-20	10-Jul-21	10-Jul-26	94.40	385,000	505,000	
	Vest II	10-Jul-20	10-Jul-22	10-Jul-27	94.40	425,000	505,000	
	Vest III	10-Jul-20	10-Jul-23	10-Jul-28	94.40	425,000	505,000	
Grant 26	Vest I	28-Sep-20	28-Sep-21	28-Sep-26	127.65	55,000	55,000	
	Vest II	28-Sep-20	28-Sep-22	28-Sep-27	127.65	55,000	55,000	
	Vest III	28-Sep-20	28-Sep-23	28-Sep-28	127.65	55,000	55,000	
Grant 27	Vest I	07-Dec-20	07-Dec-21	07-Dec-26	174.20	25,000	25,000	
	Vest II	07-Dec-20	07-Dec-22	07-Dec-27	174.20	25,000	25,000	
	Vest III	07-Dec-20	07-Dec-23	07-Dec-28	174.20	25,000	25,000	
Grant 28	Vest I	03-Jun-21	03-Jun-22	03-Jun-27	187.85	50,000	-	
	Vest II	03-Jun-21	03-Jun-23	03-Jun-28	187.85	50,000	-	
	Vest III	03-Jun-21	03-Jun-24	03-Jun-29	187.85	50,000	-	
Grant 29	Vest I	18-Jun-21	18-Jun-22	18-Jun-27	264.25	356,666	-	
	Vest II	18-Jun-21	18-Jun-23	18-Jun-28	264.25	356,666	-	
	Vest III	18-Jun-21	18-Jun-24	18-Jun-29	264.25	356,668	-	
Grant 30	Vest I	23-Aug-21	23-Aug-22	23-Aug-27	310.20	680,000	-	
	Vest II	23-Aug-21	23-Aug-23	23-Aug-28	310.20	680,000	-	
	Vest III	23-Aug-21	23-Aug-24	23-Aug-29	310.20	680,000	-	

### iii) Fair value of options granted

The fair value at grant date is determined using the Black Scholes Model as per an independent valuer's report, having taken into consideration the market price being the latest available closing price prior to the date of the grant, exercise price being the price payable by the employees for exercising the option and other assumptions as annexed below:

Grant	Vests	Market price	Volatility	Average life of the option	Risk less interest rate	Dividend yield rate	Fair value
Grant 9	Vest I	35.40	39.04%	3.50	8.68%	3.96%	10.66
	Vest II	35.40	37.65%	4.50	8.73%	3.96%	11.45
	Vest III	35.40	48.22%	5.50	8.78%	3.96%	14.35
Grant 10	Vest I	49.75	40.75%	3.50	8.78%	3.96%	15.50
	Vest II	49.75	39.51%	4.50	8.73%	3.96%	16.61
	Vest III	49.75	46.99%	5.50	8.70%	3.96%	19.78
Grant 12	Vest I	41.60	42.73%	3.50	7.95%	3.50%	13.45
	Vest II	41.60	41.13%	4.50	7.93%	3.50%	14.38
	Vest III	41.60	39.89%	5.50	7.92%	3.50%	15.07
Grant 13	Vest I	52.15	43.53%	3.50	7.79%	3.50%	17.01
	Vest II	52.15	41.89%	4.50	7.86%	3.50%	18.21
	Vest III	52.15	40.55%	5.50	7.90%	3.50%	19.08
Grant 16	Vest I	83.30	48.89%	3.50	7.52%	3.01%	30.30
	Vest II	83.30	45.98%	4.50	7.52%	3.01%	31.88
	Vest III	83.30	44.05%	5.50	7.52%	3.01%	33.17
Grant 17	Vest I	73.60	48.75%	3.50	6.41%	3.01%	25.87
	Vest II	73.60	45.93%	4.50	6.41%	3.01%	27.13
	Vest III	73.60	44.36%	5.50	6.41%	3.01%	28.29
Grant 18	Vest I	92.55	47.76%	3.50	6.45%	2.35%	33.47
	Vest II	92.55	46.09%	4.50	6.45%	2.35%	36.08
	Vest III	92.55	43.93%	5.50	6.45%	2.35%	37.61



			(Amount in Rs. Millions, unless otherwise st					
Grant	Vests	Market price	Volatility	Average life of the option	Risk less interest rate	Dividend yield rate	Fair value	
Grant 19	Vest I	88.85	47.64%	3.50	6.45%	2.35%	32.06	
	Vest II	88.85	45.78%	4.50	6.45%	2.35%	34.46	
	Vest III	88.85	43.85%	5.50	6.45%	2.35%	35.05	
Grant 20	Vest I	108.10	47.45%	3.50	6.80%	2.35%	39.30	
	Vest II	108.10	46.90%	4.50	6.80%	2.35%	43.14	
	Vest III	108.10	44.66%	5.50	6.80%	2.35%	44.96	
Grant 21	Vest I	96.15	44.86%	3.50	7.80%	1.43%	36.79	
	Vest II	96.15	47.55%	4.50	7.80%	1.43%	42.81	
	Vest III	96.15	46.15%	5.50	7.80%	1.43%	45.76	
Grant 22	Vest I	89.65	45.06%	3.50	7.77%	1.43%	34.37	
	Vest II	89.65	47.63%	4.50	7.77%	1.43%	39.92	
	Vest III	89.65	46.30%	5.50	7.77%	1.43%	42.71	
Grant 23	Vest I	93.65	43.80%	3.50	7.53%	1.43%	34.98	
	Vest II	93.65	45.29%	4.50	7.53%	1.43%	40.12	
	Vest III	93.65	46.75%	5.50	7.53%	1.43%	44.53	
Grant 24	Vest I	99.00	42.39%	3.50	6.53%	1.10%	35.79	
	Vest II	99.00	44.87%	4.50	6.53%	1.10%	41.88	
	Vest III	99.00	47.04%	5.50	6.53%	1.10%	47.12	
Grant 25	Vest I	94.40	43.86%	3.50	5.82%	2.67%	30.65	
	Vest II	94.40	42.96%	4.50	5.82%	2.67%	33.31	
	Vest III	94.40	44.66%	5.50	5.82%	2.67%	36.83	
Grant 26	Vest I	127.65	45.58%	3.50	6.00%	3.07%	41.84	
	Vest II	127.65	43.43%	4.50	6.00%	3.07%	44.24	
	Vest III	127.65	45.53%	5.50	6.00%	3.07%	49.02	
Grant 27	Vest I	174.20	46.55%	3.50	5.92%	3.07%	57.92	
	Vest II	174.20	44.09%	4.50	5.92%	3.07%	60.91	
	Vest III	174.20	45.80%	5.50	5.92%	3.07%	66.99	
Grant 28	Vest I	187.85	46.77%	3.50	6.01%	3.15%	62.53	
	Vest II	187.85	45.32%	4.50	6.01%	3.15%	66.86	
	Vest III	187.85	44.62%	5.50	6.01%	3.15%	70.55	
Grant 29	Vest I	264.25	48.34%	3.50	6.01%	3.15%	90.34	
	Vest II	264.25	46.57%	4.50	6.01%	3.15%	96.06	
	Vest III	264.25	45.60%	5.50	6.01%	3.15%	100.87	
Grant 30	Vest I	310.20	48.68%	3.50	6.23%	3.52%	104.83	
	Vest II	310.20	47.25%	4.50	6.23%	3.52%	111.63	
	Vest III	310.20	45.32%	5.50	6.23%	3.52%	114.89	

### b) Expense arising from share-based payment transactions

Particulars	March 31, 2022	March 31, 2021
Expenses charged to statement of Profit and Loss based on fair value of options*	89.66	22.66

\*Excluding Share based payments expenses charged in discontinued operations in statement of profit and loss Rs. 0.02 Million (Previous year Rs. 0.13 Million).



(Amount in Rs. Millions, unless otherwise stated)

### 28 Fair value measurements

### (i) Fair value hierarchy

To provide indication about the reliability of the inputs used in determining fair value, the Company has classified its financial instruments into the three levels prescribed under the accounting standard explained below:

**Level 1**: Level 1 hierarchy includes financial instruments measured using quoted prices. This includes listed equity instruments, traded bonds and mutual funds that have quoted price. The fair value of all equity instruments (including bonds) which are traded in the stock exchanges is valued using the closing price as at the reporting period. The mutual funds are valued using the closing net asset value.

Level 2: The fair value of financial instruments that are not traded in an active market (for example foreign exchange forward contracts) is determined using valuation techniques which maximize the use of observable market data and rely as little as possible on entity-specific estimates. If all significant inputs required to fair value an instrument are observable, the instrument is included in level 2.

**Level 3**: If one or more of the significant inputs is not based on observable market data, the instrument is included in level 3. This is the case for unlisted equity securities, contingent consideration and indemnification asset included in level 3.

The Company's policy is to recognize transfers into and transfers out of fair value hierarchy levels at the end of reporting period.

### (ii) Valuation technique used to determine fair value

Specific valuation techniques used to value financial instruments include:

- The use of quoted market prices for similar instruments.
- The fair value of forward foreign exchange contracts is determined using Mark to Market Valuation by the respective bank at the balance sheet date.
- The fair value of the remaining financial instruments is determined using discounted cash flow analysis.

		March 3	1, 2022		March 31, 2021			
Particulars	FVTPL	FVTPL	FVOCI	Amortised	FVTPL	FVTPL	FVOCI	Amortised
i dificoluis				cost				cost
	Level 1	Level 2	Level 2		Level 1	Level 2	Level 2	
Financial assets								
Investments	5,688.16	-	-	1,447.00	6,313.65	-	-	2,220.78
Trade receivables	-	-	-	889.90	-	-	-	728.62
Cash and cash equivalents	-	-	-	57.99	-	-	-	57.64
Bank balances other than above	-	-	-	940.66	-	-	-	2,941.86
Other financial assets	-	-	-	1,552.80	-	-	-	1,137.77
Derivative assets	-	7.91	8.29	-	-	12.82	13.52	-
Total financial assets	5,688.16	7.91	8.29	4,888.35	6,313.65	12.82	13.52	7,086.67
Financial liabilities								
Borrowings	-	-	-	10.17	-	-	-	70.72
Lease liabilities	-	-	-	77.38	-	-	-	101.54
Trade payables	-	-	-	601.45	-	-	-	523.33
Other financial liabilities	-	-	-	399.32	-	-	-	341.16
Total financial liabilities	-	-	-	1,088.32	-	-	-	1,036.75

### Financial instruments by category and hierarchy of measurement

As of March 31, 2022 and March 31, 2021, the fair value of cash and bank balances, trade receivables, other financial assets and liabilities, borrowings, trade payables approximate their carrying amount largely due to the nature of these instruments.

### 29 Financial Risk Management

The Company's principal financial liabilities, other than derivatives, comprise loans and borrowings, trade and other payables. The main purpose of these financial liabilities is to finance the Company's operations and to provide guarantees to support its operations. The Company's principal financial assets include trade and other receivables, and cash and short-term deposits that derive directly from its operations.

The Company is exposed to market risk, credit risk and liquidity risk. The Company's senior management oversees the management of these risks. The Company's senior management is supported by a financial risk committee that advises on financial risks and the appropriate financial risk governance framework for the Company. The finance committee provides assurance to the Company's senior management that the Company's financial risk activities are governed by appropriate policies and procedures and that financial risks are identified, measured and managed in accordance with the Company's policies and risk objectives. All derivative activities for risk management purposes are carried out by specialist teams that have the appropriate skills, experience and supervision. It is the Company's policy that no trading in derivatives for speculative purposes may be undertaken. The Board of Directors reviews and agrees policies for managing each of these risks, which are summarised below:



### (Amount in Rs. Millions, unless otherwise stated)

### (A) Credit risk

Credit risk refers to the risk of default on its obligation by the counter party resulting in a financial loss. The maximum exposure to the credit risk at the reporting date is primarily from trade receivables amounting to Rs. 889.90 Million as of March 31, 2022 (Previous year Rs. 728.62 Million) and unbilled revenue amounting to Rs. 158.48 Million as of March 31, 2022 (Previous year Rs. 140.94 Million). Trade receivables and unbilled revenue are typically unsecured and are derived from revenue earned through individual subsidiaries, government customers and other corporate customers. The Company has used the expected credit loss model to assess the impairment loss or gain on trade receivables and unbilled revenue, and has provided it wherever appropriate. The following table gives the movement in allowance for expected credit loss for the year ended March 31, 2022:

### Reconciliation of loss allowance provision

Particulars	Trade Receivables	Unbilled Revenue
Loss allowance as on April 1, 2020	836.62	28.16
Less: Bad Debts written off	(510.05)	-
Add: Provision for Expected credit loss*	3.22	19.87
Loss allowance as on March 31, 2021	329.79	48.03
Less: Reversal of Provision for Expected credit loss*	(3.80)	-
Less: Bad Debts written off	(13.07)	-
Add: Provision for Expected credit loss*	-	43.28
Loss allowance as on March 31, 2022	312.92	91.31

\*Provision (net of reversal) for expected credit loss in unbilled revenue and trade receivables includes Rs. 42.78 Million (Previous year Rs. 15.20 Million) recognised in statement of profit and loss in discontinued operations.

### (B) Liquidity risk

The Company's principal sources of liquidity are cash and cash equivalents and the cash flow that is generated from operations. The Company has outstanding borrowings as term loans and working capital limits from banks. The term loans are secured by a first charge on the book debts and movable & immovable assets of the Company. However, the Company believes that the working capital is sufficient to meet its current requirements. Accordingly, no liquidity risk is perceived.

### (i) Maturities of financial liabilities

The table below provides details regarding the contractual maturities of significant financial liabilities: Contractual maturities of financial liabilities:

	Less than 1 year	Between 1 and 2 years	Beyond 2 years	Total
March 31, 2022				
Borrowings	4.86	5.31	-	10.17
Trade payables	601.45	-	-	601.45
Lease liabilities	18.73	14.43	44.22	77.38
Other financial liabilities	398.80	-	0.52	399.32
	1,023.84	19.74	44.74	1,088.32
March 31, 2021				
Borrowings	70.72	-	-	70.72
Trade payables	523.33	-	-	523.33
Lease liabilities	26.33	20.71	54.50	101.54
Other financial liabilities	340.64	-	0.52	341.16
	961.02	20.71	55.02	1,036.75

## (C) Market risk

Market risk is the risk that the fair value of future cash flows of a financial instrument will fluctuate because of changes in market prices. Market risk comprises three types of risk: interest rate risk, foreign currency risk and other price risk, such as equity price risk and commodity risk. Financial instruments affected by market risk include loans and borrowings, deposits, investments measured at FVTPL and derivative financial instruments.

### (i) Interest rate risk

Interest rate risk is the risk that the fair value or future cash flows of a financial instrument will fluctuate because of changes in market interest rates. The Company's interest rate risk arises primarily from the foreign currency term loan carrying at floating rate of interest. These obligations exposes the Company to cash flow interest rate risk. The Company has mitigated the interest rate risk on foreign currency term loan by converting it from floating rate to fixed rate through currency swap. Hence, there is no significant challenge of interest rate risk.



### (Amount in Rs. Millions, unless otherwise stated)

### (ii) Foreign currency risk

The Company operates internationally and is exposed to foreign exchange risk arising from foreign currency transactions, primarily with respect to the USD, GBP, EUR, CAD, CNY and NOK. Foreign exchange risk arises from future commercial transactions and recognised assets and liabilities denominated in a currency that is not the company's functional currency. The Company evaluates its exchange rate exposure arising from these transactions and enters into foreign exchange forward contracts to hedge forecasted cash flows denominated in foreign currency and mitigate such exposure.

The company's exposure to foreign currency risk at the end of the reporting period expressed in Rs., are as follows

	March 31, 2022	March 31, 2021
Financial assets		
Trade receivables		
USD	511.69	451.41
GBP	63.93	54.57
EUR	96.08	93.43
CAD	66.77	0.00
CNY	16.69	0.00
Others	9.05	97.20
Net exposure to foreign currency risk (assets)	764.21	696.61
Financial liabilities		
Trade payables		
USD	101.50	99.90
GBP	30.44	80.08
NOK	33.74	23.32
EUR	17.04	27.51
Others	2.83	4.32
Net exposure to foreign currency risk (liabilities)	185.55	235.13

# Net exposure to foreign currency risk (liabilities)

### Sensitivity

The sensitivity of profit or loss to changes in the exchange rates arises mainly from foreign currency denominated financial instruments.

	Impact on Pre	ofit and Loss	Impact on P	rofit and Loss
Particulars	for the year endec	l March 31, 2022	for the year ende	ed March 31, 2021
	Gain / (Loss) on	Gain / (Loss) on	Gain / (Loss) on	Gain / (Loss) on
	Appreciation	Depreciation	Appreciation	Depreciation
1% appreciation / depreciation in Indian Rupees against following foreign currencies *:				
USD	4.10	(4.10)	3.52	(3.52)
GBP	0.33	(0.33)	(0.26)	0.26
NOK	(0.34)	0.34	(0.23)	0.23
EUR	0.79	(0.79)	0.66	(0.66)
CAD	0.67	(0.67)	-	-
CNY	0.17	(0.17)	-	-
Others	0.06	(0.06)	0.93	(0.93)
Total	5.78	(5.78)	4.62	(4.62)

\* Holding all other variables constant

USD: United States Dollar, GBP: Great Britain Pound sterling, NOK: Norwegian Krone, EUR: Euro, CAD: Canadian Dollar, CNY: Chinese yuan renminbi

( <u></u> )	Impact of hedging activities Disclosure of effects of hedge	e accounting c	ities hedge accounting on financial position	u						
		Nom	Nominal value	Carrying hedging i	Carrying amount of hedging instrument					Change in the
	Type of hedge and risks	Assets	Liabilițies	Assets	Liabilities	Maturity date	Hedge Ratio*	Weighted average strike price/rate	Changes in fair value of hedging instrument	value of heagea item used as the basis for recognising hedge effectiveness
	March 31, 2022 Foreign Exchange Risk									
	Foreign exchange forward contracts	1,438.96	ı	16.20	,	April 2022 to March 2023	ו:ו	Euro:- 89.83 USD:- 77.77 GBP:- 104.43 CAD:- 61.31	(1.46)	1.46
	Foreign currency borrowing	ı		'	ı				(4.05)	4.05
	Interest rate risk									
	Interest rate swap	·	·			April 2021 to April 2021	1:1	9.25%	3.77	(3.77)
	March 31, 2021									
	Foreign Exchange Risk									
	Foreign exchange forward contracts	1,179.48	·	22.57		April 2021 to March 2022		Euro:- 91.75 USD:- 76.49 GBP:- 102.75 CAD:- 58.94	31.70	(31.70)
	Foreign currency borrowing		66.67		70.72	April 2021 to April 2021	Ē	USD:-68.98	(14.47)	14.47
	Interest rate risk									
	Interest rate swap		Interest on Rs. 66.67 million principal amount	3.77		April 2020 to April 2021	L:T	9.25%	10.34	(10.34)

to the portion of variable rate loans that is being hedged, and therefore the hedge ratio for interest rate swap is also 1:1.

NIIT

nguru

# NIIT Learning Systems Limited



### 30 Capital management

nany's capital structure is to maintain an efficient mix of debt and equity in order to

(Amount in Rs. Millions, unless otherwise stated)

As at

The primary objective of the management of the Company's capital structure is to maintain an efficient mix of debt and equity in order to achieve a low cost of capital, while taking into account the desirability of retaining financial flexibility to pursue business opportunities and adequate access to liquidity to mitigate the effect of unforeseen events on cash flows. To maximise the shareholder value the management also monitors the return on equity.

The Board of directors regularly review the Company's capital structure in light of the economic conditions, business strategies and future commitments.

For the purpose of the Company's capital management, capital includes issued share capital, securities premium, all other reserves and debts.

During the financial year, no significant changes were made in the objectives, policies or processes relating to the management of the Company's capital structure.

Loans availed by the Company are subject to certain financial covenants and the Company is compliant with these financial covenants on the reporting date as per the terms of the loan agreement.

There is no default on the repayment of borrowings (including interest thereon) during the year ended March 31, 2022.

Particulars	March 31, 2022	March 31, 2021
Borrowings [Refer note 14(i)]	10.17	70.72
Lease liabilities[Refer note7(ii)]	77.38	101.54
Total Debt (A)	87.55	172.26
Equity share capital [Refer note 12(b)]	267.74	284.70
Other equity (Refer note 13)	13,353.17	15,366.90
Total Equity (B)	13,620.91	15,651.60
Profit after tax (C)	1,423.17	536.11
Opening Shareholders equity	15,651.60	15,327.25
Closing Shareholders equity	13,620.91	15,651.60
Average Shareholder's Equity (D)	14,636.26	15,489.43
Debt equity ratio (A/B)	0.01	0.01
Return on equity Ratio (%) (C/D)	9.7%	3.5%

### 31 Contingent Liabilities

### a) Claims against the Company not acknowledged as debts:-

	March 31,2022	March 31,2021
Customers	6.49	6.49
Indemnification related to sale of investments in Coforge Limited (Formerly Known as NIIT Technologies Limited)	2,393.22	2,307.00
Works Contract Tax	31.32	31.32
Customs Duty	4.80	4.80
Income Tax	44.50	44.50
Others*	17.98	17.98
	2,498.31	2,412.09

\*It pertains to alleged dues towards provident fund payable by vendors of the Company which the Company is also contesting. The Company does not expect any reimbursements in respect of the above.

b) The Company had received Show Cause Notices under section 263 of the Income Tax Act, 1961, issued by the Commissioner of Income Tax (CIT) for the Assessment years 1999-00 to 2005-06, who later issued Orders directing the Assessing Officer for re-assessment on certain items. The orders passed by the CIT u/s 263 for AY 1999-00 to AY 2005-06 have been challenged by the Company in the Income Tax Appellate Tribunal ('the Tribunal'). The Tribunal has since passed order for AY 1999-00 wherein the Tribunal has decided the issue of assumption of jurisdiction against the Company and on merits, the Tribunal has allowed some of the issues and dismissed others which were referred back to the assessing officer for fresh examination. The Company has filed an appeal before the Hon'ble High Court of Delhi against the aforesaid order of the Tribunal which is pending for disposal. At this stage there is no ascertained/quantified demands. Based on legal opinion, the Company has fair chances of obtaining adequate relief before the Appellate Authorities.

It is not practical for the Company to estimate the timings of cash outflows, if any, in respect of the above pending resolution of the respective proceedings. Management does not foresee any financial implication based on advice of legal counsel.

Serious Fraud Investigation Office ('SFIO') has filed a case against one of the past vendors, from whom the Company has obtained certain services during FY 2002-05, which are also the subject matter of the above-mentioned matter u/s 263. Recently, the Company has received a copy of partial complaint from the Court of ACMM, Delhi, who has made the Company also a party to the above case. While the Company has requested for a complete copy of complaint, which is yet to be received, based on the legal advice the matter is not maintainable and accordingly the Company has filed a revision petition challenging the summoning order of the Court, which is pending to be heard.



(Amount in Rs. Millions, unless otherwise stated)

### c) Guarantees

34

- Bank Guarantees issued by Bankers outstanding at the end of the year Rs. 8.99 Million (Previous year Rs. 9.47 Million).
- ii. Corporate Guarantee issued to ICICI Bank Canada to secure Ioan of Rs. 304.02 Million [CAD 5.00 Million] (Previous year Rs. 291.00 Million [CAD 5.00 Million]), [Amount Outstanding at the end of the year Rs. 48.64 Million [CAD 0.80 Million], (Previous year Rs. 139.68 Million [CAD 2.40 Million]) availed by NIIT Learning Solutions (Canada) Limited.
- Corporate Guarantee issued to ICICI Bank UK for availing working capital limits on behalf of NIIT Limited, UK Rs. 419.28 Million (GBP 4.20 Million) (Previous year Rs. 424.02 Million (GBP 4.20 Million), [Amount Outstanding at the end of the year Rs. Nil (Previous year Rs. Nil)].

### 32 Capital and Other Commitments

- (a) Estimated amount of contracts remaining to be executed on capital account (net of advances) not provided for Rs. 22.68 Million (Previous year Rs.7.68 Million).
- (b) For commitments related to lease arrangements, Refer note 7.
- (c) The Company has issued letter of supports to provide need based financial support to its subsidiary company, namely, NIIT Learning Systems Limited [Formerly known as Mindchampion Learning Systems Limited].

33	Dividend	Year e	ended
	Declared and paid during the year and previous year	March 31, 2022	March 31, 2021
	Cash dividends on equity shares declared and paid:		
	Final dividend for the F.Y. 2020-21: Rs. 2.50 per share (F.Y. 2019-20: Rs. 2.00 per share)	333.17	283.33
	Interim dividend for the F.Y. 2021-22 Rs. 3.00 per share (F.Y. 2020-21: Nil)	401.22	-
		734.39	283.33

Earnings Per Share	Year e	nded
	March 31, 2022	March 31, 2021
From Continuing operations		
Profit attributable to Equity Shareholders (Rs. Million) (A)	1,462.09	567.14
From Discontinued operations		
Loss attributable to Equity Shareholders (Rs. Million) (B)	(38.92)	(31.03)
From Continuing and Discontinued operations		
Profit attributable to Equity Shareholders (Rs. Million) (C)	1,423.17	536.11
Weighted average number of Equity Shares outstanding during the year (Nos.) – (D)	134,430,448	141,777,217
Add : Effect of Potential Dilutive Shares (being Stock options) (Nos.)	3,209,571	1,834,146
Weighted average shares outstanding considered for determining Diluted Earnings per Share (Nos.) - (E)	137,640,019	143,611,363
Nominal Value of Equity Shares (Rs.)	2	2
From Continuing operations		
Basic Earnings per Share (Rs.) (A/D)	10.88	4.00
Diluted Earnings per Share (Rs.) (A/E)	10.63	3.95
From Discontinued operations		
Basic loss per Share (Rs.) (B/D)	(0.29)	(0.22)
Diluted loss per Share (Rs.) (B/E)	(0.29)	(0.22)
From Continuing and Discontinued operations		
Basic Earnings per Share (Rs.) (C/D)	10.59	3.78
Diluted Earnings per Share (Rs.) (C/E)	10.34	3.73



(Amount in Rs. Millions, unless otherwise stated)

### 35 Related Party Transactions :

- A. Related party relationship where control exists: Subsidiaries
- 1 NIIT Institute of Finance Banking and Insurance Training Limited
- 2 NIIT Learning Systems Limited (Formerly known as Mindchampion Learning Systems Limited, name changed w.e.f January 18, 2022)
- 3 NIIT Yuva Jyoti Limited (Liquidated on February 25, 2022)
- 4 NIIT Institute of Process Excellence Limited (Under Voluntary Liquidation w.e.f. February 19, 2020)
- 5 NIIT USA Inc, USA
- 6 Stackroute Learning Inc, USA (subsidiary of entity at serial no. 5 incorporated on December 29, 2020)
- 7 NIIT Limited, UK
- 8 NIIT Malaysia Sdn. Bhd, Malaysia
- 9 NIIT West Africa Limited
- 10 NIIT GC Limited, Mauritius
- 11 NIIT (Ireland) Limited
- 12 NIIT Learning Solutions (Canada) Limited (subsidiary of entity at serial no. 11)
- 13 Eagle international Institute Inc. USA (subsidiary of entity at serial no. 5 till June 30, 2021, merged with NIIT (USA) Inc, USA w.e.f. July 01, 2021)
- 14 Eagle Training Spain, S.L.U (subsidiary of entity at serial no. 13 till June 30, 2021, Subsidiary of Entity at Serial no. 5 w.e.f. July 01, 2021)
- 15 PT NIIT Indonesia, Indonesia (under liquidation)
- 16 NIIT China (Shanghai) Limited, Shanghai (subsidiary of entity at serial no. 10)
- 17 NIIT Wuxi Service Outsourcing Training School, China (Deregistered on June 24, 2020) (subsidiary of entity at serial no. 16)
- 18 Wuxi NIIT Information Technology Consulting Limited, China (entity closed on October 30, 2020) (subsidiary of entity at serial no. 16)
- 19 Su Zhou NIIT Information Technology Consulting Limited, China (subsidiary of entity at serial no. 18, ceases to exist as step-down subsidiary of the Company w.e.f. October 30, 2020)
- 20 Changzhou NIIT Information Technology Consulting Limited (subsidiary of entity at serial no. 18, ceases to exist as stepdown subsidiary of the Company subsidiary w.e.f. October 30, 2020)
- 21 Chengmai NIIT Information Technology Company Limited, China (Under process of closing) (subsidiary of entity at serial no. 16)
- 22 Chongqing An Dao Education Consulting Limited, China (subsidiary of entity at serial no. 16)
- 23 Chongqing NIIT Education Consulting Limited, China (Closed on January 20, 2021) (subsidiary of entity at serial no. 16)
- 24 NingXia NIIT Education Technology Company Limited, China (subsidiary of entity at serial no. 16)
- 25 Guizhou NIIT information technology consulting Co., Limited, China (subsidiary of entity at serial no. 16)
- 26 NIIT (Guizhou) Education Technology Co., Limited, China (subsidiary of entity at serial no. 16)
- 27 RPS Consulting Private Limited (w.e.f. October 01, 2021)

## B. Other related parties with whom the Company has transacted:

## a) Key Management Personnel

- 1 Mr. Rajendra S Pawar (Chairman)
- 2 Mr. Vijay K Thadani (Vice-Chairman & Managing Director)
- 3 Mr. P Rajendran (Joint Managing Director)
- 4 Mr. Sapnesh Kumar Lalla (Executive Director & Chief Executive Officer w.e.f. August 05, 2021)
- 5 Mr. Anand Sudarshan (Independent Director)
- 6 Mr. Ashish Kashyap (Independent Director- resigned w.e.f. August 30, 2021)
- 7 Ms. Geeta Mathur (Independent Director)
- 8 Mr. Ravinder Singh (Independent Director)
- 9 Ms. Sangita Singh (Independent Director w.e.f. June 05, 2021)
- 10 Ms. Avani Vishal Davda (Independent Director w.e.f. June 05, 2021)
- 11 Mr. Udai Singh Pawar (Non executive Director w.e.f. August 05, 2021)
- 12 Ms. Leher Vijay Thadani (Non executive Director w.e.f. August 05, 2021)



Contd

# Notes to the Standalone Financial Statements for the year ended March 31, 2022

(Amount in Rs. Millions, unless otherwise stated)

- 13 Mr. Ravindra Babu Garikipati (Independent Director w.e.f. November 11, 2021) 14 Mr. Amit Roy (Chief Financial Officer -Till June 04, 2020)
- 15 Mr. Sanjay Mal (Chief Financial Officer-w.e.f. June 05, 2020)
- 16 Mr. Deepak Bansal (Company secretary)
- **Relatives of Key Management Personnel** b)
- 1 Ms. Renuka Thadani (Wife of Vijay K Thadani)

#### Parties in which the Key Management Personnel of the Company are deemed to be interested c)

- 1 NIIT Institute of Information Technology
- 2 NIIT University
- 3 Naya Bazaar Novelties Private Limited
- 4 **NIIT** Foundation
- 5 NIIT Network Services Limited

#### С. Key management personnel compensation Year ended March 31, 2022 March 31, 2021 Short-term employee benefits\* 130.76 30.16 5.55 Post-employment benefits 1.43 Commission, Sitting fees, Remuneration and Other reimbursements paid to 28.91 15.32 Non Executive & Independent Directors 165.22 46.91 **Total compensation**

\*Excludes value of employee stock options.

#### D. Terms and conditions

Transactions relating to dividends, subscriptions for new equity shares were on the same terms and conditions that applied to other shareholders.

Transactions with related parties during the year were based on terms that would be available to third parties. All other transactions were made in ordinary course of business and at arm's length price.

ordinary course of business and at arm's length price.

All outstanding balances are unsecured and are repayable in cash.

#### Ε. Details of significant transactions and balances with related parties :

Nature of Transactions	Subsidiaries	Key Management Personnel	Relatives of Key Management Personnel	Parties in which Key Management Personnel of the Company are deemed to be interested	Total
Purchase of Goods	-	-	-	0.14	0.14
	(0.14)	-	-	(0.27)	(0.41)
Purchase of Property, Plant and equipment	0.40	-	-	-	0.40
	(0.72)	-	-	-	(0.72)
Sale of Services	2,210.46	-	-	-	2,210.46
	(2,124.80)	-	-	-	(2,124.80)
Purchase of Services-Professional Technical &	374.04	-	0.98	-	375.02
Outsourcing expenses and others	(510.42)	-	(0.98)	-	(511.40)
Recovery from subsidiaries for Corporate and	298.43	-	-	-	298.43
Management Support Services	(243.63)	-	-	-	(243.63)
Recovery of share based payments from	68.47	-	-	-	68.47
	(17.90)	-	-	-	(17.90)
Recovery of other expenses from	7.12	-	-	2.07	9.19
	(13.59)	-	-	(1.94)	(15.53)
Recovery of other expenses from (under the head	8.63	-	-	0.29	8.92
other income)	(5.46)	-	-	(0.75)	(6.21)



(Amount in Rs. Millions, unless otherwise stated)

Nature of Transactions	Subsidiaries	Key Management Personnel	Relatives of Key Management Personnel	Parties in which Key Management Personnel of the Company are deemed to be interested	Total
Recovery of Professional Technical & Outsourcing	36.13	-	-	-	36.13
expenses by	(14.92)	-	-	-	(14.92)
Recovery of Employee Benefits expenses by	-	-	-	-	-
	(1.08)	-	-	-	(1.08)
Recovery of other expenses by	0.64	0.19	-	1.83	2.66
	(1.40)	(0.12)	-	(7.00)	(8.52)
Royalty paid	24.19	-	-	-	24.19
	(10.09)	-	-	-	(10.09)
Interest Income	-	-	-	-	-
	(17.72)	-	-	-	(17.72)
Dividend Income	743.64	-	-	-	743.64
	-	-	-	-	-
Corporate Guarantee Charges (included in Other	3.60	-	-	-	3.60
Non-Operating Income)	(1.84)	-	-	-	(1.84)
Expenditure towards Corporate Social Responsibility	-	-	-	5.70	5.70
(CSR) activities	-	-	-	(3.10)	(3.10)
Donation paid	-	-	-	-	-
	-	-	-	(10.00)	(10.00)
Investment made	-	-	-	-	-
	(811.94)	-	-	-	(811.94)
Provision for impairment of Investments	-	-	-	-	-
	(682.53)	-	-	-	(682.53)
Reversal of provision for impairment of Loan to	-	-	-	-	-
Subsidiary	(300.00)	-	-	-	(300.00)
Loans Given	-	-	-	-	-
	(50.00)	-	-	-	(50.00)
Loans Given Received Back	-	-	-	-	-
	(350.00)	-	-	-	(350.00)

Previous year figures of March 31, 2021 are given in parenthesis. Refer notes 31 and 32 for Guarantees, collaterals and commitments.

### F. Outstanding Balances :

Particulars	Subsidiaries	Key Management Personnel	Parties in which Key Management Personnel of the Company are deemed to be interested	Total
Receivables				
March 31, 2022	631.83	0.26	0.71	632.80
March 31, 2021	(586.83)	(0.48)	(0.88)	(588.19)
Payables				
March 31, 2022	194.88	11.37	0.33	206.58
March 31, 2021	(241.18)	(8.45)	(0.31)	(249.94)

Refer notes 31 and 32 for Guarantees, collaterals and commitments as at the year end.



### 36 Segment Information

(Amount in Rs. Millions, unless otherwise stated)

The Company is engaged in providing Education & Training Services in a single segment. Based on "Management Approach", as defined in Ind AS 108 – Operating Segments, the Chief Operating Decision Maker (CODM) evaluates the performance and allocates resources based on the analysis of performance of the Company as a whole. Its operations are, therefore, considered to constitute a single segment in the context of Ind AS 108 – Operating Segments.

As per Ind AS 108 - Operating Segments, where the financial report contains both the consolidated financial statements of a parent as well as the parent's separate financial statements, segment information is required only in the consolidated financial statements, Accordingly, no segment information is disclosed in these standalone financial statements of the Company.

### 37 Discontinued operations

During the year 2019-20, in line with its stated long term strategy of reducing exposure to low margin, capital intensive government business, the Company had decided not to pursue new skills contracts and decided to discontinue operations post completion of continuing commitments. These contracts were transferred from its wholly owned subsidiary NIIT Yuva Jyoti Limited (Liquidated on February 25, 2022) through an agreement.

In pursuance of applicable accounting standard (IND AS - 105), the net results (i.e. revenue minus expenses) of such operations are disclosed separately as loss from 'Discontinued Operations'.

### Net results of Discontinued Operations :

Particulars	Year	ended
raniculars	March 31, 202	2 March 31, 2021
Revenue	0.3	9 1.08
Other Income	1.1	1 0.77
Expenses	(51.60	)) (32.88)
Loss before tax from discontinued operations	(50.10	) (31.03)
Tax Expenses*	(11.18	3) -
Loss after tax from discontinued operations	(38.92	(31.03)

\*Includes deferred tax credit amounting to Rs. 10.89 Million.

### Cash flow from Discontinued Operations

Particulars	Year e	nded
raniculars	March 31, 2022	March 31, 2021
Net Cash flow used in operating activities	(5.49)	(17.87)
Net Cash flow generated from investing activities	0.42	2.84
Net Cash flow used in financing activities	-	(0.34)

### 38 Additional Regulatory Information

- i) There are no immovable properties included in Property Plant and Equipment, whose title deeds are not held in the name of the Company.
- ii) The Company has not revalued its Property, Plant and Equipment (including Right of use assets) and intangible assets during the year ended March 31, 2022.
- iii) The Company does not have any Benami property, where any proceeding has been initiated or pending against the Company for holding any Benami property under the Benami Transactions (Prohibition) Act, 1988 and rules made thereunder.
- iv) The Company has not been declared wilful defaulter by any bank or financial institution or government or any government authority, as per the available information.
- v) Relationship with Struck off Companies:

Name of the struck off company	Nature of transactions with struck off company	Balance outstanding as on March 31, 2022	Balance outstanding as on March 31, 2021	Relationship with the struck off company, if any, to be disclosed
P2RL Institute Of Computer Studies Private Limited	Trade Receivable	-	1.17	None
Shriiram Infocons Private Limited	Trade Receivable	-	1.20	None
Shreya Automobile Services Private Limited	Trade Receivable	-	1.05	None
Ajay IT Solutions Private Limited	Trade Receivable	-	1.58	None



(Amount in Rs. Millions, unless otherwise stated)

	Nature of	(Amooni in	Rs. Millions, unles	
Name of the struck off company	transactions with struck off company	Balance outstanding as on March 31, 2022	Balance outstanding as on March 31, 2021	Relationship with the struck off company, if any, to be disclosed
Dolce Data Systems Private Limited, Coral Inforech Private Limited, Prasad Software Private Limited, Ask Infotech Private Limited, Couto Data Systems Private Limited, Sri Sai Prabhu Computers Private Limited, Anudeep Infotech Private Limited, Ramana Systems Private Limited, Rifson Infotech Private Limited, Surbhi Computers Private Limited, Edutech Centre Private Limited, Venkata Bayamma Infotech Private Limited, Unique Computech Private Limited, D Info Education Centre Private Limited, O.S. Business Solutions Private Limited, Singrauli Infotech Private Limited, Crux Career Labs Private Limited, Saraswati Vidya Private Limited, Sudharsanam IT Academy Private Limited, Sudharsanam IT Academy Private Limited, Just Software Services Private Limited, JMG Computer Education Private Limited, Intuitive IT Labs Private Limited, Noble Career Solutions Private Limited, Divinity Infotech Private Limited, Culverin Infotech Solutions Private Limited, Subas Computers Private Limited, Vaishnavi Techno Solutions Private Limited, Suvipr Infotech Private Limited, Subas Computers Private Limited, Vaishnavi Techno Solutions Private Limited, Jeen Career Solution Private Limited, Shambhvi Education Private Limited, Subas Computers Private Limited, Vaishnavi Techno Solutions Private Limited, Solutions Private Limited, Schenmoor Technologies Private Limited, Kokom Info Private Limited, Jeen Career Solutions Private Limited, Vishalakshi Education Systems Private Limited, Saq Institute Private Limited, White Orchid IT Solutions Private Limited, Ran Eduvision Private Limited, Agurda Arjit Multiservices Private Limited, Agurda Arjit Multiservices Private Limited, Apyrda Arjit Multiservices Private Limited, Tirumala Tanaya Soft Solutions Private Limited, Du Info education Centre Private Limited, Sovoflakes Educations Private Limited, Netspyder Networks Private Limited, Basaveshwara IT Solutions Private Limited, Basaveshwara IT	Trade Receivable	-	10.35*	None
S One Technologies Private Limited	Trade Payable	(1.59)	(1.59)	None
Dhan Sree Computers Private Limited	Trade Payable	(1.60)	(1.60)	None
Softline Informatics Private Limited, Sathya Sudha Computers Private Limited, Insoft Technologies Private Limited, Joshison's Computers Private Limited, Sri Veerabhadra Infotech Private Limited, Vegi's Computers Private Limited, Rhino Infotech Private Limited, Assam Computer Services Private Limited, Cognistyx Business Solutions Private, Hariharan Technologies Private Limited, Tatwamasi Infotech Bijapur Private Limited	Trade Payable	(2.81)*	(2.89)*	None

\*Individual Companies with balance less than Rs. 1 Million.

vi) The Company does not have any transaction which is not recorded in the books of accounts that has been surrendered or disclosed as income during the year in the tax assessments under the Income Tax Act, 1961.

vii) The Company has not traded or invested in cryptocurrency transactions during the financial year and there is no balance as at year end.

Matrice Analysis cand its elements           Kitic Analysis cand its elements           Editos         Numerior         Denominator         Acre 131, 2023         Acre 132         Acre 131, 2023         Acre 131, 2023         Acre 132         Acre 132 <t< th=""><th>Ž</th><th>Notes to the Standal</th><th>lone Financial Statements for the year ended March 31, 2022</th><th>ents for the year</th><th>r ended March 31, 2</th><th>022</th><th>Contd</th></t<>	Ž	Notes to the Standal	lone Financial Statements for the year ended March 31, 2022	ents for the year	r ended March 31, 2	022	Contd
Kertio Anclysis and its elementsKertio Anclysis and its elementsLurear katioLurear katioSchringeSchringeSchringeCurrear katioEurar MaseisCurrear Labelities $6.7$ $9.3$ $28\%$ Debt- Equity katioEorar MaseisCurrear Labelities $0.01$ $0.01$ $0.01$ $0.01$ Debt- Equity katioEorar MaseisSchreholder's Equity $0.01$ $0.01$ $0.01$ $0.01$ Debt- Equity katioEorar MaseisBeht Service $1.63$ $2.54\%$ $2.54\%$ Return on Equity RatioInter et + Other non-curshAneroge Inventory $1.63$ $2.5\%$ $2.5\%$ Return on Equity RatioNet Politi catronAneroge Inventory $2.85\%$ $2.5\%$ $2.5\%$ $2.5\%$ Mentory Turnoer RatioCest of goods soldAneroge Inventory $2.85\%$ $2.5\%$ $2.5\%$ $2.5\%$ Mentory Turnoer RatioCest of goods soldAneroge Inventory $2.85\%$ $2.5\%$ $2.5\%$ $2.5\%$ Mentory Turnoer RatioCest of goods soldAneroge Inventory $2.85\%$ $2.5\%$ $2.5\%$ $2.5\%$ Mentory Turnoer RatioCest of goods soldAneroge Inventory $2.85\%$ $2.5\%$ $2.5\%$ $2.5\%$ Mentory Turnoer RatioNet Politi catronInde creditors $2.7\%$ $2.5\%$ $2.5\%$ $2.5\%$ Mentory Turnoer RatioMentory EquitionMentory Equition $2.5\%$ $2.5\%$ $2.5\%$ $2.5\%$ Mentor RatioMentor Interest & unoMentory							(Amount in Rs. Millions, unless otherwise stated)
NumeratorDenominatorMarch 31, 2021%ChangeRatioCurrent AsetsCurrent Liabilities $6.7$ $9.3$ $(28\%)$ quity RatioTold Daht = Borrowings +Shareholder's Equity $0.01$ $0.01$ $0.01$ $0.05$ quity RatioTown EmminesEmmines on labels for debtShareholder's Equity $0.01$ $0.01$ $0.07$ more CoverageEmmines on labels for debtShareholder's Equity $0.01$ $0.01$ $0.01$ $0.07$ more CoverageNon-voce Neth Poth difer taxes +Debt Service $16.3$ $3.5\%$ $177\%$ more RatioNet Poths difer taxes +Non-voce Neth Poth difer taxes + $16.3$ $3.5\%$ $177\%$ more RatioNet Poths difer taxes +Non-voce Neth Poth difer taxes + $16.3$ $3.5\%$ $177\%$ more RatioNet Poths difer taxes +Non-voce Neth Poth difer taxes + $16.3$ $3.5\%$ $177\%$ more RatioCast of goods soldAverage Inventory $28.5$ $5.3$ $3.5\%$ $177\%$ more RatioCast of goods soldAverage Inventory $28.5$ $5.0$ $3.5\%$ $17\%$ more RatioCast of goods soldAverage Inventory $28.5$ $5.0$ $3.5\%$ $17\%$ more RatioCast of goods soldAverage Inventory $28.5$ $5.0$ $3.5\%$ $17\%$ more RatioCast of goods soldAverage Inventory $28.5$ $5.0$ $5.0$ $5.0$ $5.0$ more RatioCast of goods soldAverage Interest Cast of Cast	viii)		ements				
Current AsetsCurrent Liabilities $6.7$ $9.3$ $(28\%)$ Total Debt = Borrowings +Shareholder's Equity $0.01$ $0.01$ $0\%$ Total Debt = Borrowings +Shareholder's Equity $0.01$ $0.01$ $0\%$ Eernings available for dathService $16.3$ $4.6$ $254\%$ Non-cash operating expensesAerrage $8.7\%$ $3.5\%$ $177\%$ Non-cash operating expensesAerrage Inventory $28.5$ $5.9$ $383\%$ Non-cash operating expensesAerrage Inventory $28.5$ $5.9$ $383\%$ Non-cash operating expensesIndefersion $28.5$ $5.0$ $5.0$ $5.0$ Non-cash operating expensesIndefersion $28.5$ $5.0$ $5.0$ $5.0$ Non-cash operating expensesIndefersion $28.5$ $5.0$ $5.0$ $5.0$ Non polaritiesIndefersion $2.0\%$ $5.0\%$ $1.0\%$ Non polaritiesIndefersion $5.0$ $5.0\%$ $5.0\%$ $1.0\%$ Non polaritiesIndefersion $5.0\%$ $5.0\%$ $5.0\%$ $5.0\%$ Non polaritiesIndefersion $5.0\%$ $1.6\%$ $5.0\%$ $5.0\%$ Not politiesIndefersion $5.0\%$ $5.0\%$ $1.0\%$ Not politiesNet PolitiesNe		Ratios	Numerator	Denominator	March 31, 2022 March 31,		
Total Debt = Borrowings + leves bioliniseShoreholder's Equity0.010.010.04Formigas ordibles for debt service - Net Profit offer taxes + Nen-cash operating expensesBeth Service16.34.6254%Nen-cash operating expenses adjustmentsMereage invention9.7%3.5%177%Net Profits after taxes + industmentsMereage invention9.7%3.5%177%Net Profits after taxesAverage invention28.55.9383%Net Profits after taxesAverage invention28.55.9383%Net Profits after taxesAverage invention28.55.9383%Net Profits after taxesAverage invention3.23.07%Net Profits after taxesAverage invention3.23.07%Net ProfitIndustruestAverage Working4.0%3.1.1%3.5%Net ProfitNet ProfitAverage Working4.0%1.4%1.1%Net ProfitNet ProfitAverage Working4.0%3.1.1%3.6%Net ProfitNet ProfitAverage Working4.0%3.1.1%3.6%Net ProfitNet ProfitNet Profit9.4%3.1.1%3.6%Net ProfitNet ProfitNet Safe4.6%3.1.1%3.6%Net ProfitNet ProfitNet Safe4.6%3.1.1%3.6%Net ProfitNet ProfitNet Safe4.0%3.1.1%3.6%Net ProfitNet ProfitNet Safe4.0%3.1.1%3.1		Current Ratio	Current Assets	Current Liabilities	6.7		
Ecrimings available for debr service= Net Polit diret mases + Non-cash pertoring expresses     16.3     4.6     254%       Non-cash pertoring expresses + Interest + Other non-cash adjustments     Non-cash pertoring expresses     177%     3.5%     177%       Non-cash adjustments     Average Inventory     28.5     5.9     383%       Ver     Total safes     Average Inventory     28.5     5.9     383%       Ver     Total safes     Average Inventory     28.5     5.9     383%       Ver     Total safes     Total creditors     3.2     3.0     7%       Ver     Total safes     Total creditors     3.2     3.0     7%       Ver     Total safes     Total creditors     3.2     3.0     7%       Ver     Total creditors     3.2     3.0     7%     3.5%       Ver     Net Profit     Average Investige     42.0%     3.1%     119%       Net Profit     Net Profit     Net Safes     14.6%     119%       Met Profit     Net Profit     Net Safes     5.0     14.6%       Into a safe unstructured from invested     Versite of total current     9.4%     3.8%     14.7%       Into a safe unstructured from invested     Versite of total current     9.4%     3.8%     14.7%       Into		Debt- Equity Ratio	Total Debt = Borrowings + Lease liabilities	Shareholder's Equity	0.01	0.01	0%
Net Profits after taxes         Average Shareholder's Equity         9.7%         3.5%         177%           or         Cost of goods sold         Average Inventory         28.5         5.9         383%           ver         Total sales         Trade         5.0         5.1         (2%)           ver         Total sales         Trade creditors         5.0         5.1         (2%)           ver         Total purchases         Trade creditors         3.2         3.1.1%         35%           atio         Net Sales         Copial (i.e. Total current assets         42.0%         31.1%         35%           atio         Net Profit         Net Sales         2.0%         14.6%         119%           atio         Net Profit         Net Sales         2.0%         3.1.1%         35%           for         Sales         Capital (i.e. Total current assets         42.0%         3.1.1%         3.6%           for         Net Profit         Net Sales         Sales         3.1.6%         1.1.7%           for         Net Sales         Sales         5.4%         3.8%         1.4.6%           for         Net Profit         Net Sales         Sales         5.9%         1.4.7% <t< td=""><td></td><td>Debt Service Coverage Ratio</td><td>Earnings available for debt service= Net Profit after taxes + Non-cash operating expenses + Interest + Other non-cash adjustments</td><td>Debt Service</td><td>16.3</td><td>4.6</td><td>Repayment of entire term loan from Banks and 254% improvement in profitability has resulted in better debt service coverage ratio.</td></t<>		Debt Service Coverage Ratio	Earnings available for debt service= Net Profit after taxes + Non-cash operating expenses + Interest + Other non-cash adjustments	Debt Service	16.3	4.6	Repayment of entire term loan from Banks and 254% improvement in profitability has resulted in better debt service coverage ratio.
o     Cost of goods sold     Average Inventory     28.5     5.9     383%       ver     Total sales     Trade     5.0     5.1     (2%)       ver     Total purchases     Trade     5.0     5.1     (2%)       in     Average Working     3.2     3.0     7%       of blab     Met Sales     Average Working     3.2     3.0     7%       Average Working     Average Working     Average Working     3.1.1%     35%       And Polit     Net Sales     Average Working     42.0%     31.1%     35%       And Polit     Net Profit     Net Sales     32.0%     14.6%     119%       Earnings before interest & taxes     Earnings before interest & taxes     Capital employed =     9.4%     3.8%     147%       Income generated from invested     Weighted     4.66%     7.90%     147%       Income generated from invested     Weighted     4.66%     7.90%     147%       Income generated from invested     Weighted     4.66%     7.90%     147.0%       Income generated from invested     Weighted     4.66%     7.90%     147.6%		Return on Equity Ratio	Net Profits after taxes	Average Shareholder's Equity	9.7%	3.5%	
ver         Total sales         Trade         5.0         5.1         (2%)           Total purchases         Trade creditors         3.2         3.0         7%           Total purchases         Trade creditors         3.2         3.0         7%           Not         Merchases         Average Working         3.1.1%         35%           Not         Merchases         Average Working         42.0%         31.1%         35%           Indolution         Net Profit         Net Sales         42.0%         31.1%         35%           Indolution         Net Profit         Net Sales         14.6%         119%           Indolution         Net Profit         Net Sales         32.0%         14.6%         147%           Earnings before interest & taxes         Total amployed =         9.4%         3.8%         147%           Income generated from invested         Weighted Net worth         9.4%         7.90%         (41.0%)           Income generated from invested         Weighted investments         4.66%         7.90%         (41.0%)           Income generated from invested         Weighted         4.93%         5.84%         (15.6%)		Inventory Turnover Ratio	Cost of goods sold	Average Inventory	28.5	5.9	
Total purchase         Tade creditors         3.2         3.0         7%           Interpurchase         Average Working         Average Working         31.1%         35%           Average Working         Capital (i.e. Total         42.0%         31.1%         35%           Net Profit         Net Profit         Net Sales         5.0%         14.6%         119%           Net Profit         Net Profit         Net Sales         5.84%         117%         35%           Induction         Net Profit         Net Sales         32.0%         14.6%         117%           Earnings before interest & taxes         Ranoings         Capital employed = 9.4%         9.4%         3.8%         147%           Income generated from invested         Weighted         4.66%         7.90%         (41.0%)           Income generated from invested         Weighted         4.36%         5.84%         (15.6%)		Trade Receivable Turnover Ratio	Total sales	Trade receivables	5.0	5.1	(2%)
umover Ratio     Net Sales     Average Working     42.0%     31.1%     35%       umover Ratio     Net Profit     current assets test Total current     42.0%     31.1%     35%       io     Net Profit     Net Profit     Net Sales     14.6%     119%       io     Net Profit     Net Sales     32.0%     14.6%     119%       pial     Earnings before interest & taxes     Capital employed = 1 angible Net worth     9.4%     3.8%     147%       streent     Earnings before interest & taxes     Earnings before interest & taxes     4.66%     7.90%     (41.0%)       streent     Income generated from invested     Weighted     4.93%     5.84%     (15.6%)       streent     Income generated from invested     Weighted     4.93%     5.84%     (15.6%)		Trade Payable Turnover Ratio	Total purchases	Trade creditors	3.2	3.0	7%
io     Net Profit     Net Sales     32.0%     14.6%     119%       pide     Earnings before interest & taxes     Capital employed = 1 angible Net worth + Leose liabilities + Borrowings     9.4%     3.8%     147%       estment     A leose liabilities + + Leose liabilities + todds     9.4%     3.8%     147%       estment     A leose liabilities + + Leose liabilities + todds     9.4%     7.90%     (41.0%)       indice     Benrowings     A leose line investments     4.66%     7.90%     (41.0%)       indice     Income generated from invested     Weighted     4.93%     5.84%     (15.6%)		Net Capital Turnover Ratio	Net Sales	Average Working Capital (i.e. Total current assets less Total current liabilities)		31.1%	35% Revenue growth has resulted in improvement in the Ratio.
pilal Earnings before interest & taxes Earnings before interest & taxes H - Lease liabilities + Borrowings estiment Income generated from invested Weighted tunds werage investments Income generated from invested Weighted tunds Income generated from invested Weighted tunds Income generated from invested Weighted Verify (15.6%) lowering of interest rates by banks and oftition timenation interest of the current year.		Net Profit Ratio	Net Profit	Net Sales		14.6%	Improvement in profitability (induding dividend 119% from subsidiary) has resulted in improvement in the ratio.
estment Income generated from invested Weighted funds average investments 4.66% 7.90% (41.0%) average investments 4.93% 5.84% (15.6%) funds funds average investments 4.93% 5.84% (15.6%)		Return on Capital Employed	Earnings before interest & taxes	Capital employed = Tangible Net worth + Lease liabilities + Borrowings	9.4%	3.8%	147% Improvement in profitability has resulted in improvement in the ratio.
Income generated from invested Weighted 4.93% 5.84% (15.6%) funds		Return on Investment Mutual funds	Income generated from invested funds			%06`2	
		Fixed deposits	Income generated from invested funds	Weighted average investments		5.84%	

NIIT Learning Systems Limited



NIIT Learning Systems Limited



#### Notes to the Standalone Financial Statements for the year ended March 31, 2022 Contd..

#### (Amount in Rs. Millions, unless otherwise stated)

ix) The Board of Directors of the Company, in its meeting held on January 28, 2022 has approved a Composite Scheme of Arrangement under section 230 to 232 and other applicable provisions of the Companies Act 2013 between NIIT Limited (Transferor Company) and NIIT Learning Systems Limited (Formerly known as Mindchampion Learning Systems Limited) (Transferee Company) a wholly owned subsidiary of the Company and their respective shareholders and creditors ("Scheme"). The Scheme inter-alia provides for, (i) Transfer and Vesting of CLG Business Undertaking by the Transferor Company to Transferee Company, (ii) Reduction and cancellation of Share Capital of Transferee Company held by Transferor Company, (iii) Issuance and allotment of shares by the Transferee Company to the shareholders of Transferor Company in consideration of transfer of CLG Business undertaking.

The Appointed Date for the Scheme is April 1, 2022 or such other date as directed by the Hon'ble Chandigarh Bench of the National Company Law Tribunal ("NCLT"). The Scheme is subject to receipt of regulatory and other approvals inter-alia approval from BSE Limited, National Stock Exchange of India Limited, SEBI, shareholders, creditors, NCLT and others, as may be applicable.

Pending regulatory approvals and other compliances, the financial statements of the Company does not have impact of the Scheme. Expenses related to the Scheme have been recognised as an exceptional item in the statement of Profit and loss.

These financial statements include revenue from operations of CLG Business Undertaking of Rs. 3,193.91 Million for the year ended March 31, 2022.

- x) The Company has not advanced or loaned or invested funds to any other person(s) or entity(ies), including foreign entities (Intermediaries) with the understanding that the Intermediary shall:
  - (a) Directly or indirectly lend or invest in other persons or entities identified in any manner whatsoever by or on behalf of the company (Ultimate Beneficiaries) or
  - (b) Provide any guarantee, security or the like to or on behalf of the Ultimate Beneficiaries
- xi) The Company has not received any fund from any person(s) or entity(ies), including foreign entities (Funding Party) with the understanding (whether recorded in writing or otherwise) that the Company shall:
  - (a) Directly or indirectly lend or invest in other persons or entities identified in any manner whatsoever by or on behalf of the Funding Party (Ultimate Beneficiaries) or
  - (b) Provide any guarantee, security or the like on behalf of the Ultimate Beneficiaries
- xii) The Company has been sanctioned working capital limits in excess of Rs. 50 Million in aggregate from banks during the year on the basis of security of current assets of the Company. The quarterly returns / statements filed by the Company with such banks are in agreement with the books of accounts of the Company.
- 39 The Code on Social Security, 2020 ('Code') relating to employee benefits during employment and post-employment benefits received Presidential assent in September 2020. However, the date on which the Code will come into effect has not been notified. The Company will assess the impact of the Code when it comes into effect and will record any related impact in the period when the Code becomes effective.
- 40 Previous year/ period figures have been regrouped / reclassified to conform the current period classification.

Signatures to Notes '1 ' to ' 40 ' above of these Financial Statements.

### For S.R.Batliboi & Associates LLP

For and on behalf of the Board of Directors of NIIT Limited

Chartered Accountants Firm Registration No.: 101049W/E300004

#### Sanjay Bachchani

Partner Membership No. 400419

Place: Gurugram Date : May 24, 2022 **Rajendra S Pawar** Chairman DIN - 00042516

#### Sapnesh Kumar Lalla Executive Director &

Chief Executive Officer DIN - 06808242 Vijay K Thadani Vice-Chairman & Managing Director DIN - 00042527

Sanjay Mal Chief Financial Officer Deepak Bansal Company Secretary



#### To the Members of NIIT Limited

#### Report on the Audit of the Consolidated Financial Statements

#### Opinion

We have audited the accompanying consolidated financial statements of NIIT Limited (hereinafter referred to as "the Holding Company"), its subsidiaries (the Holding Company and its subsidiaries together referred to as "the Group") comprising of the consolidated Balance sheet as at March 31 2022, the consolidated Statement of Profit and Loss, including the Other Comprehensive Income, the consolidated Cash Flow Statement and the consolidated Statement of Changes in Equity for the year then ended, and notes to the consolidated financial statements, including a summary of significant accounting policies and other explanatory information (hereinafter referred to as "the consolidated financial statements").

In our opinion and to the best of our information and according to the explanations given to us and based on the consideration of reports of other auditors on separate financial statements and on the other financial information of the subsidiaries, the aforesaid consolidated financial statements give the information required by the Companies Act, 2013, as amended ("the Act") in the manner so required and give a true and fair view in conformity with the accounting principles generally accepted in India, of the consolidated state of affairs of the Group, as at March 31, 2022, their consolidated profit including other comprehensive income, their consolidated cash flows and the consolidated statement of changes in equity for the year ended on that date.

#### **Basis for Opinion**

We conducted our audit of the consolidated financial statements in accordance with the Standards on Auditing (SAs), as specified under section 143(10) of the Act. Our responsibilities under those Standards are further described in the 'Auditor's Responsibilities for the Audit of the Consolidated Financial Statements' section of our report. We are independent of the Group in accordance with the 'Code of Ethics' issued by the Institute of Chartered Accountants of India together with the ethical requirements that are relevant to our audit of the financial statements under the provisions of the Act and the Rules thereunder, and we have fulfilled our other ethical responsibilities in accordance with these requirements and the Code of Ethics. We believe that the audit evidence we have obtained is sufficient and appropriate to provide a basis for our audit opinion on the consolidated financial statements.

#### **Key Audit Matters**

Key audit matters are those matters that, in our professional judgment, were of most significance in our audit of the consolidated financial statements for the financial year ended March 31, 2022. These matters were addressed in the context of our audit of the consolidated financial statements as a whole, and in forming our opinion thereon, and we do not provide a separate opinion on these matters. For each matter below, our description of how our audit addressed the matter is provided in that context.

We have determined the matters described below to be the key audit matters to be communicated in our report. We have fulfilled the responsibilities described in the Auditor's responsibilities for the audit of the consolidated financial statements section of our report, including in relation to these matters. Accordingly, our audit included the performance of procedures designed to respond to our assessment of the risks of material misstatement of the consolidated financial statements. The results of audit procedures performed by us and by other auditors of components not audited by us, as reported by them in their audit reports furnished to us by the management, including those procedures performed to address the matters below, provide the basis for our audit opinion on the accompanying consolidated financial statements.



Contd..

Key audit matters	How our audit addressed the key audit matters
	receivables and unbilled revenue (refer to the summary of and the disclosure in note 7 (ii), 7 (iii) and 16 of the consolidated
The Company derives a significant portion of its revenue	Our audit procedures included the following:
from long-term and fixed-price projects. Estimation of effort is a critical estimate to determine revenues for fixed-price contracts. This estimate has a high inherent uncertainty as it requires consideration of the progress of the contract, efforts incurred till date, and efforts required to complete	We have performed a walkthrough and obtained an understanding of the process and tested the operating effectiveness of key controls associated with the revenue recognition and accounts receivable process.
the remaining contract performance obligations. Some of the contracts have complex terms and conditions requiring management analysis, judgement and application of guidance for appropriate recognition of revenue and the	We made enquiries to management and analysed contracts on sample basis to evaluate revenue recognition in accordance with the terms and conditions of the contract. We have:
corresponding balances of accounts receivables, unbilled revenues and deferred revenues.	<ul> <li>Assessed the Company's accounting policies relating to revenue recognition;</li> </ul>
In consideration of certain key judgements and principles used for the recognition of revenue, we have identified this matter to be a key audit matter.	by reading the supporting documents including inspection of contracts/statement of work/purchase orders from
Further, the Company has a significant amount of trade receivables and unbilled revenue of Rs 2,876.69 Mn in the balance sheet. The Company has determined the allowance for the expected credit losses based on historical loss experience adjusted to reflect current and estimated future economic conditions. We focused on this risk as the balances are material and there are significant judgments involved in assessing the recoverability of	customers and documents evidencing delivery, on a test check basis;
	<ul> <li>Checked, pre and post year-end, sample of revenue recognized, with the supporting documents;</li> </ul>
	<ul> <li>Circulated the confirmations for outstanding trade receivables on a sample basis on year-end, and performed alternate procedures for the confirmations not received;</li> </ul>
trade receivables and unbilled revenue for calculating the expected credit losses.	<ul> <li>We have obtained calculation of estimated efforts budgeted by management and performed a comparative analysis to the actual efforts;</li> </ul>
	<ul> <li>Tested the ageing of trade receivables for a sample of invoices;</li> </ul>
	<ul> <li>Checked the subsequent collection made from the trade receivables and subsequent billing for unbilled revenue and inquired of management for the reasons of any long outstanding amounts and correspondences with the customers;</li> </ul>
	<ul> <li>Checked the calculation of expected credit loss model, based upon the past trend and forward-looking scenarios and ensured that recognition of the calculation of expected credit loss is in accordance with the provision of Ind AS 109;</li> </ul>
	<ul> <li>Tested the journal entries impacting revenue, using data extracted from the accounting system, made in the preparation of the consolidated financial statements;</li> </ul>
	<ul> <li>Checked the adequacy of disclosure given in the consolidated financial statement for compliance with the Accounting Standards.</li> </ul>



Contd..

	Contraction Contraction Contraction Contraction Contraction		
Key audit matters	How our audit addressed the key audit matters		
Impairment of intangible assets and goodwill (refer to and the disclosure in note 5 of the consolidated financial s	the summary of significant accounting policies in points 2 (s), (t) statements)		
Annually, the management assesses the impairment of internally generated intangible assets for each cash- generating Unit (CGU) and goodwill for an impairment test.	Our audit procedures included the following: We assessed the key information used in determining the valuation including the weighted average cost of capital, cash flow forecasts and the implicit growth. We have:		
As at the reporting date, the Company has internally generated intangible assets (including intangible assets under development) for which management has evaluated future economic benefits in accordance with Indian Accounting Standard ('Ind AS') 36, "Impairment of Assets". In consideration of the judgments required in particular with reference to the forecast of CGU cash flows and the assumptions used in estimating the value-in-use of these intangible assets and goodwill, we have identified this matter to be a key audit matter.	determining the value in use;		
<b>Recoverability of deferred tax assets</b> (refer to the sum disclosure in note 8 (i) of the consolidated financial statem	used in the cash flow forecasts were suitable. Inmary of significant accounting policies in point 2 (i) and the cents)		
The Company has recognized deferred tax assets of Rs. 308.18 Mn on timing differences. There is inherent uncertainty involved in forecasting future taxable profits, which determines the extent to which deferred tax assets are recognized. The analysis of the recoverability of such deferred tax assets has been identified as a key audit matter because the assessment process involves judgement regarding the future profitability and the likelihood of the realization of these assets. There is an inherent uncertainty involved in forecasting future taxable profits, which determines the extent to which deferred tax assets are recognized.	<ul> <li>Our audit procedures included the following:</li> <li>Checked management's calculation of the Deferred tax assets and the key assumptions used;</li> <li>Evaluated the design and implementation of key controls relating to the calculation of deferred tax asset;</li> <li>Checked the basis for estimating projected future profits and evaluated the assumptions used by management in these profit forecasts;</li> <li>Tested the tax adjustments, with the support from tax specialists, which are taken into account to estimate taxable income, applicable tax legislation and the decisions concerning the possibilities of using applicable tax benefits with respect to the group entities;</li> </ul>		
	• Checked the disclosure given in the consolidated financial statement for compliance with the Accounting Standards.		



Contd..

Key audit matters	How our audit addressed the key audit matters
Business combination (refer to the summary of significant of the consolidated financial statements)	accounting policies in point 2 (k) and the disclosure in note 39
During the year, the Group made a strategic investment in RPS Consulting Private Limited on October 01, 2021. 70% stake of the Investee Company was purchased on October 01, 2021, and accordingly obtained control. The Group has determined October 01, 2021, as the date of acquisition of control. The assets and liabilities acquired were recognised at fair value at the date of acquisition. Goodwill was recognised as the remaining portion of the purchase price that was not allocated to the acquired assets and liabilities as part of the purchased price allocation.	<ul> <li>With respect to the accounting for the acquisition:</li> <li>Read the share purchase agreement with the shareholders of RPS Consulting Private Limited for obtaining an understanding of the acquisition and to evaluate the financial statement impact;</li> <li>Evaluate whether the accounting treatment is in accordance with Ind AS 103 and Ind AS 32;</li> <li>Involved internal valuation specialist to assess the appropriateness of the methodology applied by the management to determine the fair valuation of assets and</li> </ul>
To determine fair value of individual assets acquired, including Customer relationships, trainer database and brand involves complex valuation models and assumptions used. This measurement was dependent on estimates of future cash flow as well as cost of capital applied which involves significant judgement. Further as per share purchase agreement, the Group will be acquiring the remaining stake over the period which	liabilities acquired. Key assumptions and methodologies used by the management specialist were evaluated like discount rates, growth rates including terminal growth, projected cash flows in line with past trends and useful lives assigned for identified assets with reference to our own independent expectations, which were based on our industry knowledge and experience and have tested the valuation for mathematical accuracy;
involves uncertainty in the valuation of future liability. In this context and due to the underlying complexity of the valuation models, there is a risk that the fair values have not been determined appropriately.	• In addition, we assessed whether the disclosures in the notes to the consolidated financial statements are in line with the requirement of Ind AS 103 and Ind AS 32.

#### Other Information

The Holding Company's Board of Directors is responsible for the other information. The other information comprises the information included in the Annual report, but does not include the consolidated financial statements and our auditor's report thereon.

Our opinion on the consolidated financial statements does not cover the other information and we do not express any form of assurance conclusion thereon.

In connection with our audit of the consolidated financial statements, our responsibility is to read the other information identified above when it becomes available and, in doing so, consider whether such other information is materially inconsistent with the consolidated financial statements or our knowledge obtained in the audit or otherwise appears to be materially misstated.

#### Responsibilities of Management for the Consolidated Financial Statements

The Holding Company's Board of Directors is responsible for the preparation and presentation of these consolidated financial statements in terms of the requirements of the Act that give a true and fair view of the consolidated financial position, consolidated financial performance including other comprehensive income, consolidated cash flows and consolidated statement of changes in equity of the Group in accordance with the accounting principles generally accepted in India, including the Indian Accounting Standards (Ind AS) specified under section 133 of the Act read with the Companies (Indian Accounting Standards) Rules, 2015, as amended. The respective Board of Directors of the companies included in the Group are responsible for maintenance of adequate accounting records in accordance with the provisions of the Act for safeguarding of the assets of the Group and for preventing and detecting frauds and other irregularities; selection and application of appropriate accounting policies; making judgements and estimates that are reasonable and prudent; and the design, implementation and maintenance of adequate internal financial controls, that were operating effectively for ensuring the accuracy and completeness of the accounting records, relevant to the preparation and presentation of the consolidated financial statements that give a true and fair view and are free from material misstatement, whether due to fraud or error, which have been used for the purpose of preparation of the consolidated financial statements by the Directors of the Holding Company, as aforesaid.

In preparing the consolidated financial statements, the respective Board of Directors of the companies included in the Group are responsible for assessing the ability of the Group to continue as a going concern, disclosing, as applicable, matters



Contd..

related to going concern and using the going concern basis of accounting unless management either intends to liquidate the Group or to cease operations, or has no realistic alternative but to do so.

Those respective Board of Directors of the companies included in the Group are also responsible for overseeing the financial reporting process of the Group.

#### Auditor's Responsibilities for the Audit of the Consolidated Financial Statements

Our objectives are to obtain reasonable assurance about whether the consolidated financial statements as a whole are free from material misstatement, whether due to fraud or error, and to issue an auditor's report that includes our opinion. Reasonable assurance is a high level of assurance, but is not a guarantee that an audit conducted in accordance with SAs will always detect a material misstatement when it exists. Misstatements can arise from fraud or error and are considered material if, individually or in the aggregate, they could reasonably be expected to influence the economic decisions of users taken on the basis of these consolidated financial statements.

As part of an audit in accordance with SAs, we exercise professional judgement and maintain professional skepticism throughout the audit. We also:

- Identify and assess the risks of material misstatement of the consolidated financial statements, whether due to fraud or
  error, design and perform audit procedures responsive to those risks, and obtain audit evidence that is sufficient and
  appropriate to provide a basis for our opinion. The risk of not detecting a material misstatement resulting from fraud is
  higher than for one resulting from error, as fraud may involve collusion, forgery, intentional omissions, misrepresentations,
  or the override of internal control.
- Obtain an understanding of internal control relevant to the audit in order to design audit procedures that are appropriate in the circumstances. Under section 143(3)(i) of the Act, we are also responsible for expressing our opinion on whether the Holding Company has adequate internal financial controls with reference to financial statements in place and the operating effectiveness of such controls.
- Evaluate the appropriateness of accounting policies used and the reasonableness of accounting estimates and related disclosures made by management.
- Conclude on the appropriateness of management's use of the going concern basis of accounting and, based on the
  audit evidence obtained, whether a material uncertainty exists related to events or conditions that may cast significant
  doubt on the ability of the Group to continue as a going concern. If we conclude that a material uncertainty exists, we
  are required to draw attention in our auditor's report to the related disclosures in the consolidated financial statements
  or, if such disclosures are inadequate, to modify our opinion. Our conclusions are based on the audit evidence obtained
  up to the date of our auditor's report. However, future events or conditions may cause the Group to cease to continue
  as a going concern.
- Evaluate the overall presentation, structure and content of the consolidated financial statements, including the disclosures, and whether the consolidated financial statements represent the underlying transactions and events in a manner that achieves fair presentation.
- Obtain sufficient appropriate audit evidence regarding the financial information of the entities or business activities
  within the Group of which we are the independent auditors and whose financial information we have audited, to express
  an opinion on the consolidated financial statements. We are responsible for the direction, supervision and performance
  of the audit of the financial statements of such entities included in the consolidated financial statements of which we
  are the independent auditors. For the other entities included in the consolidated financial statements, which have been
  audited by other auditors, such other auditors remain responsible for the direction, supervision and performance of the
  audits carried out by them. We remain solely responsible for our audit opinion.

We communicate with those charged with governance of the Holding Company and such other entities included in the consolidated financial statements of which we are the independent auditors regarding, among other matters, the planned scope and timing of the audit and significant audit findings, including any significant deficiencies in internal control that we identify during our audit.

We also provide those charged with governance with a statement that we have complied with relevant ethical requirements regarding independence, and to communicate with them all relationships and other matters that may reasonably be thought to bear on our independence, and where applicable, related safeguards.

From the matters communicated with those charged with governance, we determine those matters that were of most significance in the audit of the consolidated financial statements for the financial year ended March 31, 2022 and are therefore the key audit matters. We describe these matters in our auditor's report unless law or regulation precludes public disclosure about the matter or when, in extremely rare circumstances, we determine that a matter should not be communicated in our report because the adverse consequences of doing so would reasonably be expected to outweigh the public interest benefits of such communication.



#### Other Matter

- (a) We did not audit the financial statements and other financial information, in respect of 17 subsidiaries, whose financial statements include total assets of Rs 3,968.76 Million as at March 31, 2022, total revenues of Rs 3,930.16 Million and net cash inflows of Rs 739.58 Million for the year ended on that date. These financial statements and other financial information have been audited by other auditors, which financial statements, other financial information and auditor's reports have been furnished to us by the management. Our opinion on the consolidated financial statements, in so far as it relates to the amounts and disclosures included in respect of these subsidiaries, and our report in terms of subsections (3) of Section 143 of the Act, in so far as it relates to the aforesaid subsidiaries is based solely on the reports of such other auditors.
- (b) The accompanying consolidated financial statements include unaudited financial statements and other unaudited financial information in respect of 2 subsidiaries, whose financial statements and other financial information reflect total assets of Rs 4.65 Million as at March 31, 2022, and total revenues of Rs Nil Million and net cash outflows of Rs 0.40 Million for the year ended on that date. These unaudited financial statements and other unaudited financial information have been furnished to us by the management. Our opinion, in so far as it relates amounts and disclosures included in respect of these subsidiaries, and our report in terms of sub-sections (3) of Section 143 of the Act in so far as it relates to the aforesaid subsidiaries, is based solely on such unaudited financial statements and other unaudited financial information. In our opinion and according to the information and explanations are given to us by the Management, these financial statements and other financial information and explanations are given to us by the Management, these financial statements and other financial information are not material to the Group.

Our opinion above on the consolidated financial statements, and our report on Other Legal and Regulatory Requirements below, is not modified in respect of the above matters with respect to our reliance on the work done and the reports of the other auditors and the financial statements and other financial information certified by the Management.

#### Report on Other Legal and Regulatory Requirements

- 1. As required by the Companies (Auditor's Report) Order, 2020 ("the Order"), issued by the Central Government of India in terms of sub-section (11) of section 143 of the Act, based on our audit and on the consideration of report of the other auditors on separate financial statements and the other financial information of the subsidiary companies incorporated in India, as noted in the 'Other Matter' paragraph we give in the "Annexure 1" a statement on the matters specified in paragraph 3 (xxi) of the Order.
- As required by Section 143(3) of the Act, based on our audit and on the consideration of report of the other auditors on separate financial statements and the other financial information of subsidiaries, as noted in the 'other matter' paragraph we report, to the extent applicable, that:
  - (a) We/the other auditors whose report we have relied upon have sought and obtained all the information and explanations which to the best of our knowledge and belief were necessary for the purposes of our audit of the aforesaid consolidated financial statements;
  - (b) In our opinion, proper books of account as required by law relating to the preparation of the aforesaid consolidation of the financial statements have been kept so far as it appears from our examination of those books and reports of the other auditors;
  - (c) The Consolidated Balance Sheet, the Consolidated Statement of Profit and Loss including the Statement of Other Comprehensive Income, the Consolidated Cash Flow Statement and Consolidated Statement of Changes in Equity dealt with by this Report are in agreement with the books of account maintained for the purpose of preparation of the consolidated financial statements;
  - (d) In our opinion, the aforesaid consolidated financial statements comply with the Accounting Standards specified under Section 133 of the Act, read with Companies (Indian Accounting Standards) Rules, 2015, as amended;
  - (e) On the basis of the written representations received from the directors of the Holding Company as on March 31, 2022 taken on record by the Board of Directors of the Holding Company and the reports of the statutory auditors who are appointed under Section 139 of the Act, of its subsidiary companies, none of the directors of the Group's companies, incorporated in India, is disqualified as on March 31, 2022 from being appointed as a director in terms of Section 164 (2) of the Act;
  - (f) With respect to the adequacy of the internal financial controls with reference to consolidated financial statements of the Holding Company and its subsidiary companies, incorporated in India, and the operating effectiveness of such controls, refer to our separate Report in "Annexure 2" to this report;
  - (g) In our opinion and based on the consideration of reports of other statutory auditors of the subsidiaries, the managerial remuneration for the year ended March 31, 2022, has been paid/provided by the Holding Company,



its subsidiaries incorporated in India to their directors in accordance with the provisions of section 197 read with Schedule V to the Act;

- (h) With respect to the other matters to be included in the Auditor's Report in accordance with Rule 11 of the Companies (Audit and Auditors) Rules, 2014, as amended, in our opinion and to the best of our information and according to the explanations given to us and based on the consideration of the report of the other auditors on separate financial statements as also the other financial information of the subsidiaries, as noted in the 'Other matter' paragraph:
  - The consolidated financial statements disclose the impact of pending litigations on its consolidated financial position of the Group in its consolidated financial statements – Refer Note 29 to the consolidated financial statements;
  - ii. The Group did not have any material foreseeable losses in long-term contracts including derivative contracts during the year ended March 31, 2022;
  - There has been no delay in transferring amounts, required to be transferred, to the Investor Education and Protection Fund by the Holding Company, its subsidiaries, incorporated in India during the year ended March 31, 2022.
  - iv. a) The respective managements of the Holding Company and its subsidiaries which are companies incorporated in India whose financial statements have been audited under the Act have represented to us and the other auditors of such subsidiaries respectively that, to the best of its knowledge and belief, other than as disclosed in the note 41 (ix) to the consolidated financial statements, no funds have been advanced or loaned or invested (either from borrowed funds or share premium or any other sources or kind of funds) by the Holding Company or any of such subsidiaries to or in any other persons or entities, including foreign entities ("Intermediaries"), with the understanding, whether recorded in writing or otherwise, that the Intermediary shall, whether, directly or indirectly lend or invest in other persons or entities identified in any manner whatsoever by or on behalf of the respective Holding Company or any of such subsidiaries ("Ultimate Beneficiaries") or provide any guarantee, security or the like on behalf of the Ultimate Beneficiaries;
    - b) The respective managements of the Holding Company and its subsidiaries which are companies incorporated in India whose financial statements have been audited under the Act have represented to us and the other auditors of such subsidiaries respectively that, to the best of its knowledge and belief, other than as disclosed in the note 41 (x) to the consolidated financial statements, no funds (which are material either individually or in the aggregate) have been received by the respective Holding Company or any of such subsidiaries from any persons or entities, including foreign entities ("Funding Parties"), with the understanding, whether recorded in writing or otherwise, that the Holding Company or any of such subsidiaries shall, whether, directly or indirectly, lend or invest in other persons or entities identified in any manner whatsoever by or on behalf of the Funding Party ("Ultimate Beneficiaries") or provide any guarantee, security or the like on behalf of the Ultimate Beneficiaries; and
    - c) Based on the audit procedures that have been considered reasonable and appropriate in the circumstances performed by us and those performed by the auditors of the subsidiaries which are companies incorporated in India whose financial statements have been audited under the Act, nothing has come to our or other auditor's notice that has caused us or the other auditors to believe that the representations under sub-clause (a) and (b) contain any material misstatement.
  - v. The dividend declared or paid during the year by the Holding Company and subsidiary companies incorporated in India, is in compliance with section 123 of the Act.

#### For S.R. Batliboi & Associates LLP

Chartered Accountants ICAI Firm Registration Number: 101049W/E300004

per Sanjay Bachchani Partner Membership Number: 400419 UDIN: 22400419AJMVIC9334

Place of Signature: Gurugram Date: May 24, 2022



# ANNEXURE 1 REFERRED TO IN PARAGRAPH 1 OF THE REPORT ON OTHER LEGAL AND REGULATORY REQUIREMENTS

#### Re: NIIT Limited ('the Group')

(xxi) Qualifications or adverse remarks by the respective auditors in the Companies (Auditors Report) Order (CARO) reports of the companies included in the consolidated financial statements are:

Sr. No	Name	CIN	Holding company/ subsidiary	Clause number of the CARO report which is qualified or is adverse
1	RPS Consulting Private Limited	U72200KA2006PTC041205	Subsidiary Company	Clause vii(a)

#### For S.R. Batliboi & Associates LLP

Chartered Accountants ICAI Firm Registration Number: 101049W/E300004

#### per Sanjay Bachchani

Partner Membership Number: 400419 UDIN: 22400419AJMVIC9334

Place of Signature: Gurugram Date: May 24, 2022



ANNEXURE -2 TO THE INDEPENDENT AUDITOR'S REPORT OF EVEN DATE ON THE CONSOLIDATED FINANCIAL STATEMENTS OF NIIT LIMTED

# Report on the Internal Financial Controls under Clause (i) of Sub-section 3 of Section 143 of the Companies Act, 2013 ("the Act")

In conjunction with our audit of the consolidated financial statements of NIIT Limited (hereinafter referred to as the "Holding Company") as of and for the year ended March 31, 2022, we have audited the internal financial controls with reference to consolidated financial statements of the Holding Company and its subsidiaries (the Holding Company and its subsidiaries together referred to as "the Group"), which are companies incorporated in India, as of that date.

#### Management's Responsibility for Internal Financial Controls

The respective Board of Directors of the companies included in the Group, which are companies incorporated in India, are responsible for establishing and maintaining internal financial controls based on the internal control over financial reporting criteria established by the Holding Company considering the essential components of internal control stated in the Guidance Note on Audit of Internal Financial Controls over Financial Reporting issued by the Institute of Chartered Accountants of India (ICAI). These responsibilities include the design, implementation and maintenance of adequate internal financial controls that were operating effectively for ensuring the orderly and efficient conduct of its business, including adherence to the respective company's policies, the safeguarding of its assets, the prevention and detection of frauds and errors, the accuracy and completeness of the accounting records, and the timely preparation of reliable financial information, as required under the Companies Act, 2013.

#### Auditor's Responsibility

Our responsibility is to express an opinion on the Holding Company's internal financial controls with reference to consolidated financial statements based on our audit. We conducted our audit in accordance with the Guidance Note on Audit of Internal Financial Controls over Financial Reporting (the "Guidance Note") and the Standards on Auditing, specified under section 143(10) of the Act, to the extent applicable to an audit of internal financial controls, both, issued by ICAI. Those Standards and the Guidance Note require that we comply with ethical requirements and plan and perform the audit to obtain reasonable assurance about whether adequate internal financial controls with reference to consolidated financial statements were established and maintained and if such controls operated effectively in all material respects.

Our audit involves performing procedures to obtain audit evidence about the adequacy of the internal financial controls with reference to consolidated financial statements and their operating effectiveness. Our audit of internal financial controls with reference to consolidated financial statements included obtaining an understanding of internal financial controls with reference to consolidated financial statements, assessing the risk that a material weakness exists, and testing and evaluating the design and operating effectiveness of internal control based on the assessed risk. The procedures selected depend on the auditor's judgement, including the assessment of the risks of material misstatement of the financial statements, whether due to fraud or error.

We believe that the audit evidence we have obtained and the audit evidence obtained by the other auditors in terms of their reports referred to in the Other Matters paragraph below, is sufficient and appropriate to provide a basis for our audit opinion on the internal financial controls with reference to consolidated financial statements.

#### Meaning of Internal Financial Controls With Reference to Consolidated Financial Statements

A company's internal financial control with reference to consolidated financial statements is a process designed to provide reasonable assurance regarding the reliability of financial reporting and the preparation of financial statements for external purposes in accordance with generally accepted accounting principles. A company's internal financial control with reference to consolidated financial statements includes those policies and procedures that (1) pertain to the maintenance of records that, in reasonable detail, accurately and fairly reflect the transactions and dispositions of the assets of the company; (2) provide reasonable assurance that transactions are recorded as necessary to permit preparation of financial statements in accordance with generally accepted accounting principles, and that receipts and expenditures of the company are being made only in accordance with authorisations of management and directors of the company; and (3) provide reasonable assurance regarding prevention or timely detection of unauthorised acquisition, use, or disposition of the company's assets that could have a material effect on the financial statements.

## Inherent Limitations of Internal Financial Controls With Reference to Consolidated Financial Statements

Because of the inherent limitations of internal financial controls with reference to consolidated financial statements, including the possibility of collusion or improper management override of controls, material misstatements due to error or fraud may occur and not be detected. Also, projections of any evaluation of the internal financial controls with reference to consolidated financial statements to future periods are subject to the risk that the internal financial controls with reference to consolidated



# ANNEXURE -2 TO THE INDEPENDENT AUDITOR'S REPORT OF EVEN DATE ON THE IND AS CONSOLIDATED FINANCIAL STATEMENTS OF NIIT LIMTED (Contd...)

financial statements may become inadequate because of changes in conditions, or that the degree of compliance with the policies or procedures may deteriorate.

#### Opinion

In our opinion, the Group, which are companies incorporated in India, have maintained in all material respects, adequate internal financial controls with reference to consolidated financial statements and such internal financial controls with reference to consolidated financial statements were operating effectively as at March 31, 2022, based on the internal control over financial reporting criteria established by the Holding Company considering the essential components of internal control stated in the Guidance Note issued by the ICAI.

#### Other Matters

Our report under Section 143(3)(i) of the Act on the adequacy and operating effectiveness of the internal financial controls with reference to consolidated financial statements of the Holding Company, in so far as it relates to one subsidiary, which is a company incorporated in India, is based on the corresponding report of the auditor of such subsidiary, incorporated in India.

# For S.R. Batliboi & Associates LLP

Chartered Accountants ICAI Firm Registration Number: 101049W/E300004

#### per Sanjay Bachchani

Partner Membership Number: 400419 UDIN: 22400419AJMVIC9334

Place of Signature: Gurugram Date: May 24, 2022

# CONSOLIDATED BALANCE SHEET



(Amount in Rs. Millions, unless otherwise stated)

ASSETS	rch 31, 2022	March 31, 2021 Restated refer note 38
		Residied refer hole 38
Non-current assets		
Property, plant and equipment 3	1,471.21	1,448.12
Investment property 4	0.56	0.56
Goodwill 5	1,179.41	354.50
Other intangible assets 5	902.41	1,010.40
Right-of-use assets 6(ii)	151.87	282.86
Intangible assets under development 5	61.11	50.11
Financial assets		
Other financial assets 7(iii)	90.89	19.01
Deferred tax assets (net) 8(i)	308.18	165.21
Income tax assets (net) 8(ii)	453.75	486.62
Other non-current assets 9	61.58	0.25
Total non-current assets	4,680.97	3,817.64
Current assets	,	
Inventories 10	20.60	17.80
Financial assets		
Investments 7(i)	7,223,78	8,585.49
Trade receivables 7(i)	1,886.18	1,456.15
Cash and cash equivalents 7(iv)	3,066.74	1,757.74
Bank balances other than above 7(v)	1,281.08	3,232.99
Other financial assets 7(iii)	2,643.27	2,500.53
Other numbered dissers 7 (m) Other current assets 9	280.91	153.16
Total current assets	16,402.56	17,703.86
TOTAL ASSETS	21,083.53	21,521.50
EQUITY AND LIABILITIES	21,083.53	21,521.50
EQUITY		
	0/774	001.70
Equity share capital 11	267.74	284.70
Other equity 12		15 7 (0 70
Reserves and Surplus 12(i)	14,460.04	15,760.73
Other Reserves 12(ii)	424.96	358.80
Equity attributable to owners of NIIT Limited	15,152.74	16,404.23
Non controlling interests 35(b)	39.76	33.52
TOTAL EQUITY	15,192.50	16,437.75
LIABILITIES		
Non-current liabilities		
Financial liabilities	5.01	77.15
Borrowings 13(i) Lease liabilities 6(ii)	5.31 107.06	77.15 202.58
Other financial liabilities 13(iii)	182.98	202.38
Deferred tax liabilities (net)	15.38	12.92
Other non-current liabilities 15	0.79	1.17
Total non-current liabilities	311.52	294.34
Current liabilities		
Financial liabilities		
Borrowings 13(i)	85.23	202.50
Lease liabilities 6(ii)	54.66	97.61
Trade payables 13(ii)	1,251.37	911.22
Other financial liabilities 13(iii)	2,069.67	1,753.55
Provisions 14	418.14	412.79
Income tax liabilities (net) 8(ii)	209.75	154.03
Other current liabilities 15	1,490.69	1,257.71
Total current liabilities	5,579.51	4,789.41
TOTAL LIABILITIES	5,891.03	5,083.75
TOTAL EQUITY AND LIABILITIES	21,083.53	21,521.50
The accompanying notes form an integral part of these consolidated financial statements.	· · · · · · · · · · · · · · · · · · ·	

The accompanying notes form an integral part of these consolidated financial statements.

#### As per our report of even date For S.R.Batliboi & Associates LLP

Chartered Accountants

Firm Registration No.: 101049W/E300004 Sanjay Bachchani Partner Membership No. 400419

Place: Gurugram Date : May 24, 2022 For and on behalf of the Board of Directors of NIIT Limited

**Rajendra S Pawar** Chairman DIN - 00042516

#### Sapnesh Kumar Lalla

Executive Director & Chief Executive Officer DIN - 06808242 Vijay K Thadani Vice-Chairman & Managing Director DIN - 00042527

Sanjay Mal Chief Financial Officer Deepak Bansal

Company Secretary





(Amount in Rs. Millions, unless otherwise stated)

			r ended
	Notes	March 31, 2022	March 31, 2021 Restated refer note 38
Continuing and Discontinued Operations	-		
NCOME			
Revenue from operations	16	13,774.81	9,596.78
Other Income	17	517.11	902.25
īotal Income	-	14,291.92	10,499.03
XPENSES			
Purchase of stock-in-trade		134.22	80.62
Change in inventories of stock-in-trade	10	(2.80)	28.58
mployee benefit expenses	18	6,908.12	5,420.93
Professional & technical outsourcing expenses	19	2,319.46	1,502.21
inance costs		20.70	59.79
Depreciation and amortisation expenses	3,5 & 6(ii)	576.61	594.81
Other expenses	20 _	1,451.00 11,407.31	953.17
Total Expenses Profit before exceptional items	-		8,640.11
xceptional items	22 -	2,884.61 (29.30)	1,858.92
Profit before tax	- 22		(54.31)
ronn before fax	23 -	2,855.31	1,804.61
Current tax	25	621.35	214.96
Deferred tax charge/ (credit)		(103.76)	121.76
Total tax expense	-	517.59	336.72
Profit for the year from continuing operations	-	2,337.72	1,467.89
Loss after tax for the year from discontinued operations	37 -	(39.11)	(31.23)
Profit for the year		2,298.61	1,436.66
Other comprehensive income	-	2,270.01	1,400.00
tems that will not be reclassified to profit or loss			
a) Remeasurement of the defined benefit obligation	24	(66.92)	(46.85)
b) Exchange differences on translation of foreign operations	12(ii)	67.48	(26.74)
c) Income tax effect	( )	16.95	13.24
d) Fair value changes on cash flow hedges, net	12(ii)	0.14	3.87
	( / _	17.65	(56.48)
tems that will be reclassified to profit or loss	-		· · · · ·
a) Fair value changes on cash flow hedges, net	12(ii)	(1.46)	31.70
b) Income tax effect	.,	-	-
	-	(1.46)	31.70
Other comprehensive income for the year, net of tax		16.19	(24.78)
Total comprehensive income for the year		2,314.80	1,411.88
Profit attributable to			
Owners of NIIT Limited		2,261.96	1,430.24
Von-controlling interests	35(b) _	36.65	6.42
	-	2,298.61	1,436.66
Other comprehensive income attributable to:			
Owners of NIIT Limited	-	16.19	(24.78)
	-	16.19	(24.78)
fotal comprehensive income attributable to			
Owners of NIIT Limited		2,278.15	1,405.46
Von-controlling interests	-	36.65	6.42
		2,314.80	1,411.88
Earnings per equity share (Face Value Rs. 2 each) for Continuing Operations:	32		
Basic		17.12	10.31
Diluted		16.72	10.18
oss per equity share (Face Value Rs. 2 each) for Discontinued Operations:		(0.00)	10.000
Basic		(0.29)	(0.22)
Diluted		(0.29)	(0.22)
carnings per equity share (Face Value Rs. 2 each) for Continuing and Discontinued			
Operations:		1/00	
		16.83	10.09
- Diluted		16.43	9.96
- Basic - Diluted The accompanying notes form an integral part of these consolidated financial statements.		16.43	9.96

For S.R.Batliboi & Associates LLP Chartered Accountants For and on behalf of the Board of Directors of NIIT Limited

Firm Registration No.: 101049W/E300004

# Sanjay Bachchani Rajendra S Pawar Partner Chairman Membership No. 400419 DIN - 00042516

Place: Gurugram Date : May 24, 2022 **1 S Pawar** n 042516

#### Sapnesh Kumar Lalla Executive Director & Chief Executive Officer DIN - 06808242

Vijay K Thadani Vice-Chairman & Managing Director DIN - 00042527

Sanjay Mal Chief Financial Officer Deepak Bansal Company Secretary (Amount in Rs. Millions, unless otherwise stated)

ita	
g	
Share	
Equity	
÷	

Particulars	Number	Amount
Equity share of Rs. 2 each issued, subscribed and fully paid		
Balance as at April 1, 2020	141,508,401	283.03
Issue of share capital [refer note 11(b)]	836,583	1.67
Balance as at April 1, 2021	142,344,984	284.70
Issue of share capital [refer note 11(b)]	1,397,263	2.79
Buyback of equity shares [refer note 11(b)]	(9,875,000)	(19.75)
Balance as at March 31, 2022	133,867,247	267.74

Particulars Predited as at April 1, 2020 Balance as at April 1, 2020 Chier completisive income (net of tax) Chier complexitye income (net of tax)						ī				
Copital Reserve 5,174.73 sive Income (net of tax)		Keserves ar	Reserves and Surplus			Crner	Keserves		Non	
sril 1, 2020 5,174.73 5,174.73 sive income (net of hax)	Securities Premium	Employees Stock Option Outstanding	General Reserve	Capital Redemption Reserve	Retained Earnings	Hedging Reserve Account	Currency Translation Reserve	Total other equity	Controlling Interests	Total
Profit for the year Other comprehensive income (net of tax)	104.41	134.60	46.34	53.60	9,060.86	(25.96)	375.93	14,924.51	27.32	14,951.83
Other comprehensive income (net of tax)	'		1		1,430.24			1,430.24	6.42	1,436.66
					(33.61)	35.57	(26.74)	(24.78)		(24.78)
Total comprehensive income for the year	1				1,396.63	35.57	(26.74)	1,405.46	6.42	1,411.88
	48.77						1	48.77		48.77
Share Based Payments (Refer note 25)	1	40.69						40.69		40.69
Transferred to Securities Premium from Employee Stock Options Outstanding	18.41	(18.41)		1						'
Dividend (Refer note 31)					(283.33)			(283.33)		(283.33)
Transferred to Capital Reserve on purchase of Non controlling interests [Refer note 35(b)]	1							'	(0.22)	(0.22)
Transferred to Retained earning from Employee Stock Options Outstanding	1	(5.98)			5.98			1		
Buyback expenses [Refer note 12(i)]					(16.57)			(16.57)		(16.57)
Balance as at March 31, 2021 5,174.73 1:	171.59	150.90	46.34	53.60	10,163.57	9.61	349.19	16,119.53	33.52	16,153.05
5,174.73	171.59	150.90	46.34	53.60	53.60 10,163.57	9.61	349.19	16,119.53	33.52	16,153.05
Profit for the year					2,261.96			2,261.96	36.65	2,298.61
Other comprehensive income (net of tax)					(49.97)	(1.32)	67.48	16.19		16.19
Total comprehensive income for the year					2,211.99	(1.32)	67.48	2,278.15	36.65	2,314.80
-	105.72			1	1			105.72	1	105.72
Share Based Payments (Refer note 25)	1	158.15						158.15		158.15
•	42.41	(42.41)			1			'		1
Dividend [Refer notes 31]	1	1	1	1	(734.39)			(734.39)	1	(734.39)
Adjustment of Non controlling interests [Refer note 35(b)]	1	1		1				1	(30.41)	(30.41)
Transferred to Retained earning from Employee Stock Options Outstanding	•	(2.36)			2.36		•	'		1
Buyback expenses (net of tax) including tax on buyback [Refer note 12(i)]	'				(564.64)			(564.64)	,	(564.64)
Creation of Capital Redemption Reserve (Refer note 12)	'			19.75	(19.75)	1		'		'
	(67.18)				(2,283.07)			(2,350.25)		(2,350.25)
Trasferred to Retained earnings [Refer note 12(i)]	1		(11.72)	1	11.72			'		I
Fair Valuation impact on future acquistion liability [Refer note 12(i)]	'			'	(127.27)			(127.27)		(127.27)
Balance as at March 31, 2022 5,174.73 2:	252.54	264.28	34.62	73.35	8,660.52	8.29	416.67	416.67 14,885.00	39.76	39.76 14,924.76

The accompanying notes form an integral part of these consolidated financial statements. As per our report of even date

For and on behalf of the Board of Directors of NIIT Limited

For S.R.Barliboi & Associates LLP Charlevad Accoundurs Firm Registration No. 1 01049/W/F300004 Barlioy Bachchani Parinar Membership No. 400419

Place: Gurugram Date : May 24, 2022

Sapnesh Kumar Lalla Executive Director & Chief Executive Officer DIN - 06808242 **Rajendra S Pawar** Chairman DIN - 00042516

Vijay K Thadani Vice-Chairman & Managing Director DIN - 00042527 Sanjay Mal Chief Financial Officer

Deepak Bansal Company Secretary



# CONSOLIDATED STATEMENT OF CASH FLOWS

(Amount in Rs. Millions, unless otherwise stated)

	March 31, 2022	ended March 31, 2021
CASH FLOW FROM OPERATING ACTIVITIES:		March 01, 2021
Profit/ (Loss) before exceptional items and tax		
From Continuing Operations	2,884.61	1,858.92
From Discontinued Operations	(50.28)	(31.23)
Adjustments to reconcile profit before tax to net cash flows	( )	( )
Depreciation and Amortisation	576.65	595.45
Finance Cost	19.11	57.35
Interest Income	(201.69)	(374.17)
Rent Concession	(1.43)	(
Gain on termination of leases	(12.00)	(4.91)
Unwinding of discount on borrowings and deferred payment liability	1.59	2.51
Profit on sale/ disposal of Property, Plant and Equipment and Intangible assets (net)	(0.73)	(11.83)
Net gain on Investment carried at fair value through profit and loss	(260.15)	(468.70)
Allowance/ Write off of Doubtful Debts (net of reversal)	(11.91)	28.04
Allowance for Doubtful Advances (net of reversal)	0.82	2.38
Allowance for Unbilled Revenue	43.28	19.87
		(27.52)
Allowance for Slow/ Non-moving Inventory/ (Written back) - (net)	(13.54)	( )
Liabilities/ Provisions no longer required written back	(2.06)	(1.11)
Unrealised Foreign Exchange Gain (net)	(6.47)	(11.55)
Share Based Payments	158.15	40.69
Operating cash flows before working capital changes	3,123.95	1,674.19
Working Capital Adjustments	1/0.00	(105 (0)
Increase/ (Decrease) in Trade Payables	162.00	(135.68)
Increase/(Decrease) in Other Non Current Financial Liabilities	21.95	(0.35)
Decrease in Other Non Current Liabilities	(0.38)	(1.64)
Increase in Other Current Liabilities	215.19	618.78
(Decrease)/ Increase in Other Current Financial Liabilities	(89.75)	462.21
(Decrease)/ Increase in Short-Term Provisions	(75.62)	46.32
Increase in Current Trade Receivables	(230.65)	(12.92)
Decrease in Non Current Trade Receivables		0.97
Decrease in Inventories	12.74	41.15
Increase in Other Non Current Assets	(2.29)	(2.49)
(Increase)/ Decrease in Other Current Assets	(98.74)	133.55
Decrease/ (Increase) in Other Current Financial Assets	315.60	(495.96)
Decrease in Other Non Current Financial Assets	4.71	42.57
Net cash flow generated from operations before tax	3,358.71	2,370.70
Direct Tax- (paid including TDS)/ refund received (net)	(480.60)	28.99
Net Cash flow generated from Operating activities before Exceptional Items	2,878.11	2,399.69
Exceptional Items (Other than those disclosed in movement in working capital)	-	(41.37)
Net Cash flow generated from operating activities (A)	2,878.11	2,358.32
CASH FLOW FROM INVESTING ACTIVITIES:		
Purchase of Property, Plant and Equipment (including Capital Work-in-progress, internally developed intangibles and Capital Advances)	(263.99)	(302.86)
Proceeds from sale of property, plant and equipment	4.88	16.21
Encashment/ Placement of Fixed Deposits from/with Banks (Net)	1,386.58	(829.93)
Encashment of Deposits from other Financial Institution (Net)	773.78	476.22
Proceeds from sale of mutual funds	5,077.47	2,264.72
Purchase of mutual funds	(4,229.39)	(2,418.48)
Payment towards acquisition of businesses	(791.52)	(38.22)
Expenses in relation to acquisition of business	(8.21)	-
Expenses in relation to scheme of arrangement	(5.33)	-
Interest received	327.77	431.69
Net Cash flows generated from / (used in) Investing activities (B)	2,272.04	(400.65)



# CONSOLIDATED STATEMENT OF CASH FLOWS

Contd...

(Amount in Rs.	Millions,	unless	otherwise	stated)	1
----------------	-----------	--------	-----------	---------	---

	Year	ended
	March 31, 2022	March 31, 202
CASH FLOW FROM FINANCING ACTIVITIES:		
Issue of shares under Employee stock option scheme	108.51	50.4
Purchase of shares under buyback scheme	(2,370.00)	
Tax on buyback	(552.12)	
Expenses in relation to buyback	(15.12)	(16.57
Payment of lease liabilities	(106.50)	(153.82
Repayment of long term borrowings	(185.75)	(278.97
Proceeds from long term borrowings	-	53.39
Repayment of short term borrowings (net)	-	(301.47
Repayment of Notes Payable	-	(20.34
Interest paid	(5.57)	(31.97
Purchase/ Settlement of shares from non controlling interests	-	(0.22
Dividend paid to equity share holders of the Holding Company	(734.82)	(279.47
Net Cash flow used in Financing activities (C)	(3,861.37)	(979.00
Net Increase in cash & cash equivalents (A) + (B) + (C)	1,288.78	978.6
Adjustment on account of Foreign Exchange Fluctuations	19.79	(97.78
Cash and Cash equivalents as at the beginning of the year (Note 1)	1,768.60	887.7
Cash and cash equivalents as at the end of the year	3,077.17	1,768.6

# Notes: Reconciliation of cash and cash equivalents as per the cash flow statement

<ol> <li>Composition of Cash and cash equivalents included in the statement of cash f</li> </ol>	flows	
comprise of the following balance sheet amounts:		
Cash and cash equivalents as per the balance sheet [Refer note 7(iv)]	3,066.74	1757.74
Add: Dividend accounts [Refer note 7(v)]	10.43	10.86
Cash and cash equivalents as at the end of the year	3077.17	1768.60
<ol><li>Figures in parenthesis indicate cash outflow.</li></ol>		

3) The Consolidated Statement of Cash Flows has been prepared using the indirect method as set out in Ind-AS 7.

The accompanying notes form an integral part of these consolidated financial statements.

As per our report of even date

For S.R.Batliboi & Associates LLP Chartered Accountants Firm Registration No.: 101049W/E300004	For and on behalf of the Boa	rd of Directors of NIIT Limited	
Sanjay Bachchani Partner Membership No. 400419	<b>Rajendra S Pawar</b> Chairman DIN - 00042516	<b>Vijay K Thadani</b> Vice-Chairman & Managing Director DIN - 00042527	
Place: Gurugram Date : May 24, 2022	Sapnesh Kumar Lalla Executive Director & Chief Executive Officer DIN - 06808242	<b>Sanjay Mal</b> Chief Financial Officer	Deepak Bansal Company Secretary

157



#### 1 Corporate Information

NIIT Limited ('the Company') is a talent development Company which was set up in 1981. NIIT ('the Company') currently offers learning and knowledge solutions across the globe to individuals, enterprises and various institutions. The Company is a public listed Company and is listed on Bombay Stock Exchange (BSE) and the National Stock Exchange (NSE). The current registered place of business of the Company is : Plot No. 85, Sector - 32, Institutional Area, Gurugram - 122001 (Haryana) India.

During the year, the Holding Company's registered office has been shifted to Plot No. 85, Sector - 32, Institutional Area, Gurugram - 122001 (Haryana) India, w.e.f. November 5, 2021, pursuant to the approval of Regional Director, Northern Region, Ministry of Corporate Affairs, New Delhi.

#### 2 Significant Accounting Policies

This note provides a list of the significant accounting policies adopted in the preparation of these consolidated financial statements. These policies have been consistently applied to all the period presented, unless otherwise stated.

#### a) Basis of preparation

#### (i) Compliance with Ind AS

These consolidated financial statements ('financial statements') have been prepared in accordance with the Indian Accounting Standard ('Ind AS') notified under section 133 of the Companies Act, 2013, read with the Companies (Indian Accounting Standards) Rules as amended from time to time by the Ministry of Corporate Affairs ('MCA').

The financial statements are based on the classification provisions contained in Ind AS 1, 'Presentation of Financial Statements' and division II of schedule III of the Companies Act 2013. Further, for the purpose of clarity, various items are aggregated in the statement of profit and loss and balance sheet. Nonetheless, these items are dis-aggregated separately in the notes to the consolidated financial statements, where applicable or required. All the amounts included in the financial statements are reported in Millions of Indian Rupees ('Rupees' or 'Rs.') and are rounded to the nearest Million, within two decimals, except per share data and unless stated otherwise.

Reference in these consolidated financial statements to "the Group" shall mean to include NIIT Limited, its subsidiaries and associate, consolidated in these financial statements, unless otherwise stated.

#### (ii) Basis of measurement

The financial statements have been prepared on a historical cost basis, except for the following:

a) financial assets and liabilities (including derivative instruments) are measured at fair value or amortised cost.

b) defined benefit plans – plan assets measured at fair value.

c) share-based payments (ESOP's) are measured at fair value.

#### b) Basis of consolidation

- (i) The consolidated financial statements incorporate the financial statements of the Company and entities controlled by the Company (its subsidiaries) made up to 31 March each year. Control is achieved when the Company:
  - has the power over the investee;
  - is exposed, or has rights, to variable returns from its involvement with the investee; and
  - has the ability to use its power to affects its returns.

The Company reassesses whether or not it controls an investee if facts and circumstances indicate that there are changes to one or more of the three elements of control listed above.

When the Company has less than a majority of the voting rights of an investee, it considers that it has power over the investee when the voting rights are sufficient to give it the practical ability to direct the relevant activities of the investee unilaterally. The Company considers all relevant facts and circumstances in assessing whether or not the Company's voting rights in an investee are sufficient to give it power, including:

- the size of the Company's holding of voting rights relative to the size and dispersion of holdings of the other vote holders;
- potential voting rights held by the Company, other vote holders or other parties;
- rights arising from other contractual arrangements; and
- any additional facts and circumstances that indicate that the Company has, or does not have, the current ability to direct the relevant activities at the time that decisions need to be made, including voting patterns at previous shareholders' meetings.



Contd..

Consolidation of a subsidiary begins when the Company obtains control over the subsidiary and ceases when the Company loses control of the subsidiary. Specifically, the results of subsidiaries acquired or disposed of during the year are included in profit or loss from the date the Company gains control until the date when the Company ceases to control the subsidiary.

Where necessary, adjustments are made to the financial statements of subsidiaries to bring the accounting policies used into line with the Group's accounting policies.

All intragroup assets and liabilities, equity, income, expenses and cash flows relating to transactions between the members of the Group are eliminated on consolidation.

Non-controlling interests in subsidiaries are identified separately from the Group's equity therein. Those interests of noncontrolling shareholders that are present ownership interests entitling their holders to a proportionate share of net assets upon liquidation may initially be measured at fair value or at the non-controlling interests' proportionate share of the fair value of the acquiree's identifiable net assets. The choice of measurement is made on an acquisition-by-acquisition basis. Other non-controlling interests are initially measured at fair value. Subsequent to acquisition, the carrying amount of non-controlling interests is the amount of those interests at initial recognition plus the non-controlling interests' share of subsequent changes in equity.

Profit or loss and each component of other comprehensive income are attributed to the owners of the Company and to the non-controlling interests. Total comprehensive income of the subsidiaries is attributed to the owners of the Company and to the non-controlling interests even if this results in the non-controlling interests having a deficit balance.

Changes in the Group's interests in subsidiaries that do not result in a loss of control are accounted for as equity transactions. The carrying amount of the Group's interests and the non-controlling interests are adjusted to reflect the changes in their relative interests in the subsidiaries. Any difference between the amount by which the non- controlling interests are adjusted and the fair value of the consideration paid or received is recognised directly in equity and attributed to the owners of the Company.

When the Group loses control of a subsidiary, the gain or loss on disposal recognised in profit or loss is calculated as the difference between (i) the aggregate of the fair value of the consideration received and the fair value of any retained interest and (ii) the previous carrying amount of the assets (including goodwill), less liabilities of the subsidiary and any non-controlling interests. All amounts previously recognised in other comprehensive income in relation to that subsidiary are accounted for as if the Group had directly disposed of the related assets or liabilities of the subsidiary (i.e. reclassified to profit or loss or transferred to another category of equity as required/permitted by applicable Ind ASs). The fair value of any investment retained in the former subsidiary at the date when control is lost is regarded as the fair value on initial recognition for subsequent accounting under Ind AS 109 when applicable, or the cost of initial recognition of an investment in an associate or a joint venture.

- (ii) Associate: Associate is the entity over which the group has significant influence but not control or joint control. This is generally the case where the group holds between 20% and 50% of the voting rights. Investments in associate is accounted for using the equity method of accounting (see (iii) below), after initially being recognised at cost.
- (iii) Equity method : Under the equity method of accounting, the investments are initially recognised at cost and adjusted thereafter to recognise the group's share of the post-acquisition profits or losses of the investee in profit and loss, and the group's share of other comprehensive income of the investee in other comprehensive income. Dividends received or receivable from associates and joint ventures are recognised as a reduction in the carrying amount of the investment.

When the group's share of losses in an equity-accounted investment equals or exceeds its interest in the entity, including any other unsecured long-term receivables, the group does not recognise further losses, unless it has incurred obligations or made payments on behalf of the other entity.

Unrealised gains on transactions between the group and its associates are eliminated to the extent of the group's interest in these entities. Unrealised losses are also eliminated unless the transaction provides evidence of an impairment of the asset transferred. Accounting policies of equity accounted investees have been changed where necessary to ensure consistency with the policies adopted by the group.

The carrying amount of equity accounted investments are tested for impairment.

(iv) Changes in ownership interests : The group treats transactions with non-controlling interests that do not result in a loss of control as transactions with equity owners of the group. A change in ownership interest results in an adjustment between the carrying amounts of the controlling and non-controlling interests to reflect their relative interests in the subsidiary. Any difference between the amount of the adjustment to non-controlling interests and any consideration paid or received is recognised within equity.



Contd..

When the group ceases to consolidate or equity account for an investment because of a loss of control, joint control or significant influence, any retained interest in the entity is remeasured to its fair value with the change in carrying amount recognised in profit or loss. This fair value becomes the initial carrying amount for the purposes of subsequently accounting for the retained interest as an associate, joint venture or financial asset. In addition, any amounts previously recognised in other comprehensive income in respect of that entity are accounted for as if the group had directly disposed of the related assets or liabilities. This may mean that amounts previously recognised in other comprehensive income are reclassified to profit or loss.

If the ownership interest in a joint venture or an associate is reduced but joint control or significant influence is retained, only a proportionate share of the amounts previously recognised in other comprehensive income are reclassified to profit or loss where appropriate.

#### c) Foreign currency translation

#### (i) Functional and presentation currency

Items included in the financial statements of each of the Company's entities are measured using the currency of the primary economic environment in which the entity operates ('the functional currency'). The financial statements are presented in Indian Rupee (Rs.), which is the Group's presentation currency.

#### (ii) Transactions and balances

Foreign currency transactions are translated into the functional currency using the exchange rates at the dates of the transactions. Foreign exchange gains and losses resulting from the settlement of such transactions and from the translation of monetary assets and liabilities denominated in foreign currencies at year end exchange rates are generally recognised in profit or loss. They are deferred in equity if they relate to qualifying cash flow hedges.

Foreign exchange differences regarded as an adjustment to borrowing costs are presented in the consolidated statement of profit and loss, within finance costs. All other foreign exchange gains and losses are presented in the consolidated statement of profit and loss on a net basis within other gains/ (losses).

Non-monetary items that are measured at fair value in a foreign currency are translated using the exchange rates at the date when the fair value was determined.

#### (iii) Foreign operations

The results and financial position of foreign operations (none of which has the currency of a hyperinflationary economy) that have a functional currency different from the presentation currency are translated into the presentation currency as follows:

- assets and liabilities are translated at the closing rate at the date of that balance sheet.

- income and expenses are translated at average exchange rates (unless this is not a reasonable approximation of the cumulative effect of the rates prevailing on the transaction dates, in which case income and expenses are translated at the dates of the transactions), and

- All resulting exchange differences are recognised in other comprehensive income.

On consolidation, exchange differences arising from the translation of any net investment in foreign entities, and of borrowings and other financial instruments designated as hedges of such investments, are recognised in other comprehensive income. When a foreign operation is sold, the associated exchange differences are reclassified to profit or loss, as part of the gain or loss on sale.

Goodwill and fair value adjustments arising on the acquisition of a foreign operation are treated as assets and liabilities of the foreign operation and translated at the closing rate.

#### d) Current - non-current classification

Assets and liabilities are classified into current and non-current as follows:

#### Assets

An asset is classified as current when it satisfies any of the following criteria:

- it is expected to be realised in, or is intended for sale or consumption in, the Group's normal operating cycle;
- it is held primarily for the purpose of being traded;
- it is expected to be realised within 12 months after the reporting period; or

• it is cash or cash equivalent unless it is restricted from being exchanged or used to settle a liability for at least 12 months after the reporting period.

Current assets include the current portion of non-current financial assets. All other assets (including deferred tax assets) are classified as non-current.



#### Liabilities

A liability is classified as current when it satisfies any of the following criteria:

- it is expected to be settled in the Group's normal operating cycle;
- it is held primarily for the purpose of being traded;
- it is due to be settled within 12 months after the reporting period; or

• the Company does not have an unconditional right to defer settlement of the liability for at least 12 months after the reporting period. Terms of a liability that could, at the option of the counterparty, result in its settlement by the issue of equity instruments do not affect its classification.

Current liabilities include the current portion of non-current financial liabilities. All other liabilities (including deferred tax liabilities) are classified as non-current.

#### Operating cycle

The operating cycle is the time between the acquisition of assets for processing and their realisation in cash or cash equivalents. Based on the nature of operations and the time between the acquisition of assets for processing and their realisation in cash and cash equivalents, the Group has ascertained its operating cycle being a period of 12 months for the purpose of classification of assets and liabilities as current and non-current.

#### e) Revenue recognition

Revenue is measured at the fair value of the consideration received or receivable. Amounts disclosed as revenue are net of returns, trade allowances, rebates, discounts and taxes.

When two or more revenue generating activities or deliverables are provided under a single arrangement, each deliverable that is considered to be a separate deliverable is accounted separately. Where the contracts include multiple performance obligations, the transaction price is allocated to each performance obligation based on the standalone selling prices. Where the standalone selling prices are not directly observable, these are estimated based on expected cost plus margin or residual method to allocate the total transaction price. In cases of residual method, the standalone selling prices of other goods or services promised in the contract.

Services are provided under time and material contracts and fixed price contracts. Revenue from providing services is recognised over a period of time in the accounting period in which services are rendered. The revenue from time and material contracts is recognised at the amount to which the Group has right to invoice.

In respect of fixed price contracts, revenue is recognised based on the technical evaluation of utilization of services as per the proportionate completion method when no significant uncertainty exists regarding the amount of consideration that will be determined from rendering the service. The customer pays the fixed amount based on a payment schedule. If the services rendered by the Company exceed the payment, a contract asset is recognised. If the payment exceed the services rendered, a contract liability is recognised. Revenue from training is recognised over the period of delivery. The foreseeable losses on completion of contract, if any, are provided for.

Estimates of revenues, costs or extent of progress towards completion are revised if circumstances change. Any resulting increase or decrease in estimated revenues or costs are reflected in profit or loss in the period in which the circumstances that give rise to the revision become known to management.

On certain contracts, where the Company acts as agent, only commission and fees receivable for services rendered are recognised as revenue. Any third party costs incurred on behalf of the principal that are rechargeable under the contractual arrangement are not included in revenue.

Revenue in respect of sale of courseware and other physical deliverables is recognised at a point in time when these are delivered, the legal title is passed and the customer has accepted the courseware and other physical deliverables.

In other cases, where courseware is not considered a separate component under a contract, revenue from the composite course is recognised over the period of the training or the contract period, depending upon the terms and conditions.

Revenue for providing Technical Information and Reference Material (TIRM) to the business partners is recognised over the period of the contract.

#### f) Other Income

#### (i) Interest income

Interest income from debt instruments is recognised using the effective interest rate method. The effective interest rate is the rate that exactly discounts estimated future cash receipts through the expected life of the financial asset to the gross carrying amount of a financial asset. When calculating the effective interest rate, the Group estimates the expected cash flows by considering all the contractual terms of the financial instrument (for example, prepayment, extension, call and similar options) but does not consider the expected credit losses.



Contd..

# Notes to the Consolidated Financial Statements for the year ended March 31, 2022

(ii) Dividend income

It is recognised when the right to receive dividend is established.

#### g) Segment reporting

Operating segments are reported in a manner consistent with the internal reporting provided to the Chief Operating Decision Maker (CODM).

The CEO & CFO of NIIT Limited are considered as chief operating decision makers who assess the financial performance and position of the Group, and make strategic decisions.

#### h) Government grants

Grants from the government are recognised at their fair value where there is a reasonable assurance that the grant will be received and the group will comply with all attached conditions.

Government grants relating to income are deferred and recognised in the profit or loss over the period on systematic basis to cover the costs that they are intended to compensate and presented within other income.

Government grants relating to the purchase of property, plant and equipment are included in non-current liabilities as deferred income and are credited to profit or loss on a straight-line basis over the expected lives of the related assets and presented within other income.

#### i) Income taxes

Income tax expense comprises current tax expense and the net change in the deferred tax asset or liability during the year. Current and deferred taxes are recognised in statement of profit and loss, except when they relate to items that are recognised in other comprehensive income or directly in equity, in which case, the current and deferred tax are also recognised in other comprehensive income or directly in equity, respectively.

#### Current income taxes

The current income tax expense includes income taxes payable by the Company, its branches and its subsidiaries in India and overseas. The current tax payable by the Company and its subsidiaries in India is Indian income tax payable on worldwide income after taking credit for tax relief available.

The current income tax expense for overseas subsidiaries has been computed based on the tax laws applicable to each subsidiary in the respective jurisdiction in which it operates.

Advance taxes and provisions for current income taxes are presented in the balance sheet after off-setting advance tax paid and income tax provision arising in the same tax jurisdiction and where the relevant tax paying unit intends to settle the asset and liability on a net basis.

#### Deferred income taxes

Deferred income tax is provided in full, using the liability method, on temporary differences arising between the tax bases of assets and liabilities and their carrying amounts in the financial statements.

Deferred income tax is determined using tax rates (and laws) that have been enacted or substantially enacted by the end of the reporting period and are expected to apply when the related deferred income tax asset is realised or the deferred income tax liability is settled.

Deferred tax assets are recognised for all deductible temporary differences and unused tax losses only if it is probable that future taxable amounts will be available to utilise those temporary differences and losses.

Deferred tax liabilities are not recognised for temporary differences between the carrying amount and tax bases of investments in subsidiaries, branches and associates and interest in joint arrangements where the group is able to control the timing of the reversal of the temporary differences and it is probable that the differences will not reverse in the foreseeable future.

Deferred tax assets are not recognised for temporary differences between the carrying amount and tax bases of investments in subsidiaries, branches and associates and interest in joint arrangements where it is not probable that the differences will reverse in the foreseeable future and taxable profit will not be available against which the temporary difference can be utilised.

Deferred tax is recognised on any unrealised profits/losses arising from intra-group transactions.

Minimum Alternative Tax ('MAT') credit entitlement under the provisions of the Income-tax Act, 1961 is recognised as a deferred tax asset when it is probable that future economic benefit associated with it in the form of adjustment of future income tax liability, will flow to the Company and the asset can be measured reliably. MAT credit entitlement is set off to the extent allowed in the year in which the Company becomes liable to pay income taxes at the enacted tax rates. MAT credit entitlement is reviewed at each reporting date and is recognised to the extent that is probable that future taxable profits will be available against which they can be used. MAT credit entitlement has been presented as deferred tax asset in Balance Sheet. Significant management judgement is required to determine the probability of recognition of MAT credit entitlement and deferred tax.

#### j) Leases

A contract is, or contains, a lease if the contract conveys the right to control the use of an identified asset for a period of time in exchange for consideration.

Contd

#### (i) Group as a lessee

The Group accounts for each lease component within the contract as a lease separately from non-lease components of the contract and allocates the consideration in the contract to each lease component on the basis of the relative standalone price of the lease component and the aggregate standalone price of the non-lease components.

The Group recognises right-of-use asset representing its right to use the underlying asset for the lease term at the lease commencement date. The cost of the right-of-use asset measured at inception shall comprise of the amount of the initial measurement of the lease liability adjusted for any lease payments made at or before the commencement date less any lease incentives received, plus any initial direct costs incurred and an estimate of costs to be incurred by the lessee in dismantling and removing the underlying asset or restoring the underlying asset or site on which it is located. The right-of-use assets is subsequently measured at cost less any accumulated depreciation, accumulated impairment losses, if any and adjusted for any remeasurement of the lease liability. The right-of-use assets is depreciated using the straight-line method from the commencement date over the shorter of lease term or useful life of right-of-use assets. The restinated useful lives of right-of use assets are determined on the same basis as those of property, plant and equipment. Right-of-use assets are tested for impairment whenever there is any indication that their carrying amounts may not be recoverable. Impairment loss, if any, is recognised in the statement of profit and loss.

The Group has adopted the amendments to Ind AS 116 for the first time in the previous year. The amendments provide practical relief to lessees in accounting for rent concessions occurring as a direct consequence of COVID-19, by introducing a practical expedient to Ind AS 116. The practical expedient permits a lessee to elect not to assess whether a COVID-19 related rent concession is a lease modification. A lessee that makes this election shall account for any change in lease payments resulting from the COVID-19 related rent concession the same way it would account for the change applying Ind AS 116 if the change were not a lease modification.

The practical expedient applies only to rent concessions occurring as a direct consequence of COVID-19 and only if all of the following conditions are met:

- (a) The change in lease payments results in revised consideration for the lease that is substantially the same as, or less than, the consideration for the lease immediately preceding the change;
- (b) Any reduction in lease payments affects only payments originally due on or before June 30, 2022 (a rent concession meets this condition if it results in reduced lease payments on or before June 30, 2022 and increased lease payments that extend beyond June 30, 2022); and
- (c) There is no substantive change to other terms and conditions of the lease.

#### (ii) Group as a lessor

At the inception of the lease the Group classifies each of its leases as either an operating lease or a finance lease. The Group recognises lease payments received under operating leases as income on a straight-line basis over the lease term. In case of a finance lease, finance income is recognised over the lease term based on a pattern reflecting a constant periodic rate of return on the lessor's net investment in the lease. When the Group is an intermediate lessor it accounts for its interests in the head lease and the sub-lease separately. It assesses the lease classification of a sub-lease with reference to the right-of-use asset arising from the head lease, not with reference to the underlying asset. If a head lease is a short term lease to which the Group applies the exemption described above, then it classifies the sub-lease as an operating lease.

If an arrangement contains lease and non-lease components, the Group applies Ind AS 115 Revenue from contracts with customers to allocate the consideration in the contract.

#### k) Business Combinations

Business combinations are accounted for using the acquisition method. The cost of an acquisition is measured as the aggregate of the consideration transferred measured at acquisition date fair value and the amount of any noncontrolling interests in the acquiree. For each business combination, the Group elects whether to measure the noncontrolling interests in the acquiree at fair value or at the proportionate share of the acquiree's identifiable net assets. Acquisition-related costs are expensed as incurred.

At the acquisition date, the identifiable assets acquired and the liabilities assumed are recognised at their acquisition date fair values. For this purpose, the liabilities assumed include contingent liabilities representing present obligation



Contd..

and they are measured at their acquisition fair values irrespective of the fact that outflow of resources embodying economic benefits is not probable.

After initial recognition, goodwill is measured at cost less any accumulated impairment losses. For the purpose of impairment testing, goodwill acquired in a business combination is, from the acquisition date, allocated to each of the Group's cash-generating units that are expected to benefit from the combination, irrespective of whether other assets or liabilities of the acquiree are assigned to those units.

Where settlement of any part of cash consideration is deferred, the amounts payable in the future are discounted to their present value as at the date of exchange. The discount rate used is the entity's incremental borrowing rate, being the rate at which a similar borrowing could be obtained from an independent financier under comparable terms and conditions.

If the business combination is achieved in stages, the acquisition date carrying value of the acquirer's previously held equity interest in the acquiree is remeasured to fair value at the acquisition date. Any gains or losses arising from such remeasurement are recognised in profit or loss or other comprehensive income, as appropriate.

When the consideration transferred by the Group in a business combination includes a contingent consideration arrangement, the contingent consideration is measured at its acquisition-date fair value and included as part of the consideration transferred in a business combination. Changes in fair value of the contingent consideration that qualify as measurement period adjustments are adjusted retrospectively, with corresponding adjustments against Goodwill/capital reserve. Measurement period adjustments are adjustments that arise from additional information obtained during the 'measurement period' (which cannot exceed one year from the acquisition date) about facts and circumstances that existed at the acquisition date.

The subsequent accounting for changes in the fair value of the contingent consideration that do not qualify as measurement period adjustments depends on how the contingent consideration is classified. Contingent consideration that is classified as equity is not remeasured at subsequent reporting dates and its subsequent settlement is accounted for within equity. Other contingent consideration is remeasured to fair value at subsequent reporting dates with changes in fair value recognised in profit or loss.

#### I) Investments and other financial assets

#### (i) Classification

The Group classifies its financial assets in the following measurement categories:

- those to be measured subsequently at fair value (either through other comprehensive income, or through profit or loss), and
- those measured at amortised cost.

The classification depends on the Group's business model for managing the financial assets and the contractual terms of the cash flows.

For assets measured at fair value, gains and losses will either be recorded in profit or loss or other comprehensive income. For investments in debt instruments, this will depend on the business model in which the investment is held. For investments in equity instruments, this will depend on whether the Group has made an irrevocable election at the time of initial recognition to account for the equity investment at fair value through other comprehensive income.

The Group reclassifies debt investments when and only when its business model for managing those assets changes.

#### (ii) Measurement

At initial recognition, the Group measures a financial asset at its fair value plus, in the case of a financial asset not at fair value through profit or loss, transaction costs that are directly attributable to the acquisition of the financial asset. Transaction costs of financial assets carried at fair value through profit or loss are expensed in profit or loss.

Financial assets with embedded derivatives are considered in their entirety when determining whether their cash flows are solely payment of principal and interest.

#### Debt instruments

Subsequent measurement of debt instruments depends on the Group's business model for managing the asset and the cash flow characteristics of the asset. There are three measurement categories into which the group classifies its debt instruments:

Amortised Cost : Assets that are held for collection of contractual cash flows where those cash flows represent solely payments of principal and interest are measured at amortised cost. A gain or loss on a debt investment that is subsequently measured at amortised cost and is not part of a hedging relationship is recognised in profit or loss when the asset is derecognised or impaired. Interest income from these financial assets is included in finance income using the effective interest rate method.



Contd..

Fair value through other comprehensive income (FVOCI): Assets that are held for collection of the contractual cash flows and for selling the financial assets, where the asset's cash flow represents solely payments of principal and interest, are measured at fair value through other comprehensive income (FVOCI). Movements in the carrying amount are taken through OCI, except for the recognition of impairment gains or losses, interest revenue and foreign exchange gains and losses which are recognised in profit and loss. When the financial asset is derecognised, the cumulative gain or loss previously recognised in OCI is reclassified from equity to profit or loss and recognised in other gains/ (losses). Interest income from these financial assets is included in other income using the effective interest rate method.

Fair value through profit or loss: Assets that do not meet the criteria for amortised cost or FVOCI are measured at fair value through profit or loss. A gain or loss on a debt investment that is subsequently measured at fair value through profit or loss and is not part of a hedging relationship is recognised in profit or loss and presented net in the statement of profit and loss within other gains/(losses) in the period in which it arises. Interest income from these financial assets is included in other income.

#### (iii) Impairment of financial assets

The Group recognises a loss allowance for expected credit losses on investments in debt instruments that are measured at amortised cost or at FVOCI, trade receivables and contract assets, financial guarantee contracts, and certain other financial assets measured at amortised cost such as deferred consideration receivable on disposal of subsidiaries. The amount of expected credit losses is updated at each reporting date to reflect changes in credit risk since initial recognition of the respective financial instrument.

The Group recognises lifetime expected credit losses (ECL) for trade receivables and contract assets. The expected credit losses on these financial assets are estimated using a provision matrix based on the Group's historical credit loss experience, adjusted for factors that are specific to the debtors, general economic conditions and an assessment of both the current as well as the forecast direction of conditions at the reporting date, including time value of money where appropriate.

For all other financial instruments, the Group recognises lifetime ECL when there has been a significant increase in credit risk since initial recognition. However, if the credit risk on the financial instrument has not increased significantly since initial recognition, the Group measures the loss allowance for that financial instrument at an amount equal to 12-month ECL.

Lifetime ECL represents the expected credit losses that will result from all possible default events over the expected life of a financial instrument. In contrast, 12-month ECL represents the portion of lifetime ECL that is expected to result from default events on a financial instrument that are possible within 12 months after the reporting date.

#### (iv) Derecognition of financial assets

A financial asset is derecognised only when

- The Group has transferred the rights to receive cash flows from the financial asset or
- retains the contractual rights to receive the cash flows of the financial asset, but assumes a contractual obligation to pay the cash flows to one or more recipients.

Where the entity has transferred an asset, the Group evaluates whether it has transferred substantially all risks and rewards of ownership of the financial asset. In such cases, the financial asset is derecognised. Where the entity has not transferred substantially all risks and rewards of ownership of the financial asset, the financial asset is not derecognised.

Where the entity has neither transferred a financial asset nor retains substantially all risks and rewards of ownership of the financial asset, the financial asset is derecognised if the Group has not retained control of the financial asset. Where the Group retains control of the financial asset, the asset is continued to be recognised to the extent of continuing involvement in the financial asset.

#### m) Cash and cash equivalents

For the purpose of presentation in the statement of cash flows, cash and cash equivalents includes cash on hand, deposits held at call with financial institutions, other short-term, highly liquid investments with original maturities of three months or less that are readily convertible to known amounts of cash and which are subject to an insignificant risk of changes in value. Bank overdrafts are shown as borrowings in current liabilities in the balance sheet.

#### n) Trade receivables

Trade receivables are recognised initially at fair value and subsequently adjusted for expected credit loss using the effective interest method.



#### o) Inventories

Traded goods are stated at the lower of cost or net realisable value. Cost of traded goods comprises cost of purchases and all other costs incurred in bringing the inventories to their present location and condition. Costs are assigned to individual items of inventory on the basis weighted-average. Costs of purchased inventory are determined after deducting rebates and discounts. Net realisable value is the estimated selling price in the ordinary course of business less the estimated costs of completion and the estimated costs necessary to make the sale.

#### p) Derivatives and hedging activities

Derivatives are initially recognised at fair value on the date a derivative contract is entered into and are subsequently re-measured to their fair value at the end of each reporting period. The accounting for subsequent changes in fair value depends on whether the derivative is designated as a hedging instrument, and if so, the nature of the item being hedged and the type of hedge relationship designated.

For the purpose of hedge accounting, hedges are classified as:

- Fair value hedges when hedging the exposure to changes in the fair value of a recognised asset or liability or an unrecognised firm commitment;
- Cash flow hedges when hedging the exposure to variability in cash flows that is either attributable to a particular risk associated with a recognised asset or liability or a highly probable forecast transaction.

At the inception of a hedge relationship, the Group formally designates and documents the hedge relationship to which the Group wishes to apply hedge accounting and the risk management objective and strategy for undertaking the hedge. The documentation includes the Group's risk management objective and strategy for undertaking hedge, the hedging/ economic relationship, the hedged item or transaction, the nature of the risk being hedged, hedge ratio and how the entity will assess the effectiveness of changes in the hedging instrument's fair value in offsetting the exposure to changes in the hedged item's fair value or cash flows attributable to the hedged risk. Such hedges are expected to be highly effective in achieving offsetting changes in fair value or cash flows and are assessed on an ongoing basis to determine that they actually have been highly effective throughout the financial reporting periods for which they were designated.

The full fair value of a hedging derivative is classified as a non-current asset or liability when the remaining maturity of the hedged item is more than 12 months; it is classified as a current asset or liability when the remaining maturity of the hedged item is less than 12 months.

#### (i) Cash flow hedges that qualify for hedge accounting

The effective portion of changes in the fair value of derivatives that are designated and qualify as cash flow hedges is recognised in the other comprehensive income in cash flow hedging reserve within equity, limited to the cumulative change in fair value of the hedged item on a present value basis from the inception of the hedge. The gain or loss relating to the ineffective portion is recognised immediately in profit or loss, within other gains/(losses).

Forward contracts are used to hedge forecast transactions, the group generally designates only the change in fair value of the forward contract related to the spot component as the hedging instrument. Gains or losses relating to the effective portion of the change in the spot component of the forward contracts are recognised in other comprehensive income in cash flow hedging reserve within equity. The change in the forward element of the contract that relates to the hedged item ('aligned forward element') is recognised within other comprehensive income in the costs of hedging reserve within equity. In some cases, the Group may designate the full change in fair value of the forward contract (including forward points) as the hedging instrument. In such cases, the gains and losses relating to the effective portion of the change in fair value of the entire forward contract are recognised in the cash flow hedging reserve within equity.

Amounts accumulated in equity are reclassified to profit or loss in the periods when the hedged item affects profit or loss (for example, when the forecast sale that is hedged takes place).

When a hedging instrument expires, or is sold or terminated, or when a hedge no longer meets the criteria for hedge accounting, any cumulative deferred gain or loss and deferred costs of hedging in equity at that time remains in equity until the forecast transaction occurs. When the forecast transaction is no longer expected to occur, the cumulative gain or loss and deferred costs of hedging that were reported in equity are immediately reclassified to profit or loss within other gains/(losses).

If the hedge ratio for risk management purposes is no longer optimal but the risk management objective remains unchanged and the hedge continues to qualify for hedge accounting, the hedge relationship will be rebalanced by adjusting either the volume of the hedging instrument or the volume of the hedged item so that the hedge ratio aligns with the ratio used for risk management purposes. Any hedge ineffectiveness is calculated and accounted for in profit or loss at the time of the hedge relationship rebalancing.



#### (ii) Fair value hedges

The change in the fair value of a hedging instrument is recognised in the statement of profit and loss as finance costs. The change in the fair value of the hedged item attributable to the risk hedged is recorded as part of the carrying value of the hedged item and is also recognised in the statement of profit and loss as finance costs.

For fair value hedges relating to items carried at amortised cost, any adjustment to carrying value is amortised through profit or loss over the remaining term of the hedge using the EIR method. EIR amortisation may begin as soon as an adjustment exists and no later than when the hedged item ceases to be adjusted for changes in its fair value attributable to the risk being hedged.

If the hedged item is derecognised, the unamortised fair value is recognised immediately in the statement of profit or loss.

#### (iii) Derivatives that are not designated as hedges

The group enters into certain derivative contracts to hedge risks which are not designated as hedges. Such contracts are accounted for at fair value through profit or loss and are included in other gains/(losses).

#### q) Property, plant and equipment

The Group had applied for the one-time transition exemption of considering the carrying cost on the transition date i.e. April 01, 2016 as the deemed cost under IND AS, regarded thereafter as historical cost.

Freehold land is carried at historical cost. All other items of property, plant and equipment are stated at historical cost less depreciation. Historical cost includes expenditure that is directly attributable to the acquisition of the items.

Subsequent costs are included in the asset's carrying amount or recognised as a separate asset, as appropriate, only when it is probable that future economic benefits associated with the item will flow to the group and the cost of the item can be measured reliably. The carrying amount of any component accounted for as a separate asset is de-recognised when replaced. All other repairs and maintenance are charged to profit or loss during the reporting period in which they are incurred.

#### Depreciation methods, estimated useful lives and residual value

Depreciation is calculated using the straight-line method to allocate their cost, net of their residual values, over their estimated useful lives as follows :

Description of Assets	Useful Life
Buildings	58 Years
Leasehold Land	99 years or lease period, whichever is lower
Plant and Equipments including: - Computers, Printers and related accessories - Computer Servers and Networks - Electronic Equipments - Air Conditioners	3 Years 5 Years 8 Years 10 Years
Office Equipments	5 Years
Furniture, Fixtures & Electric Fittings	7 Years
Leasehold Improvements	3-5 years or lease period, whichever is lower
All other assets (including Vehicles)	Lives prescribed under Schedule II to the Companies Act, 2013

Freehold land is not depreciated.

Depreciation is provided on a pro-rata basis on the straight-line method over the useful lives of the assets. The depreciation charge for each period is recognised in the Statement of Consolidated Profit and Loss. The residual values is considered as nil.

The assets' residual values and useful lives are reviewed, and adjusted if appropriate, at the end of each reporting period.

An asset's carrying amount is written down immediately to its recoverable amount if the asset's carrying amount is greater than its estimated recoverable amount.

Gains and losses on disposals are determined by comparing proceeds with carrying amount. These are included in profit or loss within income/ (expense).



#### r) Investment property

Property that is held for long-term rental yields or for capital appreciation or both, and that is not occupied by the Group, is classified as investment property. Investment property is measured initially at its cost, including related transaction costs and where applicable borrowing costs. Subsequent expenditure is capitalised to the asset's carrying amount only when it is probable that future economic benefits associated with the expenditure will flow to the group and the cost of the item can be measured reliably. All other repairs and maintenance costs are expensed when incurred.

An investment property is derecognised upon disposal or when the investment property is permanently withdrawn from use and no future economic benefits are expected from the disposal. Any gain or loss arising on derecognition of the property (calculated as the difference between the net disposal proceeds and the carrying amount of the asset) is included in profit or loss in the period in which the property is derecognised.

#### s) Intangible Assets

#### Computer software, Educational content/products - Acquired

These Intangible assets are carried at cost less accumulated amortisation and accumulated impairment losses.

#### Education content/products-Internally generated

Expenditure on research activities is recognised as an expense in the period in which it is incurred. Development costs that are directly attributable to the design and testing of identifiable and unique software products controlled by the group are recognised as intangible assets when the following criteria are met:

- it is technically feasible to complete the development so that it will be available for use;
- management intends to complete the content/products and use or sell it;
- there is an ability to use or sell the content/products;
- it can be demonstrated how the content/products will generate probable future economic benefits;
- adequate technical, financial and other resources to complete the development and to use or sell the content/ products are available, and
- the expenditure attributable to the software during its development can be reliably measured.

Directly attributable costs that are capitalised as part of the intangible include employee costs and an appropriate portion of relevant overheads.

Capitalised development costs are recorded as intangible assets and amortised from the point at which the asset is available for use.

#### Goodwill

Goodwill on acquisitions of subsidiaries is included in intangible assets. Goodwill is not amortised but it is tested for impairment annually, or more frequently if events or changes in circumstances indicate that it might be impaired, and is carried at cost less accumulated impairment losses. Gains and losses on the disposal of an entity include the carrying amount of goodwill relating to the entity sold.

#### Brand, Trainers Database and Customer Relationships

Brand, Trainers Database and Customer Relationships acquired in a business combination are recognised at fair value at the acquisition date. They have a finite useful life and are subsequently carried at cost less accumulated amortization and impairment losses.

#### Amortisation methods and periods

Intangible assets are amortised on a straight line basis over their estimated useful lives which are as follows:

Particulars	Useful Life
a) Internally Generated (Content and products)	
- School based non - IT content	10 Years
- Others	3-5 Years
b) Acquired (Software, contents and products)	3-5 Years
c) Patents	3-5 Years
d) Brand	2 Years
e) Trainers Database	5 Years
f) Customer Relationships	3 Years



#### t) Impairment testing of goodwill and intangible assets

Goodwill is allocated to cash-generating units for the purpose of impairment testing. The allocation is made to those cash-generating units or Group's cash-generating units that are expected to benefit from the business combination in which the goodwill arose. The units or Group's units are identified at the lowest level at which goodwill is monitored for internal management purposes, which in our case are the operating segments.

Other assets including brand are tested for impairment whenever events or changes in circumstances indicate that the carrying amount may not be recoverable. An impairment loss is recognised for the amount by which the asset's carrying amount exceeds its recoverable amount. The recoverable amount is the higher of an asset's fair value less costs of disposal and value in use. For the purposes of assessing impairment, assets are grouped at the lowest levels for which there are separately identifiable cash inflows which are largely independent of the cash inflows from other assets or groups of assets (cash-generating units).

#### u) Trade and other payables

These amounts represent liabilities for goods and services provided to the group prior to the end of financial year which are unpaid. Trade and other payables are presented as current liabilities unless payment is not due within 12 months after the reporting period. They are recognised initially at their fair value and subsequently measured at amortised cost using the effective interest method.

#### v) Borrowings

Borrowings are initially recognised at fair value, net of transaction costs incurred. Borrowings are subsequently measured at amortised cost. Any difference between the proceeds (net of transaction costs) and the redemption amount is recognised in profit or loss over the period of the borrowings using the effective interest method. Fees paid on the establishment of loan facilities are recognised as transaction costs of the loan to the extent that it is probable that some or all of the facility will be drawn down. In this case, the fee is deferred until the draw down occurs. To the extent there is no evidence that it is probable that some or all of the facility will be drawn down, the fee is capitalised as a prepayment for liquidity services and amortised over the period of the facility to which it relates.

Borrowings are derecognised from the balance sheet when the obligation specified in the contract is discharged, cancelled or expired. The difference between the carrying amount of a financial liability that has been extinguished or transferred to another party and the consideration paid, including any non-cash assets transferred or liabilities assumed, is recognised in profit or loss as other gains/(losses).

Borrowings are classified as current liabilities unless the group has an unconditional right to defer settlement of the liability for at least 12 months after the reporting period. Where there is a breach of a material provision of a long-term loan arrangement on or before the end of the reporting period with the effect that the liability becomes payable on demand on the reporting date, the entity does not classify the liability as current, if the lender agreed, after the reporting period and before the approval of the financial statements for issue, not to demand payment as a consequence of the breach.

#### w) Borrowings cost

General and specific borrowing costs that are directly attributable to the acquisition, construction or production of a qualifying asset are capitalised during the period of time that is required to complete and prepare the asset for its intended use or sale. Qualifying assets are assets that necessarily take a substantial period of time to get ready for their intended use or sale.

Other borrowing costs are expensed in the period in which they are incurred.

#### x) Provisions

Provisions are recognised when the group has a present legal or constructive obligation as a result of past events, it is probable that an outflow of resources will be required to settle the obligation and the amount can be reliably estimated. Provisions are not recognised for future operating losses.

Where there are a number of similar obligations, the likelihood that an outflow will be required in settlement is determined by considering the class of obligations as a whole. A provision is recognised even if the likelihood of an outflow with respect to any one item included in the same class of obligations may be small.

Provisions are measured at the present value of management's best estimate of the expenditure required to settle the present obligation at the end of the reporting period. The discount rate used to determine the present value is a pre-tax rate that reflects current market assessments of the time value of money and the risks specific to the liability.



Contd..

Provisions for onerous contracts are recognised when the expected benefits to be derived by the Group from a contract are lower than the unavoidable costs of meeting the future obligations under the contract. The provision is measured at the present value of the lower of the expected cost of terminating the contract and the expected net cost of continuing with the contract. Before a provision is established the Group recognizes any impairment loss on the assets associated with that contract.

#### y) Employee benefits

#### I. Short-term obligations

Liabilities for wages and salaries, including non-monetary benefits that are expected to be settled wholly within 12 months after the end of the period in which the employees render the related service are recognised in respect of employees' services up to the end of the reporting period and are measured at the amounts expected to be paid when the liabilities are settled. The liabilities are presented as current employee benefit obligations in the balance sheet.

#### II. Other long-term employee benefit obligations

The liabilities for earned leave and sick leave are not expected to be settled wholly within 12 months after the end of the period in which the employees render the related service. They are therefore measured as the present value of expected future payments to be made in respect of services provided by employees up to the end of the reporting period using the projected unit credit method. The benefits are discounted using the market yields at the end of the reporting period that have terms approximating to the terms of the related obligation. Remeasurements as a result of experience adjustments and changes in actuarial assumptions are recognised in profit or loss.

The obligations are presented as current liabilities in the balance sheet if the entity does not have an unconditional right to defer settlement for at least twelve months after the reporting period, regardless of when the actual settlement is expected to occur.

#### III. Post-employment obligations

The group operates the following post-employment schemes:

- Defined benefit plans such as Gratuity and Compensated absences.

- Defined contribution plan such as Provident fund, Superannuation fund, Pension fund, National Pension System, and Overseas plans.

#### Gratuity

The liability or asset recognised in the balance sheet in respect of defined benefit gratuity plans is the present value of the defined benefit obligation at the end of the reporting period less the fair value of plan assets. The defined benefit obligation is calculated annually by actuaries using the projected unit credit method.

The present value of the defined benefit obligation denominated in Rs. is determined by discounting the estimated future cash outflows by reference to market yields at the end of the reporting period on government bonds that have terms approximating to the terms of the related obligation.

The net interest cost is calculated by applying the discount rate to the net balance of the defined benefit obligation and the fair value of plan assets. This cost is included in employee benefit expense in the statement of profit and loss.

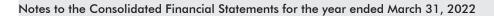
Remeasurement gains and losses arising from experience adjustments and changes in actuarial assumptions are recognised in the period in which they occur, directly in other comprehensive income. They are included in retained earnings in the consolidated statement of changes in equity and in the consolidated balance sheet.

Changes in the present value of the defined benefit obligation resulting from plan amendments or curtailments are recognised immediately in profit or loss as past service cost.

#### Compensated absences

Liability in respect of compensated absences is provided for both encashable leave and those expected to be availed. The Group has defined benefit plans for compensated absences for employees, the liability for which is determined on the basis of an actuarial valuation at the end of the year using projected unit credit method. Any gain or loss arising out of such valuation is recognised in the Consolidated Statement of profit and loss as income or expense as the case may be.

Accumulated compensated absences, which are expected to be availed within twelve months from the end of the year are treated as short term employee benefits. The obligation towards the same is measured at the expected undiscounted cost of accumulated compensated absences expected to be availed based on the unutilised entitlement at the year end.



#### Provident fund

The Group makes contribution to the "NIIT LIMITED EMPLOYEES' PROVIDENT FUND TRUST" for certain entities in India, which is a defined benefit plan to the extent that the Company has an obligation to make good the shortfall, if any, between the return from the investments of the trust and the notified interest rate. The Group's obligation in this regard is actuarially determined using projected unit credit method and provided for if the circumstances indicate that the Trust may not be able to generate adequate returns to cover the interest rates notified by the Government.

The Group's contribution towards Provident Fund is charged to Consolidated Statement of Profit and Loss.

For employees of the entities not covered above, provident fund contributions are made to the Regional Provident Fund Commissioner in accordance with the Employee Provident Fund Rules and are accounted as defined contribution plans and charged to Consolidated Statement of Profit and Loss.

#### Superannuation fund

The Group makes defined contribution to the Trust established for the purpose by the Holding company towards superannuation fund maintained with Life Insurance Corporation of India. The Group has no further obligations beyond its monthly contributions. Contribution made during the year is charged to Consolidated Statement of Profit and Loss.

#### Pension fund

The Group makes defined contribution to a government administered pension fund towards it's pension plan on behalf of its employees. The Group has no further obligations beyond its monthly contributions. The contribution towards Employee Pension Scheme is charged to Consolidated Statement of Profit and Loss.

#### **Overseas Plans**

In respect of the subsidiaries incorporated outside India, the subsidiaries make defined contributions on a monthly basis towards the respective retirement plans which are charged to Consolidated Statement of Profit and Loss. These subsidiaries have no further obligation towards the respective retirement benefits.

#### National Pension System

The Group makes defined contribution towards National Pension System for certain employees for which Group has no further obligation. Contributions made during the year are charged to Consolidated Statement of Profit and Loss.

#### z) Share based payments - Employee stock option plan (ESOP)

The fair value of options granted under the 'NIIT Employee Stock Option Plan 2005' is recognised as an employee benefits expense with a corresponding increase in equity. The total amount to be expensed is determined by reference to the fair value of the options granted:

- including any market performance conditions (e.g., the entity's share price).

- excluding the impact of any service and non-market performance vesting conditions (e.g. profitability, sales growth targets and remaining an employee of the entity over a specified time period), and

- including the impact of any non-vesting conditions (e.g. the requirement for employees to save or holdings shares for a specific period of time).

The total expense is recognised over the vesting period, which is the period over which all of the specified vesting conditions are to be satisfied. At the end of each period, the entity revises its estimates of the number of options that are expected to vest based on the non-market vesting and service conditions. It recognises the impact of the revision to original estimates, if any, in profit or loss, with a corresponding adjustment to equity.

### aa) Share capital

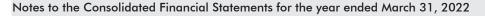
#### Equity share capital

Issuance of ordinary shares are recognised as equity share capital in equity. Incremental costs directly attributable to the issuance of new equity shares are recognised as a deduction from equity, net of any tax effects.

#### ab) Dividends

The final dividend on shares is recorded as a liability on the date of approval by the shareholders and interim dividends are recorded as a liability on the date of declaration by the Company's Board of Directors.

The Company declares and pays dividends in Indian rupees. Companies are required to pay/distribute dividend after deducting applicable taxes. The remittance of dividends outside India is governed by Indian law on foreign exchange and is also subject to withholding tax at applicable rates.



Contd..

#### ac) Earnings per share

#### i. Basic earnings per share

Basic earnings per share is calculated by dividing the profit attributable to owners of the Group by the weighted average number of equity shares outstanding during the financial year.

#### ii. Diluted earnings per share

Diluted earnings per share adjusts the figures used in the determination of basic earnings per share to take into account:

- the after income tax effect of interest and other financing costs associated with dilutive potential equity shares, and
- the weighted average number of additional equity shares that would have been outstanding assuming the conversion of all dilutive potential equity shares.

#### ad) Fair value measurement

Fair value is the price that would be received to sell an asset or paid to transfer a liability in an orderly transaction between market participants at the measurement date. The fair value measurement is based on the presumption that the transaction to sell the asset or transfer the liability takes place either:

- In the principal market for the asset or liability, or
- In the absence of a principal market, In the most advantageous market for the asset or liability

The principal or the most advantageous market must be accessible to/ by the Group.

All assets and liabilities for which fair value is measured or disclosed in the financial statements are categorised within the fair value hierarchy, described as follows, based on the lowest level input that is significant to the fair value measurement as a whole:

**Level 1**: Level 1 hierarchy includes financial instruments measured using quoted prices. This includes listed equity instruments, traded bonds and mutual funds that have quoted price. The fair value of all equity instruments (including bonds) which are traded in the stock exchanges is valued using the closing price as at the reporting period. The mutual funds are valued using the closing net asset value.

Level 2: The fair value of financial instruments that are not traded in an active market (for example foreign exchange forward contracts) is determined using valuation techniques which maximize the use of observable market data and rely as little as possible on entity-specific estimates. If all significant inputs required to fair value an instrument are observable, the instrument is included in level 2.

**Level 3:** If one or more of the significant inputs is not based on observable market data, the instrument is included in level 3. This is the case for unlisted equity securities, contingent consideration and indemnification asset included in level 3.

For assets and liabilities that are recognised in the financial statements on a recurring basis, the Group determines whether transfers have occurred between levels in the hierarchy by reassessing categorisation (based on the lowest level input that is significant to the fair value measurement as a whole) at the end of each reporting period.

For the purpose of fair value disclosures, the Group has determined classes of assets and liabilities on the basis of the nature, characteristics and risks of the asset or liability and the level of the fair value hierarchy as explained above. The Group measures financial instruments, such as, investments (other than investment in subsidiaries), at fair value at each reporting date.

#### ae) Critical accounting estimates and judgements

In preparing these financial statements, management has made judgements, estimates and assumptions that affect the application of accounting policies and the reported amounts of assets, liabilities, income and expenses. Actual results may differ from these estimates.

Estimates and underlying assumptions are reviewed on an ongoing basis. Revisions to accounting estimates are recognised prospectively. Information about significant areas of estimation/uncertainty and judgements in applying accounting policies that have the most significant effect on the financial statements are as follows:

Measurement of defined benefit obligations: key actuarial assumptions- refer notes 2y.

Measurement of useful life and residual values of property, plant and equipment -refer note 2q.

Judgement required to determine grant date fair value technique -refer notes 2z and 25.

Fair value measurement of financial instruments - refer notes 2ad and 26.

Judgement required to determine probability of recognition of deferred tax assets and MAT credit entitlement - refer note 2 i.

There are no assumptions and estimation uncertainties that have a significant risk of resulting in a material adjustment within the next financial year.



#### af) Exceptional items

Exceptional items refer to items of income or expense within the income statement that are of such size, nature or incidence that their separate disclosure is considered necessary to explain the performance for the period.

Materiality threshold can be used to select items to be disclosed as exceptional on case to case basis. This threshold would be applied separately for standalone as well as consolidated financial statements. However, in case an item qualifies for disclosure in standalone financial statements but not in consolidated financial statements or vice versa, this would need to be evaluated on case to case basis.

Basis the above analysis, mainly following items would be evaluated for disclosure as exceptional items:

- a) Business Combination: Impact of one-time accounting policy alignment / unusual write off / impairment of assets arising as a result of business combination, including transaction cost.
- b) Fair valuation gains on business combination.
- c) Reassessment / Change in life of asset (in case of re-evaluation of business/product, impact of all assets specific to that business/product to be considered for applying the threshold).
- d) Disputed regulatory / tax levies including tax rate change having retrospective impact (other than impact on account of restatement of deferred tax asset / liability for tax rate change) only impact for the past periods to be disclosed as exceptional.
- e) Provision for other than temporary diminution in the value of non-current investment.
- f) Shareholders' dispute settlement arising out of merger / acquisition transactions.
- g) Write-downs of inventories to net realisable value or of property, plant and equipment to recoverable amount, as well as reversals of such write-downs.
- h) Restructurings of the activities of an entity and reversals of any provisions for the costs of restructuring.

In case of other significant item of income or expense, not covered above, the same would be evaluated on a case to case basis for disclosure under exceptional items.

#### ag) Non-current assets held for sale and discontinued operations

Non-current assets (or disposal group) are classified as held for sale if their carrying amount will be recovered principally through a sale transaction rather than through continuing use and a sale is considered highly probable. They are measured at the lower of their carrying amount and fair value less cost to sell, except for assets such as deferred tax assets, assets arising from employee benefits, financial assets and contractual rights under insurance contracts, which are specifically exempt from this requirement.

An impairment loss is recognised for any initial or subsequent write –down of the asset (or disposal group) to fair value less costs to sell. A gain is recognised for any subsequent increase in fair value less costs sell of an asset (or disposal group), but not in excess of any cumulative impairment loss previously recognised. A gain or loss not previously recognised by the date of the sale of the non –current asset (or disposal group) is recognised at the date of derecognition.

Non-current assets (including those that are part of a disposal group) are not depreciated or amortised while they are classified as held for sale. Interest and other expenses attributable to the liabilities of a disposal group classified as held for sale continue to recognised.

Non-current assets classified as held for sale and the assets of a disposal group classified as held for sale are presented separately from the other assets in balance sheet. The liabilities of a disposal group classified as held for sale are presented separately from other liabilities in balance sheet.

A discontinued operations is a component of the entity that has been disposed off or is classified as held for sale and that represents a separate major line of business or geographical area of operations, is part of a single co-ordinated plan to dispose off such a line of business or area of operations, or is a subsidiary acquired exclusively with a view to resale. The results of discontinued operations are presented separately in the consolidated statement of profit or loss.

Contd..

Notes to the Consolidated Financial Statements for the year ended March 31, 2022

(Amount in Rs. Millions, unless otherwise stated)

3. Property, plant and equipment and capital work-in-progress	nd capital v	vork-in-prog	ress								
		Land	Building	Dicn+ 8	l occobold	Euroituro 8		5	Total Tangible assets	Capital	Total
Particulars	Freehold	Leasehold (Footnote i)	Footnote ii)	Equipments	Improvements	Fixtures	Vehicles	Equipments	other than Capital Work-in- Progress	Work-in- Progress	Tangible assets
Year ended March 31, 2021											
Gross carrying amount											
Opening gross carrying amount	741.99	6.93	604.93	426.71	143.65	111.76	14.11	28.90	2,078.98	1.03	1.03 2,080.01
Additions		1		54.19	1	8.58		3.49	66.26		66.26
Disposals		1		33.07	60.86	21.98	1.14	3.28	120.33	1.03	121.36
Exchange differences	I	'	I	1.49	0.27	2.26	0.13	0.16	4.31	1	4.31
Closing gross carrying amount (A)	741.99	6.93	604.93	449.32	83.06	100.62	13.10	29.27	2,029.22		2,029.22
Accumulated depreciation											
Opening accumulated depreciation	'	0.95	44.78	307.93	137.01	85.41	7.34	16.03	599.45		599.45
Depreciation charged during the year	I	0.07	11.44	63.54	5.52	8.26	1.84	4.16	94.83	i	94.83
Disposals	1			32.08	60.72	20.78	1.12	2.31	117.01	1	117.01
Exchange differences	1			1.58	0.28	1.87		0.10	3.83	1	3.83
Closing accumulated depreciation (B)	'	1.02	56.22	340.97	82.09	74.76	8.06	17.98	581.10	1	581.10
Net carrying amount (A-B)	741.99	5.91	548.71	108.35	0.97	25.86	5.04	11.29	1,448.12	1	1,448.12
Year ended March 31, 2022											
Gross carrying amount											
Opening gross carrying amount	741.99	6.93	604.93	449.32	83.06	100.62	13.10	29.27	2,029.22		2,029.22
Acquired through business combination (refer note 39)				22.56	15.34	2.61	0.03	3.42	43.96		43.96
Additions	I	1	I	88.19	0.28	0.38	15.72	0.08	104.65	i	104.65
Disposals				44.11	8.88	5.92	2.88	0.27	62.06		62.06
Exchange differences				11.96	0.82	3.22	0.18	(0.26)	15.92		15.92
Closing gross carrying amount (C)	741.99	6.93	604.93	527.92	90.62	100.91	26.15	32.24	2,131.69		2,131.69
Accumulated Depreciation											
Opening accumulated depreciation	'	1.02	56.22	340.97	82.09	74.76	8.06	17.98	581.10	1	581.10
Acquired through business combination (reter note 39)				17.67	14.89	1.97	0.03	3.09	37.65		37.65
Depreciation charged during the year	'	0.07	11.44	67.25	0.86	6.93	1.65	4.09	92.29		92.29
Disposals		1		41.79	8.74	4.26	2.88	0.17	57.84		57.84
Exchange differences	-		-	3.84	0.80	2.81	0.07	(0.24)	7.28		7.28
Closing accumulated depreciation (D)	'	1.09	67.66	387.94	89.90	82.21	6.93	24.75	660.48	'	660.48
Net carrying amount (C-D)	741.99	5.84	537.27	139.98	0.72	18.70	19.22	7.49	1,471.21		1,471.21
Foothotes: A track titled and the first of the Development of the development of the development of the development of the	T to Poor Joe	Dahaa Ital		ما لمسمالم م:	me esteenber	T proce	) and inc	od woodoor	a for the second se		



Leasehold land represents 25 acres of land at Tehsil Behror, District Alwar is allotted for education purpose. The Holding Company has filled an application seeking approval to transfer this land with the allotment authority, Government of Rajasthan. Ξ

Building includes 10 shares of Rs. 50 /- each in the Guru Vidya Co-operative Housing Society Limited. (ii) Building includes 10 shares of Rs. ?(iii) Refer note 13(i) for assets pledged.



Contd..

## Notes to the Consolidated Financial Statements for the year ended March 31, 2022

(Amount in Rs. Millions, unless otherwise stated)

Particulars	Amount
Year ended March 31, 2021	
Gross carrying amount	
Opening gross carrying amount	0.56
Closing gross carrying amount	0.56
Year ended March 31, 2022	
Gross carrying amount	
Opening gross carrying amount	0.56
Closing gross carrying amount	0.56

The Group has not generated any rental income from the investment property, since inception.

The Group's investment property consist of one piece of Land in district Mehsana, Gujarat, India. The management has determined that the investment property consist of only one classes of assets - Land - based on the nature, characteristics and risks of property.

#### 5 Intangible assets, Goodwill and Intangible assets under development

Particulars	Internally Generated (footnote i)	Software Acquired	Brand [Refer note 5(a)]	Trainers Database	Customer Relationships	Total Intangibles assets other than Goodwill and Intangible assets under development	Goodwill [Refer note 5(a)]	Intangible assets under development (footnote i)	Total Intangible assets
Year ended March 31, 2021									
Gross carrying amount									
Opening gross carrying amount	1,621.07	235.98	91.19	-	-	1,948.24	364.46	211.51	2,524.21
Additions	389.69	1.74	-	-	-	391.43	-	228.29	619.72
Disposals	-	106.60	-	-	-	106.60	-	-	106.60
Transfer	-	-	-	-	-	-	-	(389.69)	(389.69)
Exchange differences	64.86	(0.65)	(2.66)	-	-	61.55	(9.96)	-	51.59
Closing gross carrying amount (A)	2,075.62	130.47	88.53	-	-	2,294.62	354.50	50.11	2,699.23
Accumulated amortisation and									
impairment									
Opening accumulated amortisation and impairment	801.57	202.78	-	-	-	1,004.35	-	-	1,004.35
Amortisation charge during the year	318.17	34.52	-	-	-	352.69	-	-	352.69
Amortisation charge to exceptional items (Refer note 22)	23.36	-	-	-	-	23.36	-	-	23.36
Disposals	-	106.35			-	106.35		-	106.35
Exchange differences	15.10	(4.93)	-	-	-	10.17	-	-	10.17
Closing accumulated amortisation and	1,158.20	126.02				1,284.22			1,284.22
impairment (B)	1,158.20	120.02	-	-	-	1,204.22	-	-	1,204.22
Net carrying amount (A-B)	917.42	4.45	88.53	-	-	1,010.40	354.50	50.11	1,415.01
Year ended March 31, 2022									
Gross carrying amount									
Opening gross carrying amount	2,075.62	130.47	88.53	-	-	2,294.62	354.50	50.11	2,699.23
Acquired through business combination (refer note 39)	0.07	-	3.75	76.73	49.27	129.82	830.88	-	960.70
Additions	89.33	14.73	-	-	-	104.06	-	100.33	204.39
Disposals	2.58	2.71	-	-	-	5.29	-	-	5.29
Transfer	-	-	-	-	-	-	-	(89.33)	(89.33)
Exchange differences	55.19	0.23	3.31	-	-	58.73	12.38	-	71.11
Closing gross carrying amount (C)	2,217.63	142.72	95.59	76.73	49.27	2,581.94	1,197.76	61.11	3,840.81
Accumulated amortisation and impairment									
Opening accumulated amortisation and impairment	1,158.20	126.02	-	-	-	1,284.22	-	-	1,284.22
Acquired through business combination (refer note 39)	0.07	-	-		-	0.07		-	0.07
Amortisation charge during the year	347.79	8.23	0.94	7.67	8.21	372.84			372.84
Impairment charge during the year	-		- 1			-	18.35	-	18.35
Disposals	2.58	2.71	-	-	-	5.29		-	5.29
Exchange differences	27.51	0.18	-		-	27.69		-	27.69
Closing accumulated amortisation and impairment (D)	1,530.99	131.72	0.94	7.67	8.21	1,679.53	18.35	-	1,679.53
Net carrying amount (C-D)	686.64	11.00	94.65	69.06	41.06	902.41	1,179.41	61.11	2,161.28

Footnotes:

(i) Refer note 5 (i) for cost incurred during the year on internally generated intangible assets.

(ii) Refer note 13(i) for assets pledged.

(iii) Subsequent to the fair valuation of assets and liabilities pertaining to acquisition, the Group recognised intangible assets (Brand, Trainers Database and Customer Relationships) basis the fair valuation report obtained by the Group. The amortization has been carried out based on useful lives assessed by the Group.



Contd..

(Amount ir	ı Rs. Millions, unles	s otherwise stated
Reconciliation of Depreciation and Amortisation charged to Consolidated Statement	March 31, 2022	March 31, 2021
of Profit and Loss (Continuing and discontinued operations)		
(i) Depreciation on Property, plant and equipment	92.29	94.83
(ii) Amortisation on Intangible assets	391.19	376.05
(iii) Depreciation on Right-of-use assets	93.17	147.93
Sub Total (A)	576.65	618.81
Less:		
(i) Depreciation/ Amortisation charge to exceptional items (refer note 22)	-	23.36
(ii) Depreciation/ Amortisation for discontinued operation	0.04	0.64
Sub Total (B)	0.04	24.00
Depreciation/ Amortisation recognised in Consolidated Statement of Profit and Loss as continuing operation (A-B)	576.61	594.81

#### 5(a) Impairment testing of goodwill and other intangible assets having indefinite useful lives

For impairment testing, goodwill is allocated to a Cash Generating Unit (CGU) representing the lowest level within the Group at which goodwill is monitored for internal management purposes, and which is not higher than the Group's operating segment. Goodwill is tested for impairment at least annually in accordance with the Group's procedure for determining the recoverable value of each CGU.

The following table sets out the carrying amount of goodwill & brand allocated to CGUs:

Particulars	RPS Consulting Business*	Life Sciences Practice	Perceptron Labs	Total
As at March 31, 2022	830.88	440.37	-	1,271.25
As at March 31, 2021	-	424.68	18.35	443.03

\* RPS Consulting Business's Brand has definitive life of two year amounting to Rs. 2.81 Million not included in above table.

The recoverable amount of the CGU is determined on the basis of discounted cash flows (DCF). The DCF of the CGU is determined based on estimation of the cash flows, the Group is expected to generate in next five years projections approved by the senior management.

#### **RPS Consulting Business**

The recoverable amount of the RPS Consulting Business CGU has been determined based on a value in use calculation using cash flow projections approved by senior management. Based on which, it was concluded that the recoverable amount exceeds the carrying value. As a result of this analysis, the Group has not recognised any impairment charge against goodwill in the consolidated statement of profit and loss for the year ended March 31, 2022.

#### Life Sciences Practice

The recoverable amount of the Life Science Practice CGU has been determined based on a value in use calculation using cash flow projections approved by senior management. Based on which, it was concluded that the recoverable amount exceeds the carrying value. As a result of this analysis, the Group has not recognised any impairment charge against goodwill and brand in the consolidated statement of profit and loss for the year ended March 31, 2022.

#### Perceptron Labs

The recoverable amount of the Perceptron Labs CGU has been determined based on a value in use calculation using cash flow projections approved by senior management. Based on which, it was concluded that the carrying value exceeds the recoverable amount . As a result of this analysis, the Group has recognised an impairment charge of Rs. 18.35 Million against goodwill in the consolidated statement of profit and loss for the year ended March 31, 2022.

#### Key assumptions used in calculations of impairment testing:

Discount rates - Discount rates represent the current market assessment of the risks specific to each CGU, taking into consideration the time value of money and individual risks of the underlying assets that have not been incorporated in the cash flow estimates. The discount rate calculation is based on the specific circumstances of the Group and its operating segments and is derived from its weighted average cost of capital (WACC). The WACC takes into account both debt and equity. The cost of equity is derived from the expected return on investment by the Group's investors. The cost of debt is based on the interest-bearing borrowings the Group is obliged to service. Segment-specific risk is incorporated by applying individual beta factors. The beta factors are evaluated annually based on publicly available market data.



Contd

#### Notes to the Consolidated Financial Statements for the year ended March 31, 2022

(Amount in Rs. Millions, unless otherwise stated)

Assumptions of discount rates used in impairment testing is as under:

1	
11.75%	NA
6.56%	5.70%
11.75%	14.50%
_	

A rise in the pre-tax discount rate by 5% in the respective CGUs would not result in any impairment ot assets as there is sufficient headroom.

ii) Growth rate estimates – Rates are based on published industry research. Management recognises that the possibility of new entrants can have a significant impact on growth rate assumptions. The effect of new entrants is not expected to have an adverse impact on the forecasts.

#### Assumptions of growth rates used in impairment testing is as under:

CGU Unit	March 31, 2022	March 31, 2021
RPS Consulting Business	4%	-
Life Sciences Practice	2%	2%
Perceptron Labs	0%	0%

A reduction by 5% in the long-term growth rate in the respective CGUs would not result in any impairment.

5 (b) The Group is internally developing new software tools, platforms and content/ courseware. The investments would further expand the business of the Group in existing and new markets, enhance capabilities of its products and software and offer more technology based learning products/ solutions to the customers in future. The Group is confident of its ability to generate future economic benefits out of the above mentioned assets. The costs incurred towards the development is as follows:

Particulars	Year end	Year ended			
Farticulars	March 31, 2022	March 31, 2021			
Opening Balance	50.11	211.51			
Add:-Expenses capitalised during the year					
Salary and Other Employee Benefits	64.02	87.72			
Professional & Outsourcing Expenses	28.57	137.12			
Other Expenses	7.74	3.45			
Less:-Intangible assets capitalised during the year	(89.33)	(389.69)			
Closing Balance	61.11	50.11			

Ageing of projects

Projects in progress	Less than 1 year	1-2 years	2-3 years	More than 3 years	Total
March 31, 2022	50.95	10.16	-	-	61.11
March 31, 2021	50.11	-	-	-	50.11

#### 6 Leases

6(i) The following are the amounts recognised in the statement of profit and loss for short term leases:

	Year ended		
Particulars	March 31, 2022	March 31, 2021	
In respect of Premises*	46.76	50.70	
In respect of Equipments**	70.73	40.38	
In respect of Vehicles	1.97	2.99	
	119.46	94.07	

\* Includes payment in respect of premises for office and employee accommodation.

\*\* Includes payment in respect of computers, printers and other equipments.

Aggregate amount during the year under discontinued operations for short term leases in respect of equipments, vehicles and premises for office and employees accommodation amounting to Rs. 0.12 Million (Previous year Rs. 0.42 Million).



# Notes to the Consolidated Financial Statements for the year ended March 31, 2022

(Amount in Rs. Millions, unless otherwise stated)

Particulars	Building	Vehicle	Tota
As at April 1, 2020	763.56	36.76	800.32
Additions / Modifications	(9.63)	8.36	(1.27
Deletion	(366.14)	(3.46)	(369.60
Depreciation	(132.23)	(15.70)	(147.93
Translation difference	1.34	-	1.34
As at March 31, 2021	256.90	25.96	282.86
Acquired through business combination (refer note 39)	19.01	-	19.01
Additions / Modifications	40.90	4.28	45.18
Deletion	(86.88)	(2.99)	(89.87
Depreciation	(80.51)	(12.66)	(93.17
Translation difference	(12.14)	-	(12.14)
As at March 31, 2022	137.28	14.59	151.87

Accretion of Interest	20.93
Payments	(153.82)
Rent concession*	(9.07)
Translation difference	(0.64)
As at March 31, 2021	300.19
Acquired through business combination (refer note 39)	20.00
Additions / Modifications	45.57
Deletion	(97.89)
Accretion of interest	14.15
Payments	(106.50)
Rent concession*	(1.43)
Translation difference	(12.37)
As at March 31, 2022	161.72

\*During the year, the Holding Company has availed rent concessions of Rs. 1.43 Million (Previous year Rs. 9.07 Million) from lessors on account of COVID-19 and recorded the same as other income and exceptional income respectively in the statement of profit and loss consequent to amendment in Ind AS 116 "Leases" (Refer notes 17 and 22).

The following is the break-up of current and non-current lease liabilities:		
Particulars	March 31, 2022	March 31, 2021
Lease Liabilities (Non-current)	107.06	202.58
Lease Liabilities (Current)	54.66	97.61
Total	161.72	300.19

The following are the amounts recognised in Consolidated Statement of Profit and Loss:					
Particulars	March 31, 2022	March 31, 2021			
Depreciation expense*	93.17	147.65			
Interest expense on Lease Liabilities**(refer note 19)	14.15	28.88			
Gain on termination of Lease Assets (Net) (refer notes 17 and 22)	(12.00)	(28.84)			
Total	95.32	147.69			

\*Excluding depreciation expense charged in discontinued operations in Consolidated Statement of Profit and Loss is Nil (Previous year Rs 0.28 Million).

\*\*Excluding Interest on lease liabilities charged in discontinued operations in Consolidated Statement of Profit and Loss is Nil (Previous year Rs 0.07 Million).

There are only fixed rental payable as per the terms of the contracts.

The table below provides details regarding the contractual maturities of lease liabilities:

Particulars	March 31, 2022	March 31, 2021
Less than one year	54.66	97.61
One to two years	35.83	57.06
More than two years	92.91	145.52
Total Amount	183.40	300.19



(680.52)

1,456.15

(610.45) 1,886.18

# Notes to the Consolidated Financial Statements for the year ended March 31, 2022

Contd.. (Amount in Rs. Millions, unless otherwise stated)

		(Amount in Ks. Millions, unless otherwise stated)				
7	Financial assets	As	s at			
7(i)	Investment	March 31, 2022	March 31, 2021			
		Cur	rent			
	Carried at Fair Value through statement of profit and loss [Quoted]					
	Investment in Mutual Funds*	5,776.78	6,364.71			
	Carried at amortised cost [Unquoted]					
	Investment in term deposits with Financial Institution	1,447.00	2,220.78			
		7,223.78	8,585.49			
	*Market Value of Quoted Investments	5,776.78	6,364.71			
		As	at			
7(ii)	Trade receivables	March 31, 2022	March 31, 2021			
		Curi	rent			
	Unsecured, considered good	1,886.18	1,456.15			
	Unsecured - credit impaired	610.45	680.52			

(i) Trade receivables are non-interest bearing and are generally on terms of 30 to 90 days.

(ii) Refer note 13(i) for assets pledged.

Less: Allowance for doubtful debts [Refer note 27(A)]

# Ageing of trade receivables as at March 31, 2022

	Current but not	5 51 1,						
Particulars	due	Less than 6 months	6 months - 1 year	1-2 years	2-3 years	More than 3 years	Total	
Undisputed trade receivables - considered Good	1,437.45	436.06	6.32	5.33	1.02	-	1,886.18	
Undisputed trade receivables – credit impaired	0.23	0.44	1.27	5.33	34.52	568.66	610.45	
Total	1,437.68	436.50	7.59	10.66	35.54	568.66	2,496.63	
Less: Allowance for doubtful debts						(610.45)		
Total							1,886.18	

# Ageing of trade receivables as at March 31, 2021

	Current but not	5 51 17					
Particulars	due	Less than		1-2 years	2-3 years	More than	Total
		6 months	- 1 year			3 years	
Undisputed trade receivables - considered Good	1,075.94	224.99	53.75	83.41	11.09	6.97	1,456.15
Undisputed trade receivables – credit impaired	0.61	1.00	21.52	33.76	11.09	612.54	680.52
Total	1,076.55	225.99	75.27	117.17	22.18	619.51	2,136.67
Less: Allowance for doubtful debts					(680.52)		
Total							1,456.15

		As at						
7(iii)	Other financial assets	March 31, 2022	March 31, 2021	March 31, 2022	March 31, 2021			
		Non-0	Current	Current				
a)	Security Deposits							
	Unsecured, considered good	17.49	17.13	5.53	11.76			
	Unsecured, considered doubtful	15.28	15.25	-	-			
	Less: Allowance for doubtful deposits	(15.28)	(15.25)	-	-			
		17.49	17.13	5.53	11.76			



# Notes to the Consolidated Financial Statements for the year ended March 31, 2022

		,		'			
			(Amount i	n Rs. Millions, unles	s otherwise stated)		
		As at					
		March 31, 2022 Mar	ch 31, 2021	March 31, 2022	March 31, 2021		
		Non-Currer	nt	Cur	rent		
b)	Contract assets - Unbilled Revenue						
	Unsecured, considered good (Refer note 16.1)	-	-	990.51	776.83		
	Unsecured, considered doubtful	-	-	91.31	48.03		
	Less: Provision for doubtful unbilled revenue	-	-	(91.31)	(48.03)		
		-	-	990.51	776.83		
c)	Interest receivable						
	Interest Accrued on bank and other deposits	0.69	0.05	109.39	237.12		
d)	Derivative asset (refer note 27 D)	-	-	16.20	26.34		
e)	Other receivables	-	-	641.01	1,061.87		
f)	Bank deposits						
	With remaining maturity of more than 12 months*	72.71	1.83	-	-		
	With remaining maturity of less than 12 months	-	-	880.63	386.61		
	Total	90.89	19.01	2,643.27	2,500.53		

Refer note 13(i)(A) for assets pledged.

\*Deposit of Rs. 20.01 Million (Previous year Rs. Nil) pledged as margin money with bank for issuance of bank guarantees.

# Ageing of unbilled revenue from transaction date as at March 31, 2022

Particulars	Less than 6 months	6 months - 1 year	1-2 years	2-3 years	More than 3 years	Total
Undisputed unbilled revenue - considered good	982.80	7.71	-	-	-	990.51
Undisputed unbilled revenue - credit impaired	-	-	0.30	1.83	89.18	91.31
Total	982.80	7.71	0.30	1.83	89.18	1,081.82
Less: Allowance for doubtful unbilled revenue						(91.31)
Total						990.51

### Ageing of unbilled revenue from transaction date as at March 31, 2021

Particulars	Less than 6	6 months - 1	1-2 years	2-3 years	More than	Total
	months	year			3 years	
Undisputed unbilled revenue - considered good	737.25	2.73	1.83	-	35.02	776.83
Undisputed unbilled revenue - credit impaired	-	-	-	-	48.03	48.03
Total	737.25	2.73	1.83	-	83.05	824.86
Less: Allowance for doubtful unbilled revenue						(48.03)
Total						776.83

		As	at
7(i∨)	Cash and cash equivalents	March 31, 2022	March 31, 2021
		Curr	ent
	Balance with banks		
	-Current Accounts	3,006.51	1,718.70
	-Deposits with original maturity of less than 3 months*	59.77	38.00
	Cheques and drafts on hand	-	0.86
	Cash on hand	0.46	0.18
		3,066.74	1,757.74

\*Short term Deposits are made with banks for varying periods of up to three months depending on the immediate cash requirements of the Group and to earn interest at the respective short term deposit rates.

		As	at
7(v)	Bank balances other than above	March 31, 2022	March 31, 2021
		Curi	rent
	Bank deposits		
	-With original maturity of more than 3 months and upto 12 months*	1,270.65	3,222.13
	Dividend Accounts	10.43	10.86
		1,281.08	3,232.99

\*Deposit of Rs. 3.38 Million (Previous year Rs. 2.24 Million) pledged as margin money with bank for issuance of bank guarantees. Deposits are made with banks for varying periods, depending on the immediate cash requirements of the Group and to earn interest at the respective term deposit rates.



# Notes to the Consolidated Financial Statements for the year ended March 31, 2022

(Amount in Rs. Millions, unless otherwise stated)

# 8 Tax Assets (Net)

# 8(i) Deferred Tax Assets/ Liabilities

Destinution	As	at
Particulars	March 31, 2022	March 31, 2021
Deferred Tax Assets		
The balance comprises temporary differences attributable to:		
Provisions	44.15	54.00
Tax impact of difference between carrying amount of Property, plant and equipments and Intangible assets in the financial statements and as per Income Tax	67.36	83.58
Difference between carrying value of Right of use of assets and lease liabilities as per Ind AS 116 in the financial statements and as per the Income Tax	2.11	4.80
Provision for gratuity and compensated absences	87.15	61.50
Carry forward losses [refer footnote (c) ]	209.16	29.39
Allowance for doubtful debts and advances	83.84	89.27
Others	2.58	3.92
Total deferred tax assets	496.35	326.46
Deferred Tax Liabilities		
Unrealised gain on Investment marked to market	(203.54)	(174.92)
Others	(0.01)	0.75
Total deferred tax liabilities	(203.55)	(174.17)
Net deferred tax assets	292.80	152.29
Deferred tax assets recognised in Consolidated Balance Sheet	308.18	165.21
Deferred tax liabilities recognised in Consolidated Balance Sheet	(15.38)	(12.92)

(a) Deferred tax assets and Liabilities are being offset as they relate to taxes on income levied by the same governing taxation laws.

(b) Deferred tax asset on brought forward losses has been recognised to the extent of availability of probable future taxable income to set off the losses.

(c) Based on the expected return on investments as per future business plan, the Holding Company has recognised Deferred Tax Asset of Rs. 179.51 Million on long term capital losses on cancellation of shares of NYJL (refer notes 23(b) and 40).

### Movement in Deferred Tax Assets/ (Liabilities)

Movement in deferred tax assets / (liabilities) (net)	Property, Plant and Equipments and Intangible Assets	Provision for Gratuity and Compensated Absence	Provisions	Others	Minimum Alternate Tax (MAT)	Right-of-use assets/ Lease Liabilities	Total
As at April 1, 2020	89.50	39.38	189.23	(62.66)	31.29	5.54	292.28
(charged)/credited:							
- to profit or loss	(5.92)	8.88	(42.06)	(81.92)	-	(0.74)	(121.76)
- to other comprehensive income	-	13.24	-	-	-	-	13.24
- Utilisation of MAT/ Exchange differences	-	-	-	(0.18)	(31.29)	-	(31.47)
As at March 31, 2021	83.58	61.50	147.17	(144.76)	-	4.80	152.29
Acquired through business combination (refer note 39)	3.46	3.57	-	-	-	-	7.03
(charged)/credited:							
- to profit or loss	(18.44)	5.19	(13.81)	133.54	-	(2.72)	103.76
- to other comprehensive income	-	16.95	-	-	-		16.95
- Exchange differences	(1.24)	(0.06)	(0.01)	14.05	-	0.03	12.77
As at March 31, 2022	67.36	87.15	133.35	2.83	-	2.11	292.80

Note :

a) Deferred tax assets and liabilities have been determined by applying the income tax rates of respective countries. Deferred tax assets and liabilities in relation to taxes payable under different tax jurisdictions have not been offset in consolidated financial statements.

As at

### 8(ii) Income Tax Assets/ (Liabilities)(net)

Tours as a subscript la	March 31, 2022 M	arch 31, 2021	March 31, 2022	March 31, 2021	
Taxes recoverable	Non-Curi	rent	Current		
Advance Income Tax	798.38	2,042.29	191.22	52.34	
Less : Provision for Income Tax	(344.63)	(1,555.67)	(400.97)	(206.37)	
	453.75	486.62	(209.75)	(154.03)	



46.38

46.38

28.58

# Notes to the Consolidated Financial Statements for the year ended March 31, 2022

	(Amount in Rs. Millions, unless otherwise state							
9	Other assets		As	s at				
		March 31, 2022	March 31, 2021	March 31, 2022	1 31, 2022       March 31, 2021         Current       -         -       -         212.01       125.56         0.89       1.85         (0.89)       (1.85         212.01       125.56         68.90       27.66         68.90       27.66			
		Non-C	urrent	Cur	rent			
i)	Capital Advances							
	Unsecured, considered good	59.86	-	-	-			
		59.86	-	-	-			
ii)	Advances recoverable in cash or in kind							
	Unsecured, considered good	1.72	0.25	212.01	125.56			
	Unsecured, considered doubtful	62.53	102.26	0.89	1.85			
	Less: Allowance for doubtful advances	(62.53)	(102.26)	(0.89)	(1.85)			
		1.72	0.25	212.01	125.56			
iii)	Balances with Government Authorities (net)	-	-	68.90	27.60			
		-	-	68.90	27.60			
		61.58	0.25	280.91	153.16			
	Refer note 13(i)(A) for assets pledged.							
				As	at			
10	Inventories (Valued at lower of cost or net realisab	ole value)		March 31, 2022	March 31, 2021			
	As at the end of the year							
	Stock-in-trade			00 (0	17.00			
	Education and Training Material*			20.60	17.80 17.80			
				20.60	17.80			

# As at the beginning of the year

Stock-in-trade	
Education and Training Material*	17.80
	17.80
(Increase)/ Decrease in Inventories	(2.80)

\* Net of provision for non-moving inventories of Rs. 27.92 Million (Previous year - Rs. 26.60 Million).

# 11 Share capital

# a) Authorised Share Capital

Particulars	Equity Shares each	of Rs. 2	Redeemable Preference Shares of Rs. 100 each		Cumulative Redeemable Preference Shares of Rs. 1 each	
	Number of	A	Number of	A	Number of	Amount
	Shares	Amount	Shares	Amount	Shares	Amount
As at April 1, 2020	411,000,000	822.00	2,500,000	250.00	350,000,000	350.00
Addition during the year	-	-	-	-	-	-
As at March 31, 2021	411,000,000	822.00	2,500,000	250.00	350,000,000	350.00
Addition during the year	-	-	-	-	-	-
As at March 31, 2022	411,000,000	822.00	2,500,000	250.00	350,000,000	350.00

# b) Movement in Equity Share Capital

	Equity	Shares
Subscribed and paid up share capital	Number of	A
	Shares	Amount
As at April 1, 2020*	141,508,401	283.03
Issued during the year (Refer note 25)	836,583	1.67
As at March 31, 2021	142,344,984	284.70
Issued during the year (Refer note 25)	1,397,263	2.79
Shares extinguished on buyback #	(9,875,000)	(19.75)
As at March 31, 2022	133,867,247	267.74

\* Paid up capital includes Rs. 0.01 Million originally paid up towards 6,000 forfeited shares.

NIIT Learning Systems Limited



Contd.

# Notes to the Consolidated Financial Statements for the year ended March 31, 2022

# (Amount in Rs. Millions, unless otherwise stated)

#During the year, the Holding Company has concluded the buyback of 9,875,000 equity shares at a price of Rs. 240 per equity share ("Buyback") as approved earlier by the Board of Directors on December 24, 2020. Buyback was completed on May 7, 2021 and the equity shares bought back were extinguished on May 11, 2021. Total outflow of Rs. 2,370 Million has been utilised from the share capital, securities premium account and retained earnings, in line with the requirement under the Companies Act 2013. Further tax on Buyback and Buyback related expenses amounting to Rs. 552.12 Million and Rs. 15.12 Million (Previous year : Rs. 16.57 Million) respectively have also been utilised from retained earnings. Additionally, Capital Redemption Reserve of Rs. 19.75 Million (equivalent to nominal value of the equity shares bought back) has been created out of retained earnings, in line with the requirement under the Companies Act 2013. Consequent to extinguishment of shares so bought back, the paid-up equity share capital has been reduced by Rs. 19.75 Million (Refer note 12).

# c) Terms/ rights attached to equity shares

The Company has only one class of equity shares having par value of Rs. 2 per share. Each holder of equity shares is entitled to one vote per share. The Company declares and pays dividends in Indian rupees. The dividend proposed by the Board of Directors, if any, is subject to the approval of the shareholders in the ensuing Annual General Meeting.

In the event of liquidation of the Company, the holders of equity shares will be entitled to receive remaining assets of the Company, after distribution of all preferential amounts. The distribution will be in proportion to the number of equity shares held by the shareholders.

# d) Shares reserved for issue under options

Information relating to Employee Stock Option Plan, including details of options issued, granted, exercised and lapsed during the financial year and options outstanding at the end of the reporting period/ year, is set out in Note 25.

# e) Details of Shareholders holding more than 5% shares in the Company

Particulars	March 3	1, 2022	March 31, 2021		
raniculars	No. of shares	% of holding	No. of shares	% of holding	
Rajendra Singh Pawar as Trustee of Pawar Family Trust	22,445,644	16.77%	23,280,989	16.36%	
Vijay Kumar Thadani as Trustee of Thadani Family Trust	22,994,229	17.18%	23,830,065	16.74%	
Nippon Life India Trustee Ltd - A/c Nippon India Small Cap Fund	10,139,961	7.57%	10,130,712	7.12%	
Massachusetts Institute of Technology	7,714,530	5.76%	8,820,000	6.20%	
Total	63,294,364	47.28%	66,061,766	46.42%	

# f) Other details of equity shares for a period of five years immediately preceding March 31, 2022

# Equity shares extinguished on buy-back

During the financial year 2019-20, the Company bought back 26,800,000 equity shares for an aggregate amount of Rs. 3,350 Million (excluding taxes, fees and expenses) at a price of Rs. 125 per equity share. The equity shares bought back were extinguished on December 23, 2019.

# Details of shares held by Promoter and Promoter Group

As at March 31, 2022

Particulars	No. of shares at the beginning of the year	Change during the year	No. of shares at the end of the year	% of Total Shares	% change during the year
Promoters					
Rajendra Singh Pawar	155,000	-	155,000	0.12%	0.00%
Vijay Kumar Thadani	155,000	-	155,000	0.12%	0.00%
Promoter Group					
Rajendra Singh Pawar as Trustee of Pawar Family Trust	23,280,989	(835,345)	22,445,644	16.77%	-3.59%
Vijay Kumar Thadani as Trustee of Thadani Family Trust	23,830,065	(835,836)	22,994,229	17.18%	-3.51%
Arvind Thakur	606,508	(39,679)	566,829	0.42%	-6.54%
Neeti Pawar and Rajendra Singh Pawar	427,326	-	427,326	0.32%	0.00%
Urvashi Pawar	56,250	-	56,250	0.04%	0.00%
Unnati Pawar	56,242	-	56,242	0.04%	0.00%
Udai Pawar	7,500	-	7,500	0.01%	0.00%



Contd..

(Amount in Rs. Millions, unless otherwise state					
Particulars	No. of shares at the beginning of the year	Change during the year	No. of shares at the end of the year	% of Total Shares	% change during the year
R S Pawar HUF	2,527	-	2,527	0.00%	0.00%
V K Thadani HUF	2,527	-	2,527	0.00%	0.00%
Renu Kanwar and Vandana Katoch	2,339	-	2,339	0.00%	0.00%
Santosh Dogra	1,687	-	1,687	0.00%	0.00%
Renuka Vijay Thadani and Vijay Kumar Thadani	1,000	-	1,000	0.00%	0.00%
Kailash K Singh and Yogesh Singh	750	-	750	0.00%	0.00%
Janki Jamwal and Neeti Pawar	652	-	652	0.00%	0.00%
Janki Jamwal and Pramod Singh Jamwal	562	-	562	0.00%	0.00%
Janki Jamwal and Keerti Katoch	562	-	562	0.00%	0.00%
Rasina Uberoi	15,464	-	15,464	0.01%	0.00%
Rubika Vinod Chablani*	1,687	-	1,687	0.00%	0.00%

\*Mr.Vinod Chablani passed away on November 12, 2021 and shares were transmitted in the name of Second shareholder i.e. Rubika Vinod Chablani on January 7, 2022.

# As at March 31, 2021

Particulars	No. of shares at the beginning of the year	Change during the year	No. of shares at the end of the year	% of Total Shares	% change during the year
Promoters					
Rajendra Singh Pawar	155,000	-	155,000	0.11%	0.00%
Vijay Kumar Thadani	155,000	-	155,000	0.11%	0.00%
Promoter Group					
Rajendra Singh Pawar as Trustee of Pawar Family Trust	23,280,989	-	23,280,989	16.36%	0.00%
Vijay Kumar Thadani as Trustee of Thadani Family Trust	23,830,065	-	23,830,065	16.74%	0.00%
Arvind Thakur	606,508	-	606,508	0.43%	0.00%
Neeti Pawar and Rajendra Singh Pawar	427,326	-	427,326	0.30%	0.00%
Urvashi Pawar	56,250	-	56,250	0.04%	0.00%
Unnati Pawar	56,242	-	56,242	0.04%	0.00%
Udai Pawar	7,500	-	7,500	0.01%	0.00%
R S Pawar HUF	2,527	-	2,527	0.00%	0.00%
V K Thadani HUF	2,527	-	2,527	0.00%	0.00%
Renu Kanwar and Vandana Katoch	2,339	-	2,339	0.00%	0.00%
Santosh Dogra	1,687	-	1,687	0.00%	0.00%
Renuka Vijay Thadani and Vijay Kumar Thadani	1,000	-	1,000	0.00%	0.00%
Kailash K Singh and Yogesh Singh	750	-	750	0.00%	0.00%
Janki Jamwal and Neeti Pawar	652	-	652	0.00%	0.00%
Janki Jamwal and Pramod Singh Jamwal	562	-	562	0.00%	0.00%
Janki Jamwal and Keerti Katoch	562	-	562	0.00%	0.00%
Rasina Uberoi	15,464	-	15,464	0.01%	0.00%
Vinod Chablani and Rubika Vinod Chablani	1,687	-	1,687	0.00%	0.00%



American to De Additione conferences

Contd..

de la charte di

# Notes to the Consolidated Financial Statements for the year ended March 31, 2022

Other equity	As	As at		
Particulars	March 31, 2022	March 31, 2021		
Reserves and Surplus [refer note 12(i)]				
Capital Reserve	5,174.73	5,174.73		
Securities Premium	252.54	171.59		
Employees Stock Option Outstanding	264.28	150.90		
General Reserve	34.62	46.34		
Retained Earnings	8,660.52	10,163.57		
Capital Redemption Reserve	73.35	53.60		
	14,460.04	15,760.73		
Other Reserves [refer note 12(ii)]				
Hedging Reserve Account	8.29	9.61		
Foreign Currency Translation Reserve	416.67	349.19		
	424.96	358.80		
Total other equity	14,885.00	16,119.53		
	As at			

				u i	
12(i)	Reserves and surplus	March 31, 2022 March 31, 202		n 31, 2021	
a)	Capital Reserve (refer footnote i)				
	Opening Balance	5,174.73		5,174.73	
	Add: Increase / (decrease) during the year	-	5,174.73	-	5,174.73
b)	Securities Premium (refer footnote ii)		_		
	Opening Balance	171.59		104.41	
	Utilization against buyback of shares [Refer note 11(b)]	(67.18)		-	
	Additions during the year on account of exercise of ESOP's	105.72		48.77	
	Transferred from securities premium on ESOP exercised	42.41	252.54	18.41	171.59
c)	Employees Stock Option Outstanding		_		
	Opening Balance	150.90		134.60	
	Add/ (Less) :				
	Transferred to Retained earnings [Refer footnote (v)]	(2.36)		(5.98)	
	Transferred to securities premium on exercise of ESOP	(42.41)		(18.41)	
	Share Based Payments (Refer note 25)	158.15	264.28	40.69	150.90
d)	General Reserve (Refer footnote iii)		_		
	Opening Balance	46.34		46.34	
	Add/ (Less) :				
	Transferred to Retained Earnings	(11.72)	34.62	-	46.34
e)	Retained Earnings		_		
	Opening Balance	10,163.57		9,060.86	
	Current year profit attributable to Shareholders	2,261.96		1,430.24	
	Less: Appropriations				
	Dividend [refer note 31]	(734.39)		(283.33)	
	Other Comprehensive Loss	(49.97)		(33.61)	
	Utilization against buyback of shares [Refer note 11(b)]	(2,283.07)		-	
	Transferred to Capital Redemption Reserve [Refer note 11(b)]	(19.75)		-	
	Transferred from ESOP Reserve	2.36		5.98	
	Transferred from General Reserve	11.72		-	
	Buyback expenses (net of tax) including tax on buyback	(564.64)		(16.57)	
	Fair valuation impact on Future Acquisition Liability (Refer note 39)	(127.27)	8,660.52		10,163.57
f)	Capital Redemption Reserve (refer footnote iv)		_		
	Opening Balance	53.60		53.60	
	Add : Transferred from Retained Earnings [Refer note 11(b)]	19.75	73.35 _	-	53.60
	Total Reserves and Surplus		14,460.04		15,760.73

### Footnote:

(i) Capital reserve represents the reserve created on Amalgamation and Business Combinations.

(ii) The amount represents the additional amount shareholders paid for their issued shares that was in excess of the par value of those shares. The same can be utilised for the items specified under section 52 of Companies Act, 2013.

(iii) General Reserve represents requirement to transfer specific sum to General Reserve as per the local laws of the jurisdiction.

(iv) As per Companies Act, 2013, capital redemption reserve is created when company purchases its own shares out of free reserves or security premium. A sum equal to the nominal value of shares so purchased is transferred to capital redemption reserve. The reserve can be utilised in accordance with the provisions of Section 69 of Companies Act, 2013.

(v) The Group has transferred employee stock option outstanding of Rs. 2.36 Million (Previous year Rs.5.98 Million) to retained earnings on account of lapse of vested options.



# Notes to the Consolidated Financial Statements for the year ended March 31, 2022

(Amount in Rs. Millions, unless otherwise stated)

As at

March 21 2021 March 21 2022 March 21 2021

		(			
			As a	t	
12(ii)	2(ii) Other reserves		31, 2022	March	31, 2021
a)	Hedging Reserve Account (Cash flow Hedge) [refer footnote i]				
	Opening Balance	9.61		(25.96)	
	Impact of restatement of derivative on Term Loan	4.05		14.47	
	Impact of restatement of interest	(0.14)		(0.26)	
	Movement in Derivative Instrument Fair Value Asset/ (Liability)	(3.77)		(10.34)	
	Impact of restatement of derivative on Receivables	(1.46)	8.29	31.70	9.61
b)	Foreign Currency Translation Reserve (refer footnote ii)				
	Opening Balance	349.19		375.93	
	Add : Increase/(Decrease) during the year on translation of balances	67.48	416.67	(26.74)	349.19
	Total Other Reserves		424.96		358.80

### Footnote :

- (i) The group uses hedging instruments as part of its management of foreign currency risk associated with its highly probable forecasted transactions, i.e., revenue, as described in Note 27. The group uses Foreign Currency Forward Contracts which are designated as Cash Flow Hedges for hedging foreign currency risk. To the extent these hedges are effective, the change in fair value of the hedging instrument is recognised in the Cash Flow Hedging Reserve. Amount recognised in the Cash Flow Hedging Reserve is reclassified to Consolidated Profit or Loss when the hedged item effects profit and loss, i.e., Revenue.
- Exchange differences arising on translation of the foreign operations are recognised in other comprehensive income as described in accounting policy and accumulated in a separate reserve within equity.

### 13 Financial liabilities

1:1

### Borrowings March 31, 2022

(1)	Borrowings	March 31, 2022	March 31, 2021	March 31, 2022 Md	rch 31, 2021
		Non-C	urrent	Current Mat	urities
A)	Secured				
	Term Loans from Banks:				
	Foreign Currency Term Loans#	-	46.45	48.52	163.14
	Sub Total (A)	-	46.45	48.52	163.14
B)	Unsecured				
	Deferred payment liabilities	5.31	30.70	36.71	39.36
	Sub Total (B)	5.31	30.70	36.71	39.36
	Total (A+B)	5.31	77.15	85.23	202.50

### #Details of interest rate security given against Loans

- The Holding Company had availed foreign currency loan of USD 2.89 Million equivalent to Rs. 200 Million which was fully hedged by converting it from the floating rate in USD 3 Month LIBOR with spread of 135 bps into fixed rate Rupee loan through a currency swap at a spot reference (USD INR) exchange rate of USD 1 = INR 68.98, through full maturity of the loan. The said loan was secured by way of whole of the Company's tangible and intangible, moveable fixed assets, both present and future, land and building of the Company at Sector-34, Gurugram. The rate of interest on fully hedged equivalent loan amount was fixed at 9.25% p.a. for the tenure of the loan. During the year the Holding Company had repaid foreign currency term loan amounting to USD 0.96 Million equivalent to Rs. 66.67 Million (Amount Outstanding at March 31, 2022 is Nil).
- ii) ICICI Bank Canada has sanctioned a Term Ioan facility for CAD 4.00 Million & Revolving credit facility of CAD 1.00 Million at floating rate of 3 Month CDOR with spread of 100 bps through full maturity of the Ioan to NIIT Learning Solutions (Canada) Limited, first level step down subsidiary of NIIT Limited. The said credit facility's are secured by Corporate Guarantee from NIIT Limited of CAD 5.00 Million & secured by way of first & exclusive charge over all the fixed assets and current assets (including brands, patents, intangibles, investments in group companies) of the NIIT Learning Solutions (Canada) Limited (both present and future). The current outstanding as on March 31, 2022 for Term Loan is CAD 0.80 Million (Previous year CAD 2.40 Million) and Revolving credit facility is Nil.

In addition, ICICI Bank Canada has sanctioned Letter of Credit Facility of CAD 3.00 Million to NIIT Learning Solutions (Canada) Limited, current outstanding is Nil (Previous year Nil)

### Terms of repayment

Term Loan for CAD 4.00 Million (Outstanding as at March 31, 2022 CAD 0.80 Million, Previous year : CAD 2.40 Million ) is repayable as follows:

Repayment Dates	% of Term loan facility
September 30, 2022	10%
June 30, 2022	10%
March 31, 2022	10%
December 31, 2021	10%
September 30, 2021	10%
June 30, 2021	10%



Contd..

(Amount in Rs	. Millions, unless	s otherwise stated)
---------------	--------------------	---------------------

As at

	As at
13(ii) Trade payables	March 31, 2022 March 31, 2021
	Current
Trade payables*	1,251.37 911.22
	1,251.37 911.22

\*Includes dues of micro enterprises and small enterprises amounting to Rs. 33.56 Million (Previous year Rs. 8.13 Million). Trade payables are non-interest bearing and are normally settled on 45 day terms.

# Ageing of trade payables as at March 31, 2022

Particulars	Outstanding for following periods from due date of payment					Total
	Not due	Less than 1 year	1-2 Years	2-3 Years	More than 3 Years	
Undisputed outstanding dues of micro enterprises and small enterprises	33.56	-	-	-	-	33.56
Undisputed outstanding dues of creditors other than micro enterprises and small enterprises	166.43	140.89	10.41	0.81	46.14	364.68
Sub Total	199.99	140.89	10.41	0.81	46.14	398.24
Unbilled dues						853.13
Total						1,251.37

### Ageing of trade payables as at March 31, 2021

Particulars	Outstanding for following periods from due date of payment					Total
	Not due	Less than 1 year	1-2 Years	2-3 Years	More than 3 Years	
Undisputed outstanding dues of micro enterprises and small enterprises	7.99	0.14	-	-	-	8.13
Undisputed outstanding dues of creditors other than micro enterprises and small enterprises	30.34	157.12	5.89	2.16	46.10	241.61
Sub Total	38.33	157.26	5.89	2.16	46.10	249.74
Unbilled dues						661.48
Total						911.22

	As at						
13(iii) Other financial liabilities	March 31, 2022	March 31, 2021	March 31, 2022	March 31, 2021			
	Non-	current	Cur	rent			
Interest accrued but not due on borrowings	-	-	0.03	0.50			
Unpaid dividends *	-	-	10.43	10.86			
Security Deposits	0.52	0.52	-	-			
Future Acquisition Liability (Refer note 39)	182.46	-	329.48	-			
Other Payables **	-	-	1,729.73	1,742.19			
·	182.98	0.52	2.069.67	1.753.55			

\* There are no amounts due for transfer to the Investor Protection Fund as at the year end.

\*\* Includes capital creditors, payable to employees and payable on account of Strategic sourcing.

# 14 Provisions

Provisions	March 31, 2022 Ma Current	,
Provision for Employee Benefits :		
-Provision for Gratuity (Refer note 24)	187.31	211.91
-Provision for Compensated Absences	186.26	156.31
Provision for indirect tax under litigation	44.57	44.57
	418.14	412.79
The Movement of provision towards indirect tax litigation is as below:-	-	

Particulars	As at	
articulars M	March 31, 2022	March 31, 2021
Opening balance	44.57	49.60
Written back during the year	-	(5.03)
Closing Balance	44.57	44.57



		(Amount in I	Rs. Millions, unless	otherwise stated)
		As	s at	
5 Other liabilities	March 31, 2022 March	n 31, 2021	March 31, 2022	March 31, 2021
	Non-current	ł	Curr	ent
Contract Liabilities (Refer note 16.1)				
Deferred Revenue	0.79	1.17	801.52	719.06
Advances from Customers	-	-	350.89	227.45
Payable to Government Authorities (net)	-	-	112.68	89.76
Statutory Dues*	-	-	225.60	221.44
	0.79	1.17	1,490.69	1,257.71

\*Statutory dues mainly includes withholding taxes and contribution to provident fund etc.

		Year e	nded
16	Revenue from operations	March 31, 2022	March 31, 2021
	Sale of products : Courseware	72.25	90.08
	Sale of Services	13,722.08	9,521.02
	Less : Discounts & Rebates	(19.52)	(14.32)
		13,774.81	9,596.78
16.1	Disclosure under Ind AS - 115 (Revenue from contracts with customers)		
a.	Disaggregated revenue information		
	Type of Services		
	Sale of Courseware and Training Material	72.25	90.08
	Sale of Services	13,702.56	9,506.70
		13,774.81	9,596.78
	Timing of revenue recognition		
	Goods (Courseware, Training Material) transferred at a point in time	72.25	90.08
	Services transferred over time	13,702.56	9,506.70
		13,774.81	9,596.78
b.	Contract Balances		
	Trade Receivables [refer note 7(ii)]	1,886.18	1,456.15
	Contract Assets [refer note 7(iii)]	990.51	776.83
	Contract Liabilities (refer note 15)	(1,153.20)	(947.68)
	Trade receivables are non-interest bearing and are generally on terms of 30 - 90 days	A sum of Rs (11.41) M	illion (Previous year

Trade receivables are non-interest bearing and are generally on terms of 30 - 90 days. A sum of Rs. (11.41) Million (Previous year Rs. 31.64 Million) is recognised as allowance for doubtful debts (net of reversal) on trade receivables during the year.

Unbilled revenues are billed in a terms of 30 - 90 days. A sum of Rs. 43.28 Million (Previous year Rs. 19.87 Million) is recognised as provision for expected credit losses on unbilled revenue during the year.

The Group classifies the right to consideration in exchange for deliverables as either a receivable or as unbilled revenue.

A receivables is right to consideration that is unconditional upon passage of time.

Revenue for ongoing services at the reporting date yet to be invoiced is recorded as unbilled revenue.

# c. Reconciliation of revenue recognised in the consolidated statement of profit and loss with the contracted price

	Year e	nded
	March 31, 2022	March 31, 2021
Revenue as per contracted price	13,794.33	9,611.10
Adjustments		
Discount	(19.52)	(14.32)
	13,774.81	9,596.78

# d. Performance obligation and remaining performance obligation

The remaining performance obligation disclosure provides the aggregate amount of the transaction price yet to be recognised as at the end of the reporting period and an explanation as to when the Group expects to recognize these amounts in revenue. As on March 31, 2022, there were no remaining performance obligation as the same is satisfied upon delivery of goods/services.



Contd.. (Amount in Rs. Millions, unless otherwise stated)

		Year e	nded
17	Other income	March 31, 2022	March 31, 2021
	Interest Income		
	- Deposits with Banks & others	182.68	337.36
	- Unwinding of Interest on Security Deposit	1.01	1.86
	- Others	17.60	34.39
	Net gain on Investment carried at fair value through profit and loss	260.15	468.70
	Provision / Other Liabilities written back	2.06	1.11
	Gain on Disposal of Property, Plant and Equipment and Intangible assets (net)	0.67	11.62
	Gain on Termination of Lease Assets (net)	12.00	3.42
	Gain on foreign currency translation and transaction (Net)	12.23	3.38
	Rent concession	1.43	-
	Provision for Doubtful debts written back	11.50	-
	Other non-operating income	15.78	40.41
		517.11	902.25
		Year	ended
18	Employee benefits expenses#	March 31, 2022	March 31, 2021
	Selara Marana and Berry	4 0 4 1 5 0	E 0 E 4 1 2

8	Employee benefits expenses#	March 31, 2022	March 31, 2021
	Salary, Wages and Bonus	6,261.50	5,054.13
	Contribution to Provident and Other Funds* (refer note 24)	391.71	274.07
	Share Based Payments (refer note 25)	158.13	40.56
	Staff Welfare Expenses	96.78	52.17
		6,908.12	5,420.93

# Net of Rs. 64.02 Million (Previous year Rs. 87.72 Million) capitalised in intangible assets [refer note 5(i)].

\*There are numerous interpretative issues relating to the Supreme Court (SC) judgement on Provident fund dated February 28, 2019. As a matter of caution, the company has implemented the provisions on a prospective basis from the date of the SC order. The Company will assess its position, on receiving further clarity on the subject.

	Year e	nded
19 Finance costs	March 31, 2022	March 31, 2021
Interest Expense	6.28	30.67
Interest on Lease Liabilities [refer note 6(ii)]	14.15	28.88
Other Borrowing Costs	0.27	0.24
	20.70	59.79

	Year e	ended
20 Other expenses*	March 31, 2022	March 31, 2021
Equipment Hiring [refer note 6(i)]	70.73	40.38
Software Subscriptions	54.01	-
Royalties	82.95	4.28
Freight and Cartage	6.50	9.01
Rent [refer note 6(i)]	48.73	53.69
Rates and Taxes	24.26	12.11
Power & Fuel	24.79	28.42
Communication	66.78	75.19
Legal and Professional	361.35	273.87
Travelling and Conveyance	53.82	29.27
Allowance/ Write off of Doubtful Debts [refer note 27 (A)]	0.09	28.19
Allowance for Doubtful Advances		2.23
Allowance for Doubtful Unbilled Revenue [refer note 27 (A)]	-	4.67
Insurance	36.15	25.35
Repairs and Maintenance		
- Plant and Machinery	17.11	21.18
- Buildings	5.74	2.19
- Others	22.90	31.56
Consumables	25.44	41.09
Security and Administration Services	11.68	16.77
Bank Charges	28.69	27.23
Marketing & Advertising Expenses	425.41	153.06
Sales Commission	2.83	3.61
Donation	-	10.20
Expenditure towards Corporate Social Responsibility (CSR) activities (refer note 21)	5.80	3.10
Subscription and Membership	55.94	37.63
Sundry Expenses	19.30	18.89
	1,451.00	953.17

\* Net of Rs. 7.74 Million (Previous year Rs. 3.45 Million) capitalised in intangible assets (refer note 5(i)).



# Notes to the Consolidated Financial Statements for the year ended March 31, 2022

		(Amount in Rs. Millions, u	Inless otherwise stated)
		Year e	nded
21	Corporate social responsibility expenditure	March 31, 2022	March 31, 2021
a)	Gross amount required to be spent by the Company during the year	5.60	3.03
b)	Amount approved by the board to be spent during the year	5.80	3.10
c)	Amount spent during the year:		
	-Construction/acquisition of any asset	-	-
	-On purposes other than above	5.80	3.10
d)	Details of related party transactions in relation to CSR expenditure		
	-Contribution to NIIT Institute of Information Technology	5.70	3.03
e)	The amount of shortfall at the end of the year out of the amount required to be spent by the Group during the year	-	-
f)	Total of previous years shortfall		
g)	Reason for above shortfall	-	
h)	Nature of CSR activities:	Educ (Grant of Scholarship to	

(Grant of Scholarship to meritorious students at NIIT University during the financial year 2021-22 & 2020-21)

	Year	ended
Exceptional items	March 31, 2022	March 31, 2021
Income		
Gain on termination of leases (refer footnote i)	-	25.42
Lease discount received (refer footnote ii)	-	9.07
Reversal of Provision for amount receivable towards sale of investment in subsidiary (refer note iii	i) -	1.36
Expenses		
Compensation to vendors (refer footnote i)	-	(9.00)
Expenses against committed contracts and other related expenses (refer footnote i)	-	(28.77)
Provision for compensated absences due to change in law pursuant to COVID-19 (refer footnote iv)	-	(7.03)
Legal and professional cost towards acquisition (refer note 39)	(9.51)	-
Legal and professional cost towards scheme of arrangement (refer note 41(viii))	(19.79)	-
Expenses relating to issue of shares by subsidiary (refer note v)	-	(3.60)
Provision for doubtful recoverable in Government project (refer footnote vi)	-	(3.45)
Provision for amortisation of intangible assets (refer footnote vi)	-	(23.36)
Provision for Inventory (refer footnote vi)	-	(14.95)
	(29.30)	(54.31)

- Footnote :
- (i) During the previous year, the Group continued to accelerate transition from face to face learning to Digital in its Skills & Careers business. Based on student choices in the changed environment and considering viability of company operated education centres, the Company had decided to vacate some of its leased premises in India. Accordingly, net carrying amount of right of use assets, lease liabilities and security deposit in respect of such leased premises amounting to Rs. 25.42 Million had been reversed as exceptional income and the Company had also incurred additional expenses amounting to Rs. 28.77 Million for committed contracts, other related expenses and compensation to vendors amounting to Rs. 9.00 Million recognised as exceptional expenses.
- (ii) During the previous year, the Company had availed rent concessions of Rs. 9.07 Million from lessors on account of COVID-19 and recorded the same as exceptional income in the statement of profit and loss consequent to amendment in Ind AS 116 "Leases".
- (iii) In the financial year 2018-19, the Group had made a provision for amount receivable towards sale of investment in subsidiary amounting to Rs. 6.99 Million. During the previous year an amount of Rs. 1.36 Million has been reversed on account of realization of receivable from the buyer.
- (iv) During the previous year, the Group had created provision for compensated absences amounting to Rs. 7.03 Million due to change in law pursuant to COVID-19.
- (v) Expenses on issue of share capital by a wholly owned subsidiary, NIIT Learning Systems Limited (NLSL) [Formerly known as Mindchampion Learning Systems Limited].
- (vi) During the previous year, the Group had assessed the possible effects that may result from COVID-19 on the carrying value of assets and created an additional provision for doubtful debts, inventories and intangible assets in NLSL.



Year ended

Contd..

# Notes to the Consolidated Financial Statements for the year ended March 31, 2022

	(Amount in	Rs. Millions, unless	otherwise stated)
23	Tax expense	Year ended	
	Particulars	March 31, 2022	March 31, 2021
	Current tax		
	Current tax on profits for the year	608.82	223.54
	Adjustments for tax relating to earlier years	16.19	(52.83)
	Foreign tax paid for branches (FTC)	(3.66)	44.25
	Total current tax	621.35	214.96
	Deferred tax		
	(Increase) / Decrease in deferred tax assets	(103.76)	121.76
	Total deferred tax (credit) / charge	(103.76)	121.76
	Total tax expense	517.59	336.72

(b) Reconciliation of tax expense and the accounting profit multiplied by India's tax rate:

redr	ended
March 31, 2022	March 31, 2021
2,855.31	1,804.61
718.68	454.22
1.43	0.78
(33.51)	(129.09)
16.19	(52.83)
(3.66)	44.25
41.47	-
-	(7.87)
- n	19.65
(20.37)	-
(179.51)	-
(26.52)	-
3.33	8.95
0.06	(1.34)
517.59	336.72
	March 31, 2022 2,855.31 718.68 1.43 (33.51) 16.19 (3.66) 41.47 (20.37) (179.51) (26.52) 3.33 0.06

# 24 Employee benefits

# A) Defined Contribution Plans

The Group makes contribution towards Provident Fund (other than NIIT Limited and certain other domestic subsidiaries), Superannuation Fund and Pension Scheme to the defined contribution plans for eligible employees.

The Group has charged the following costs in Contribution to Provident and Other Funds in the Consolidated Statement of Profit and Loss:-

Pa	rtic	ulars	

	March 31, 2022	March 31, 2021
Employers' Contribution to Provident Fund & Other Fund	103.16	90.97
Employers' Contribution to Superannuation Fund	18.44	13.27
Employers' Contribution to Employees Pension Scheme	168.22	92.51
Employers' Contribution to Employee National Pension System	2.95	1.91
Total	292.77	198.66

The Group has charged the following costs in Contribution to Other Funds in the Consolidated Statement of Profit and Loss for Key Management Personnel:

Particulars	Year ended	b	
	March 31, 2022 March 31, 20	21	
Employers' Contribution to Provident Fund	3.12 1.	.10	
Employers' Contribution to Superannuation Fund	2.28 0.	.45	
Employers' Contribution to Employees Pension Scheme	0.03 0.	.04	
Total	5.43 1.	59	
Total	5.431.	59	



(Amount in Rs. Millions, unless otherwise stated)

Contd..

# Notes to the Consolidated Financial Statements for the year ended March 31, 2022

### B) Defined Benefit Plans

### I. Provident Fund

The Group makes contribution to the "NIIT LIMITED EMPLOYEES' PROVIDENT FUND TRUST" ("the Trust") [for NIIT Limited and certain other domestic subsidiaries]. The Group contributed Rs. 55.26 Million (Previous year Rs. 40.11 Million) including Rs. 3.12 Million (Previous year Rs. 1.10 Million) in respect of Key Management personnel during the year to the Trust.

The Group has an obligation to make good the shortfall, if any, between the return from the investments of the Trust and the notified interest rate. The Group's obligation in this regard is actuarially determined and provided for if the circumstances indicate that the Trust may not be able to generate adequate returns to cover the interest rates notified by the Government.

The guidance on implementing Ind AS 19 Employee Benefits, issued by Accounting Standards Board (ASB) of The Institute of Chartered Accountants of India, states that benefits involving employer established provident fund trust, which require interest shortfall to be compensated by the employer is required to be considered as Defined Benefits Plans. The actuary has provided a valuation and based on the below mentioned assumptions, determined that there is no short fall as at March 31, 2022.

The details of fund and plan assets of the Trust as at March 31, 2022 (limited to the extent provided by the actuary):

(i)	Change in Defined Benefit Obligation	As	at	
	Particulars	March 31, 2022	March 31, 2021	
	Present Value of Defined Benefit Obligation as at the beginning of the year	1,449.64	1,237.95	
	Current service cost	54.45	39.71	
	Acquisition cost	53.52	21.39	
	Interest Cost	92.25	80.97	
	Benefit paid	(151.33)	(107.76	
	Employee Contribution	95.99	77.17	
	Actuarial loss on Obligations	1.54	100.21	
	Present Value of Defined Benefit Obligation as at the year end	1,596.06	1,449.64	
(ii)	Change in Fair Value of Assets	As	at	
	Particulars	March 31, 2022	March 31, 2021	
	Fair value of Plan Assets as at the beginning of the year	1,665.19	1,639.88	
	Benefit paid	(151.33)	(107.76	
	Employee Contribution	95.99	77.17	
	Acquisition Adjustment	53.52	21.39	
	Interest Income on Plan Assets	92.25	80.93	
	Return on plan assets greater/(lesser) than discount rate	6.66	(86.17	
	Employers' Contribution	54.45	39.7	
	Fair value of Plan Assets as at the year end	1,816.73	1,665.19	
(iii)	Estimated Net Asset/ (Liability) recognised in the Balance Sheet :	As	at	
	Particulars	March 31, 2022	March 31, 202	
	Present value of Defined Benefit Obligation	1,596.06	1,449.64	
	Fair Value of Plan Assets	1,816.73	1,665.19	
	Funded Status [Surplus/(Deficit)] with the trust	220.67	215.55	
	Net Asset/(Liability) recognised in the Balance Sheet	-		
(i∨)	Assumptions used in accounting for provident Fund:-	As	at	
	Particulars	March 31, 2022	March 31, 2021	
	Discount Rate (Per Annum)	6.75%	6.25%	
	EPFO Rate	8.10%	8.50%	
	Expected return of exempt fund	7.50%	7.60%	
v)	Investment details of Plan Assets:-	As	As at	
	Particulars	March 31, 2022	March 31, 2021	
	Government Securities	60.81%	52.54%	
	Debt Instruments	32.50%	40.019	
	Equities	1.06%	0.949	
	Short term Debt Instruments	5.63%	6.519	



(Amount in Rs. Millions, unless otherwise stated)

Contd..

		(Annound in Ks. Minions, unles:	s offici wise siuled
II.	Gratuity Fund - Funded / Non Funded		
Α.	Gratuity Non Funded	Year	ended
	Particulars	March 31, 2022	March 31, 202
i)	Change in Present value of Obligation:-		
	Present value of obligation as on the date of acquisition (refer note 39)	13.17	
	Interest cost	0.24	
	Current service cost	0.91	
	Benefits paid	(2.21)	
	Actuarial (gain)/ loss on obligations		
	Actuarial (gain)/ loss on financial assumption	(0.50)	
	Present value of obligation as at the year end	11.61	
B.	Gratuity Funded	Year	ended
	Particulars	March 31, 2022	March 31, 2021
i)	Change in Present value of Obligation:-		
	Present value of obligation as at beginning of the year	280.69	212.62
	Interest cost	16.67	13.2
	Current service cost	33.82	26.73
	Benefits paid	(28.01)	(18.66
	Actuarial (gain)/ loss on obligations		
	Actuarial (gain)/ loss on experience	7.60	25.30
	Actuarial (gain)/ loss on financial assumption	57.23	21.49
	Present value of obligation as at the year end	368.00	280.69
ii)	Change in fair value of plan assets:-	Year	ended
	Particulars	March 31, 2022	March 31, 2021
	Fair value of Plan Assets as at the beginning of the year	68.78	77.21
	Expected return on Plan Assets	8.00	4.59
	Contributions	146.12	5.70
	Benefits Paid	(28.01)	(18.66
	Return on plan assets greater / (lesser) than discount rate	(2.59)	(0.06
	Fair value of Plan Assets as at the year end	192.30	68.78

Fair value of Present value of Liability Plan Assets as obligation as at Amount of Asset/ (Liability) recognised in the Balance Sheet:recognised in iii) at the end of the end of the **Balance Sheet** the year year (187.31) As at March 31, 2022 192.30 379.61 As at March 31, 2021 68.78 280.69 (211.91)

# iv) Net Gratuity Cost recognised in Consolidated Statement of Profit and Loss:-

Particulars	Year ended	
	March 31, 2022	March 31, 2021
Current service cost	34.73	26.73
Net interest on net defined benefit liability / (asset)	8.91	8.62
Expense recognised in Consolidated Statement of Profit and Loss* (under contribution to provident and other funds)	43.64	35.35

\* Includes Rs. 0.04 Million (Previous year Rs. 0.05 Million) recognised in consolidated statement of profit and loss from discontinued operations.



nded March 31, 2022 Contd.. (Amount in Rs. Millions, unless otherwise stated)

# v) Gratuity Cost recognised through Other Comprehensive Income:-

Particulars	Year en	Year ended	
	March 31, 2022	March 31, 2021	
Actuarial (gain)/ loss - experience	7.60	25.30	
Actuarial (gain)/ loss - financial assumptions	56.73	21.49	
Return on plan assets (greater) / less than discount rate	2.59	0.06	
Expense recognised through other comprehensive income	66.92	46.85	

# vi) Assumptions used in accounting for gratuity plan:-

Particulars	March 31, 2022 March 31, 202
Discount Rate (Per Annum)	
RPS Consulting Private Limited (RPS)	6.67%
Entities other than RPS	6.75% 6.25
Future Salary Increase	
RPS	8.00%
	16% for next two years 12% for next tw
Entities other than RPS	and 10% thereafter years and 8
	thereafte
Expected Rate of return on plan assets	7.15% 7.05

Estimates of future salary increase considered in actuarial valuation, takes into account inflation, seniority, promotion and other relevant factors such as supply and demand in the employment market.

### vii) Investment details of Plan Assets:-

The plan assets are maintained with Life Insurance Corporation of India Gratuity Scheme. The details of investment maintained by Life Insurance Corporation are not available with the Group and have not been disclosed.

The expected return on plan assets is determined considering several applicable factors mainly the compensation of plan assets held, assessed risk of asset management, historical result of the return on plan assets.

### Sensitivity analysis

The sensitivity of the defined benefit obligation to changes in the weighted principal assumptions is:

	Impact on defined benefit obligation				
Particulars	Change in assumption	Increase in assumption	Decrease in assumption		
	March 31, 2022	March 31, 2022	March 31, 2022		
Discount rate	0.50%	(14.43)	15.45		
Salary growth rate	0.50%	14.53	(13.70)		
Withdrawal rate	5.00%	(26.52)	26.99		

	Impact on defined benefit obligation			
Particulars	Change in assumption Increase in assumption Decr		Decrease in assumption	
	March 31, 2021	March 31, 2021	March 31, 2021	
Discount rate	0.50%	(10.43)	11.14	
Salary growth rate	0.50%	10.50	(9.92)	
Withdrawal rate	5.00%	(12.04)	12.09	

The above sensitivity analysis are based on a change in an assumption while holding all other assumptions constant. In practice, this is unlikely to occur, and changes in some of the assumptions may be correlated. When calculating the sensitivity of the defined benefit obligation to significant actuarial assumptions the same method (present value of the defined benefit obligation calculated with the projected unit credit method at the end of the reporting period) has been applied for calculating the defined benefit liability recognised in the balance sheet.

# Risk exposure

Through its defined benefit plans, the Group is exposed to a number of risks, the most significant of which are market volatility, changes in inflation, changes in interest rates, rising longevity, changing economic environment, regulatory changes etc. The Group ensures that the investment positions are managed within an asset-liability matching framework that has been developed to achieve investments which are in line with the obligations under the employee benefit plans. Within this framework, the Group's asset-liability matching objective is to match assets to the obligations by investing in securities to match the benefit payments as they fall due.

The Group actively monitors how the duration and the expected yield of the investments are matching the expected cash outflows arising from employee benefit obligations. The Group has not changed the processes used to manage its risks from previous periods. Investments are well diversified, such that failure of any single investment should not have a material impact on the overall level of assets.



# Notes to the Consolidated Financial Statements for the year ended March 31, 2022

(Amount in Rs. Millions, unless otherwise stated)

### 25 Share Based Payments

### (a) Employee option plan

During the year 2005-06, the Company had established NIIT Employee Stock Option Plan 2005 "ESOP 2005" and the same was approved at the General Meeting of the Company held on May 18, 2005. The plan was set up so as to offer and grant, for the benefit of employees (excluding promoters) of the Company, who are eligible under "Securities and Exchange Board of India (SEBI) (Employee Stock Option Scheme and Employee Stock Purchase Scheme) Guidelines, 1999", options of the Company in one or more tranches, and on such terms and conditions as may be fixed or determined by the Board, in accordance with the provisions of law or guidelines issued by the relevant authorities in this regard.

As per the plan, each option is exercisable for one equity share of face value of Rs. 2 each (Rs. 10 each pre bonus and split) fully paid up on payment to the Company, at a price to be determined in accordance with ESOP 2005. ESOP information is given for the number of shares after sub-division and Bonus issue.

# i) Summary of options granted under plan:

	March 31	2022	March 31, 2021		
Particulars	Average exercise price per share option	Number of options	Average exercise price per share option	Number of options	
Opening balance	89.14	5,637,204	80.45	4,942,121	
Granted during the year	289.49	3,260,000	100.94	1,755,000	
Exercised during the year	77.66	1,397,263	60.30	836,583	
Forfeited/lapsed during the year	92.32	311,047	97.55	223,334	
Closing balance	182.09	7,188,894	89.14	5,637,204	
Vested and exercisable		2,778,894		3,180,496	

### ii) Share options outstanding at the end of year have following expiry date and exercise prices:

Grant	Vests	Grant date	Vesting	Evening data	Evoin data	Exercise	Share options outstanding	
Grant	Vests	Grant date	date	Expiry date	price	March 31, 2022	March 31, 2021	
Grant 9	Vest I	21-May-14	21-May-15	21-May-20	35.40	-	-	
	Vest II	21-May-14	21-May-16	21-May-21	35.40	-	83,300	
	Vest III	21-May-14	21-May-17	21-May-22	35.40	-	123,400	
Grant 10	Vest I	28-Aug-14	28-Aug-15	28-Aug-20	49.75	-	-	
	Vest II	28-Aug-14	28-Aug-16	28-Aug-21	49.75	-	-	
	Vest III	28-Aug-14	28-Aug-17	28-Aug-22	49.75	2	20,002	
Grant 12	Vest I	24-Jun-15	24-Jun-16	24-Jun-21	41.60	-	13,000	
	Vest II	24-Jun-15	24-Jun-17	24-Jun-22	41.60	45,000	155,000	
	Vest III	24-Jun-15	24-Jun-18	24-Jun-23	41.60	146,844	150,000	
Grant 13	Vest I	17-Jul-15	17-Jul-16	17-Jul-21	52.15	-	26,664	
	Vest II	17-Jul-15	17-Jul-17	17-Jul-22	52.15	33,336	75,334	
	Vest III	17-Jul-15	17-Jul-18	17-Jul-23	52.15	66,684	135,022	
Grant 16	Vest I	16-Jun-16	16-Jun-17	16-Jun-22	83.30	13,332	33,330	
	Vest II	16-Jun-16	16-Jun-18	16-Jun-23	83.30	13,332	39,996	
	Vest III	16-Jun-16	16-Jun-19	16-Jun-24	83.30	20,672	40,676	
Grant 17	Vest I	05-Feb-17	05-Feb-18	05-Feb-23	73.60	6,666	6,666	
	Vest II	05-Feb-17	05-Feb-19	05-Feb-24	73.60	6,666	6,666	
	Vest III	05-Feb-17	05-Feb-20	05-Feb-25	73.60	13,336	24,336	
Grant 18	Vest I	23-Jun-17	23-Jun-18	23-Jun-23	92.55	140,664	263,460	
	Vest II	23-Jun-17	23-Jun-19	23-Jun-24	92.55	207,330	316,660	
	Vest III	23-Jun-17	23-Jun-20	23-Jun-25	92.55	233,340	316,680	
Grant 19	Vest I	27-Jul-17	27-Jul-18	27-Jul-23	88.85	93,333	93,333	
	Vest II	27-Jul-17	27-Jul-19	27-Jul-24	88.85	93,333	93,333	
	Vest III	27-Jul-17	27-Jul-20	27-Jul-25	88.85	93,334	93,334	
Grant 20	Vest I	24-Oct-17	24-Oct-18	24-Oct-23	108.10	-	89,199	
	Vest II	24-Oct-17	24-Oct-19	24-Oct-24	108.10	-	89,999	
	Vest III	24-Oct-17	24-Oct-20	24-Oct-25	108.10	-	90,002	
Grant 21	Vest I	25-Jun-18	25-Jun-19	25-Jun-24	96.15	120,000	145,000	
	Vest II	25-Jun-18	25-Jun-20	25-Jun-25	96.15	140,000	165,000	
	Vest III	25-Jun-18	25-Jun-21	25-Jun-26	96.15	140,000	165,000	



# Notes to the Consolidated Financial Statements for the year ended March 31, 2022

(Amount in Rs. Millions, unless otherwise stated) Share options outstanding Vesting Exercise Grant Vests Grant date Expiry date date price March 31, 2022 March 31, 2021 Grant 22 19-Jul-18 19-Jul-19 19-Jul-24 82,324 117,754 Vest I 89.65 89.65 Vest II 19-Jul-18 19-Jul-20 19-Jul-25 100,000 166,650 Vest III 19-Jul-18 19-Jul-21 19-Jul-26 89.65 154,366 206,708 Grant 23 Vest I 23-Jan-19 23-Jan-20 23-Jan-25 93.65 16,700 Vest II 23-Jan-19 23-Jan-21 23-Jan-26 93.65 20,000 50,000 93.65 23-Jan-19 23-Jan-27 50,000 Vest III 23-Jan-22 50,000 Grant 24 Vest I 16-Jul-19 16-Jul-20 16-Jul-25 99.00 140,000 140,000 16-Jul-19 16-Jul-21 16-Jul-26 99.00 140,000 140,000 Vest II 16-Jul-19 16-Jul-22 16-Jul-27 99.00 140,000 140,000 Vest III Grant 25 Vest I 10-Jul-20 10-Jul-21 10-Jul-26 94.40 385,000 505,000 Vest II 10-Jul-20 10-Jul-22 10-Jul-27 94.40 425,000 505,000 10-Jul-20 10-Jul-23 10-Jul-28 94.40 Vest III 425,000 505,000 Grant 26 Vest I 28-Sep-20 28-Sep-21 28-Sep-26 127.65 55,000 55,000 Vest II 28-Sep-20 28-Sep-22 28-Sep-27 127.65 55,000 55,000 Vest III 28-Sep-20 28-Sep-23 28-Sep-28 127.65 55,000 55,000 Grant 27 Vest I 07-Dec-20 07-Dec-21 07-Dec-26 174.20 25,000 25,000 Vest II 07-Dec-20 07-Dec-22 07-Dec-27 174.20 25,000 25,000 07-Dec-20 07-Dec-23 07-Dec-28 174.20 25,000 25,000 Vest III Grant 28 Vest I 03-Jun-21 03-Jun-22 03-Jun-27 187.85 50,000 03-Jun-21 03-Jun-23 03-Jun-28 Vest II 187.85 50,000 03-Jun-29 Vest III 03-Jun-21 03-Jun-24 187.85 50,000 Grant 29 18-Jun-21 18-Jun-22 18-Jun-27 Vest I 264.25 356,666 Vest II 18-Jun-21 18-Jun-23 18-Jun-28 264.25 356,666 Vest III 18-Jun-21 18-Jun-24 18-Jun-29 264.25 356,668 Grant 30 23-Aug-21 23-Aug-22 23-Aug-27 Vest I 310.20 680,000 Vest II 23-Aug-21 23-Aug-23 23-Aug-28 310.20 680,000 Vest III 23-Aug-21 23-Aug-24 23-Aug-29 310.20 680,000

# iii) Fair value of options granted

The fair value at grant date is determined using the Black Scholes Model as per an independent valuer's report, having taken into consideration the market price being the latest available closing price prior to the date of the grant, exercise price being the price payable by the employees for exercising the option and other assumptions as annexed below:

Grant	Vests	Market price	Volatility	Average life	Risk less	Dividend	Fair value
		manitor price	,	of the option	interest rate	yield rate	
Grant 9	Vest I	35.40	39.04%	3.50	8.68%	3.96%	10.66
	Vest II	35.40	37.65%	4.50	8.73%	3.96%	11.45
	Vest III	35.40	48.22%	5.50	8.78%	3.96%	14.35
Grant 10	Vest I	49.75	40.75%	3.50	8.78%	3.96%	15.50
	Vest II	49.75	39.51%	4.50	8.73%	3.96%	16.61
	Vest III	49.75	46.99%	5.50	8.70%	3.96%	19.78
Grant 12	Vest I	41.60	42.73%	3.50	7.95%	3.50%	13.45
	Vest II	41.60	41.13%	4.50	7.93%	3.50%	14.38
	Vest III	41.60	39.89%	5.50	7.92%	3.50%	15.07
Grant 13	Vest I	52.15	43.53%	3.50	7.79%	3.50%	17.01
	Vest II	52.15	41.89%	4.50	7.86%	3.50%	18.21
	Vest III	52.15	40.55%	5.50	7.90%	3.50%	19.08
Grant 16	Vest I	83.30	48.89%	3.50	7.52%	3.01%	30.30
	Vest II	83.30	45.98%	4.50	7.52%	3.01%	31.88
	Vest III	83.30	44.05%	5.50	7.52%	3.01%	33.17
Grant 17	Vest I	73.60	48.75%	3.50	6.41%	3.01%	25.87
	Vest II	73.60	45.93%	4.50	6.41%	3.01%	27.13
	Vest III	73.60	44.36%	5.50	6.41%	3.01%	28.29
Grant 18	Vest I	92.55	47.76%	3.50	6.45%	2.35%	33.47
	Vest II	92.55	46.09%	4.50	6.45%	2.35%	36.08
	Vest III	92.55	43.93%	5.50	6.45%	2.35%	37.61



# Notes to the Consolidated Financial Statements for the year ended March 31, 2022

				(Amount in Rs. Millions, unless otherwise stat			
Grant	Vests	Market price	Volatility	Average life of the option	Risk less interest rate	Dividend yield rate	Fair value
Grant 19	Vest I	88.85	47.64%	3.50	6.45%	2.35%	32.06
	Vest II	88.85	45.78%	4.50	6.45%	2.35%	34.46
	Vest III	88.85	43.85%	5.50	6.45%	2.35%	35.05
Grant 20	Vest I	108.10	47.45%	3.50	6.80%	2.35%	39.30
	Vest II	108.10	46.90%	4.50	6.80%	2.35%	43.14
	Vest III	108.10	44.66%	5.50	6.80%	2.35%	44.96
Grant 21	Vest I	96.15	44.86%	3.50	7.80%	1.43%	36.79
	Vest II	96.15	47.55%	4.50	7.80%	1.43%	42.81
	Vest III	96.15	46.15%	5.50	7.80%	1.43%	45.76
Grant 22	Vest I	89.65	45.06%	3.50	7.77%	1.43%	34.37
	Vest II	89.65	47.63%	4.50	7.77%	1.43%	39.92
	Vest III	89.65	46.30%	5.50	7.77%	1.43%	42.71
Grant 23	Vest I	93.65	43.80%	3.50	7.53%	1.43%	34.98
	Vest II	93.65	45.29%	4.50	7.53%	1.43%	40.12
	Vest III	93.65	46.75%	5.50	7.53%	1.43%	44.53
Grant 24	Vest I	99.00	42.39%	3.50	6.53%	1.10%	35.79
	Vest II	99.00	44.87%	4.50	6.53%	1.10%	41.88
	Vest III	99.00	47.04%	5.50	6.53%	1.10%	47.12
Grant 25	Vest I	94.40	43.86%	3.50	5.82%	2.67%	30.65
	Vest II	94.40	42.96%	4.50	5.82%	2.67%	33.31
	Vest III	94.40	44.66%	5.50	5.82%	2.67%	36.83
Grant 26	Vest I	127.65	45.58%	3.50	6.00%	3.07%	41.84
	Vest II	127.65	43.43%	4.50	6.00%	3.07%	44.24
	Vest III	127.65	45.53%	5.50	6.00%	3.07%	49.02
Grant 27	Vest I	174.20	46.55%	3.50	5.92%	3.07%	57.92
	Vest II	174.20	44.09%	4.50	5.92%	3.07%	60.91
	Vest III	174.20	45.80%	5.50	5.92%	3.07%	66.99
Grant 28	Vest I	187.85	46.77%	3.50	6.01%	3.15%	62.53
	Vest II	187.85	45.32%	4.50	6.01%	3.15%	66.86
	Vest III	187.85	44.62%	5.50	6.01%	3.15%	70.55
Grant 29	Vest I	264.25	48.34%	3.50	6.01%	3.15%	90.34
	Vest II	264.25	46.57%	4.50	6.01%	3.15%	96.06
	Vest III	264.25	45.60%	5.50	6.01%	3.15%	100.87
Grant 30	Vest I	310.20	48.68%	3.50	6.23%	3.52%	104.83
	Vest II	310.20	47.25%	4.50	6.23%	3.52%	111.63
	Vest III	310.20	45.32%	5.50	6.23%	3.52%	114.89

# (b) Expense arising from share-based payment transactions

Particulars	March 31, 2022	March 31, 2021
Expenses charged to Consolidated Statement of Profit and Loss during the year based on fair value of options*	158.13	40.56

\*Excluding share based payment charged in discontinued operations in Consolidated Statement of Profit and Loss Rs 0.02 Million (Previous year Rs. 0.13 Million).



Contd..

(Amount in Rs. Millions, unless otherwise stated)

### 26. Fair value measurements

### (i) Fair value hierarchy

To provide indication about the reliability of the inputs used in determining fair value, the Group has classified its financial instruments into the three levels prescribed under the accounting standard explained below:

Level 1: Level 1 hierarchy includes financial instruments measured using quoted prices. This includes listed equity instruments, traded bonds and mutual funds that have quoted price. The fair value of all equity instruments (including bonds) which are traded in the stock exchanges is valued using the closing price as at the reporting period. The mutual funds are valued using the closing net asset value.

Level 2: The fair value of financial instruments that are not traded in an active market (for example foreign exchange forward contracts) is determined using valuation techniques which maximize the use of observable market data and rely as little as possible on entity-specific estimates. If all significant inputs required to fair value an instrument are observable, the instrument is included in level 2.

Level 3: If one or more of the significant inputs is not based on observable market data, the instrument is included in level 3. This is the case for unlisted equity securities, contingent consideration and indemnification asset included in level 3.

The Group's policy is to recognize transfers into and transfers out of fair value hierarchy levels at the end of reporting period.

### (ii) Valuation technique used to determine fair value

Specific valuation techniques used to value financial instruments include:

- The use of quoted market prices for similar instruments.

- The fair value of forward foreign exchange contracts is determined using Mark to Market Valuation by the respective bank at the balance sheet date.

- The fair value of the remaining financial instruments is determined using discounted cash flow analysis.

### Financial instruments by category

		March	31, 2022			March 3	31, 2021	
Particulars	FVTPL Level 1	FVTPL Level 2	FVOCI Level 2	Amortised cost	FVTPL Level 1	FVTPL Level 2	FVOCI Level 2	Amortised cost
Financial assets								
Investments	5,776.78	-	-	1,447.00	6,364.71	-	-	2,220.78
Trade receivables	-	-	-	1,886.18	-	-	-	1,456.15
Cash and cash equivalents	-	-	-	3,066.74	-	-	-	1,757.74
Bank balances other than above	-	-	-	1,281.08	-	-	-	3,232.99
Other Financial Assets	-	-	-	2,717.96	-	-	-	2,493.20
Derivative assets	-	7.91	8.29	-	-	12.82	13.52	-
Total financial assets	5,776.78	7.91	8.29	10,398.96	6,364.71	12.82	13.52	11,160.86
Financial liabilities								
Borrowings	-	-	-	90.54	-	-	-	279.65
Lease liabilities	-	-	-	161.72	-	-	-	300.19
Trade payables	-	-	-	1,251.37	-	-	-	911.22
Other Financial Liabilities	-	-	-	1,740.71	-	-	-	1,754.07
Total financial liabilities	-	-	-	3,244.34	-	-	-	3,245.13

Financial liability for future acquisition amounting to Rs. 511.94 Milion (Previous year Rs. Nil) has been measured through fair valuation by other equity (refer note 39).

As of March 31, 2022 and March 31, 2021, the fair value of cash and bank balances, trade receivables, other financial assets and liabilities, borrowings, trade payables approximate their carrying amount largely due to the nature of these instruments.

### 27 Financial risk management

The Group's principal financial liabilities, other than derivatives, comprise loans and borrowings, trade and other payables. The main purpose of these financial liabilities is to finance the Group's operations and to provide guarantees to support its operations. The Group's principal financial assets include trade and other receivables, cash and short-term deposits that derive directly from its operations.

The Group is exposed to market risk, credit risk and liquidity risk. The Group's senior management oversees the management of these risks. The Group's senior management is supported by a financial risk committee that advises on financial risks and the appropriate financial risk governance framework for the Group. The finance committee provides assurance to the Group's senior management that the Group's financial risk activities are governed by appropriate policies and procedures and that financial risks are identified, measured



# (Amount in Rs. Millions, unless otherwise stated)

and managed in accordance with the Group's policies and risk objectives. All derivative activities for risk management purposes are carried out by specialist teams that have the appropriate skills, experience and supervision. It is the Group's policy that no trading in derivatives for speculative purposes may be undertaken. The Board of Directors reviews and agrees policies for managing each of these risks, which are summarised below:

# (A) Credit risk

Credit risk refers to the risk of default on its obligation by the counter party resulting in a financial loss. The maximum exposure to the credit risk at the reporting date is primarily from trade receivables amounting to Rs. 1,886.18 Million and Rs. 1,456.15 Million as of March 31, 2022 and March 31, 2021 respectively and unbilled revenue amounting to Rs. 990.51 Million and Rs. 776.83 Million as of March 31, 2022 and March 31, 2021 respectively.

Trade receivables and unbilled revenue are typically unsecured and are derived from revenue earned through government customers and other corporate customers. The Group has used the expected credit loss model to assess the impairment loss or gain on trade receivables and unbilled revenue, and has provided it wherever appropriate. The following table gives the movement in allowance for expected credit loss for the year ended March 31, 2022:

# Reconciliation of loss allowance provision.

Particulars	Trade Receivables	Unbilled Revenue
Loss allowance as on April 01, 2020	1,228.78	28.16
Less: Bad Debts/ Unbilled Revenue written off	(579.90)	-
Add: Additional provisional created through exceptional items	3.45	-
Add: Provision for Expected credit loss*	28.19	19.87
Loss allowance as on March 31, 2021	680.52	48.03
Less: Bad Debts/ Unbilled Revenue written off	(58.66)	-
Add: (Reversal)/ Provision for Expected credit loss*	(11.41)	43.28
Loss allowance as on March 31, 2022	610.45	91.31

\*Provision (net of reversal) for expected credit loss in unbilled revenue and trade receivables includes Rs. 42.78 Million (Previous year Rs. 15.20 Million) recognised in consolidated statement of profit and loss in discontinued operations.

# (B) Liquidity risk

The Group's principal sources of liquidity are cash and cash equivalents and the cash flow that is generated from operations. The Group has outstanding borrowings as term loans and working capital limits from banks. The term loans are secured by a charge on the book debts and movable & immovable assets of the relevant entities. However, the Group believes that the working capital is sufficient to meet its current requirements. Accordingly, no liquidity risk is perceived.

# (i) Maturities of financial liabilities

The table below provides details regarding the contractual maturities of significant financial liabilities:

# Contractual maturities of financial liabilities

Particulars	Less than 1 year	Between 1 and 2 years	More than 2 years	Total
March 31, 2022 Borrowings	85.23	5.31	-	90.54
Trade payables Other financial liabilities	1,251.37 2,069.67	182.46	0.52	1,251.37 2,252.65
Lease liabilities	<u>32.98</u> <b>3,439.25</b>	35.83 223.60	92.91 93.43	161.72 3,756.28
March 31, 2021 Borrowings Trade payables	202.50 911.22	45.06	32.09	279.65 911.22
Other financial liabilities Lease liabilities	1,753.55	- 57.06	0.52 145.52	1,754.07
	2,964.88	102.12	178.13	3.245.13

# (C) Market risk

Market risk is the risk that the fair value of future cash flows of a financial instrument will fluctuate because of changes in market prices. Market risk comprises three types of risk: interest rate risk, currency risk and other price risk, such as equity price risk and commodity risk. Financial instruments affected by market risk include loans and borrowings, deposits, investments measured at FVTPL and derivative financial instruments.

# (i) Interest rate risk

Interest rate risk is the risk that the fair value or future cash flows of a financial instrument will fluctuate because of changes in market interest rates. The Group's interest rate risk arises primarily from the foreign currency term loan carrying at floating rate of interest. These obligations exposes the Group to cash flow interest rate risk. The Group has mitigated the interest rate risk on foreign currency term loan by converting it from floating rate to fixed rate through currency swap. Hence, there is no significant challenge of interest rate risk.



(Amount in Rs. Millions, unless otherwise stated)

Contd..

# Notes to the Consolidated Financial Statements for the year ended March 31, 2022

### (ii) Foreign currency risk

The Group operates internationally and is exposed to foreign exchange risk arising from foreign currency transactions, primarily with respect to the SGD, USD, EUR, NOK, GBP and AUD. Foreign exchange risk arises from future commercial transactions and recognised assets and liabilities denominated in a currency that is not the company's functional currency (Rs.). The Group evaluates its exchange rate exposure arising from these transactions and enters into foreign exchange forward contracts to hedge forecasted cash flows denominated in foreign currency and mitigate such exposure.

The Group's exposure to foreign currency risk at the end of the reporting period expressed in Rs., are as follows

	As	at
	March 31, 2022	March 31, 2021
Financial assets		
Trade receivables & Bank balances		
SGD	68.06	70.14
USD	194.15	134.46
EUR	402.90	224.85
NOK	13.83	4.56
GBP	61.48	64.32
AUD	30.05	42.91
Net exposure to foreign currency risk (assets)	770.47	541.24
Financial liabilities		
Trade payables		
SGD	12.24	0.87
USD	70.67	47.50
EUR	81.41	80.40
NOK	1.85	13.49
GBP	6.46	5.14
AUD	9.97	11.55
Net exposure to foreign currency risk (liabilities)	182.60	158.95

### Sensitivity

The sensitivity of profit or loss to changes in the exchange rates arises mainly from foreign currency denominated financial instruments.

Particulars	Impact on Profit year ended Ma		Impact on Profit year ended Ma	
raniculars	Gain/ (Loss) on Appreciation	Gain/ (Loss) on Depreciation	Gain/ (Loss) on Appreciation	Gain/ (Loss) on Depreciation
1% appreciation / depreciation in Indian Rupees against following foreign currencies*:				
SGD	0.56	(0.56)	0.69	(0.69)
USD	1.23	(1.23)	0.87	(0.87)
EUR	3.21	(3.21)	1.44	(1.44)
NOK	0.12	(0.12)	(0.09)	0.09
GBP	0.55	(0.55)	0.59	(0.59)
AUD	0.20	(0.20)	0.31	(0.31)
Total	5.87	(5.87)	3.81	(3.81)

\*Holding all other variables constant

SGD : Singapore Dollar, USD : United States Dollar, EUR : Euro, NOK : Norwegian Krone, GBP : Great Britain Pound Sterling, AUD : Austrian Dollar.

Impact Disclos	Impact of hedging activities Disclosure of effects of hedge accounting on financial position	accounting o	n financial positic	Ę						
		Nomi	Nominal value	Carrying hedging	Carrying amount of hedging instrument				: 	Change in the
Type o	Type of hedge and risks	Assets	Liabilițies	Assets	Liabilities	Maturity date	Hedge Ratio*	Weighted average strike price/rate	cruanges in fair value of hedging instrument	varue or neugeu item used as the basis for recognising hedge effectiveness
March	March 31, 2022									
Foreig	Foreign Exchange Risk									
Foreign e contracts	Foreign exchange forward contracts	1,438.96		16.20	ı	April 2022 to March 2023		Euro:- 89.83 USD:- 77.77 GBP:- 104.43 CAD:- 61.31	(1.46)	1.46
Foreig	Foreign currency borrowing			ı			1:1		(4.05)	4.05
Intere	Interest rate risk									
Interes	Interest rate swap					April 2021 to April 2021	1:1	9.25%	3.77	(3.77)
March	March 31, 2021									
Foreig	Foreign Exchange Risk									
Foreign e contracts	Foreign exchange forward contracts	1,179.48	·	22.57	1	April 2021 to March 2022	l:l	Euro:- 91.75 USD:- 76.49 GBP:- 102.75 CAD:- 58.94	31.70	(31.70)
Foreig	Foreign currency borrowing	'	66.67		70.72	April 2021 to April 2021	1:1	USD:-68.98	(14.47)	14.47
Intere	Interest rate risk									
Interes	Interest rate swap		Interest on Rs. 66.67 million principal amount	3.77	,	April 2021 to April 2021	1:1	9.25%	10.34	(10.34)

to the portion of variable rate loans that is being hedged, and therefore the hedge ratio for interest rate swap is also 1:1.

# NIIT Learning Systems Limited

201





(Amount in Rs. Millions, unless otherwise stated)

As at

Contd..

# Notes to the Consolidated Financial Statements for the year ended March 31, 2022

### 28 Capital management

The primary objective of the management of the Group's capital structure is to maintain an efficient mix of debt and equity in order to achieve a low cost of capital, while taking into account the desirability of retaining financial flexibility to pursue business opportunities and adequate access to liquidity to mitigate the effect of unforeseen events on cash flows to maximise the shareholder value. Management also monitors the return on equity.

The Board of directors regularly review the Group's capital structure in light of the economic conditions, business strategies and future commitments.

For the purpose of the Group's capital management, capital includes issued share capital, securities premium and all other equity reserves. Debt includes, foreign currency term loan and other borrowings.

Loans availed by the Group are subject to certain financial covenants and the Group is compliant with these financial covenants on the reporting date as per the terms of the loan agreement.

There is no default on the repayment of borrowings (including interest thereon) during the year ended March 31, 2022.

	March 31, 2022	March 31, 2021
Borrowings [refer note 13(i)]	90.54	279.65
Lease liabilities [refer note 6(ii)]	161.72	300.19
Total Debt (A)	252.26	579.84
Equity share capital (refer note 11)	267.74	284.70
Other Equity (refer note 12)	14,885.00	16,119.53
Non controlling interests [refer note 35(b)]	39.76	33.52
Total Equity (B)	15,192.50	16,437.75
Profit after tax (C)	2,298.61	1,436.66
Opening Shareholders equity	16,437.75	15,234.87
Closing Shareholders equity	15,192.50	16,437.75
Average Shareholder's Equity (D)	15,815.13	15,836.31
Debt equity ratio (A/B)	0.02	0.04
Return on equity Ratio (%) (C/D)	14.53%	9.07%

# 29 Contingent liabilities

# a) i). Claims against the Group not acknowledged as debts:-

i). Claime againer me ereep ner adare meagea ac accier	7 10 11	
	March 31, 2022	March 31,2021
- Customers	12.59	6.84
- Indemnification related to sale of investments in Coforge Limited (Formerly Known as NIIT Technologies Limited)	2,393.22	2,307.00
- Works Contract Tax	31.32	31.32
- Custom Duty	4.80	4.80
- Service Tax	32.34	32.34
- VAT	19.42	-
- Income Tax	59.68	61.09
- Others*	17.98	17.98
Total	2,571.35	2,461.37

\*It pertains to alleged dues towards provident fund payable by vendors of the Company which the Company is also contesting. The Group does not expect any reimbursements in respect of the above.

ii) The Holding Company had received Show Cause Notices under section 263 of the Income Tax Act, 1961, issued by the Commissioner of Income Tax (CIT) for the Assessment years 1999-00 to 2005-06, who later issued Orders directing the Assessing Officer for reassessment on certain items. The orders passed by the CIT u/s 263 for AY 1999-00 to AY 2005-06 have been challenged by the Holding Company in the Income Tax Appellate Tribunal ('the Tribunal'). The Tribunal has since passed order for AY 1999-00 wherein the Tribunal has decided the issue of assumption of jurisdiction against the Holding Company and on merits, the Tribunal has allowed some of the issues and dismissed others which were referred back to the assessing officer for fresh examination. The Holding Company has filed an appeal before the Hon'ble High Court of Delhi against the aforesaid order of the Tribunal which is pending for disposal. At this stage there is no ascertained/quantified demands. Based on legal opinion, the Holding Company has fair chances of obtaining adequate relief before the Appellate Authorities.



# Notes to the Consolidated Financial Statements for the year ended March 31, 2022

# (Amount in Rs. Millions, unless otherwise stated)

It is not practical for the Holding Company to estimate the timings of cash outflows, if any, in respect of the above pending resolution of the respective proceedings. Management does not foresee any financial implication based on advice of legal counsel.

Serious Fraud Investigation Office ('SFIO') has filed a case against one of the past vendors, from whom the Holding Company has obtained certain services during FY 2002-05, which are also the subject matter of the above-mentioned matter u/s 263. Recently, the Holding Company has received a copy of partial complaint from the Court of ACMM, Delhi, who has made the Holding Company also a party to the above case. While the Holding Company has requested for a complete copy of complaint, which is yet to be received, based on the legal advice the matter is not maintainable and accordingly the Holding Company has filed a revision petition challenging the summoning order of the Court, which is pending to be heard.

# b) Guarantees

- i) Bank Guarantees issued by bankers outstanding at the end of the year Rs. 29.50 Million (Previous year Rs. 12.60 Million).
- ii) Issuance of Performance Bank Guarantee of Rs. 208.73 Million (USD 2.75 Million) [Previous year Rs. 201.21 Million (USD 2.75 Million)] by NIIT USA Inc. on behalf of NIIT Learning Solutions (Canada) Limited. The subject bank guarantee has been issued in terms of Registration Education Services Agreement dated March 30, 2017 between NIIT Learning Solutions (Canada) Limited, Real Estate Council of Ontario, Registrar appointed under the Real Estate and Business Brokers Act, 2002 and Humber College Institute of Technology & Advanced Learning.
- iii) Corporate Guarantee issued to ICICI Bank Canada to secure Ioan of Rs. 304.02 Million (CAD 5.00 Million) [Previous year Rs. 291.00 Million (CAD 5.00 Million)], amount outstanding at the end of the year Rs. 48.64 Million (CAD 0.80 Million), [Previous year Rs. 139.68 Million (CAD 2.40 Million)] availed by NIIT Learning Solutions (Canada) Limited.
- iv) During the year, Corporate Guarantee issued to ICICI Bank UK for availing working capital limits on behalf of NIIT Limited, UK Rs. 419.28 Million (GBP 4.20 Million) [Previous year Rs. 424.02 Million (GBP 4.20 Million)], Amount Outstanding at the end of the year Nil availed by NIIT UK Limited.

# 30 Capital and other commitments

- a) Estimated amount of contracts remaining to be executed on capital account (net of advances) not provided for Rs. 22.68 Million (Previous year Rs. 7.68 Million).
- b) For commitments related to lease arrangements, refer note 6.
- c) During the year, the Holding Company has issued need based financial support letters to its subsidiary, namely, NIIT Learning Systems Limited (Formerly known as Mindchampion Learning Systems Limited).

# 31 Dividend

		Year e	ended
	Declared and paid during the year and previous year	March 31, 2022	March 31, 2021
	Cash dividends on equity shares declared and paid:		
	Final dividend for the F.Y. 2020-21: Rs. 2.50 per share (F.Y. 2019-20: Rs. 2.00 per share)	333.17	283.33
	Interim dividend for the F.Y. 2021-22 Rs. 3.00 per share (F.Y. 2020-21: Nil)	401.22	-
		734.39	283.33
~~		X	
32	Earnings per share	Year e	
		March 31, 2022	March 31, 2021
	From Continuing operations	0 000 07	
	Profit attributable to Equity Shareholders (Rs. Million) (A)	2,301.07	1,461.47
	From Discontinued operations		
	Loss attributable to Equity Shareholders (Rs. Million) (B)	(39.11)	(31.23)
	From Continuing and Discontinued operations		
	Profit attributable to Equity Shareholders (Rs. Million) (C)	2,261.96	1,430.24
	Weighted average number of Equity Shares outstanding during the year (Nos.) – (D)	134,430,448	141,777,217
	Add : Effect of Potential Dilutive Shares (being Stock options) (Nos.)	3,209,571	1,834,146
	Weighted average shares outstanding considered for determining Diluted Earnings per Share (Nos.) - (E)	137,640,019	143,611,363
	Nominal Value of Equity Shares (Rs.)	2	2
	From Continuing operations		
	Basic Earnings per Share (Rs.) (A/D)	17.12	10.31
	Diluted Earnings per Share (Rs.) (A/E)	16.72	10.18
	From Discontinued operations		
	Basic loss per Share (Rs.) (B/D)	(0.29)	(0.22)
	Diluted loss per Share (Rs.) (B/E)	(0.29)	(0.22)
	From Continuing and Discontinued operations		
	Basic Earnings per Share (Rs.) (C/D)	16.83	10.09
	Diluted Earnings per Share (Rs.) (C/E)	16.43	9.96



(Amount in Rs. Millions, unless otherwise stated)

Contd..

# Notes to the Consolidated Financial Statements for the year ended March 31, 2022

33 Related Party Transactions :

- (A) Related parties with whom the Group has transacted: Key Management Personnel
  - 1 Mr. Rajendra S Pawar (Chairman)
  - 2 Mr. Vijay K Thadani (Vice-Chairman & Managing Director)
  - 3 Mr. P Rajendran (Joint Managing Director)
  - 4 Mr. Sapnesh Kumar Lalla (Executive Director & Chief Executive Officer w.e.f. August 05, 2021)
  - 5 Mr. Anand Sudarshan (Independent Director)
  - 6 Mr. Ashish Kashyap (Independent Director- resigned w.e.f. August 30, 2021)
  - 7 Ms. Geeta Mathur (Independent Director)
  - 8 Mr. Ravinder Singh (Independent Director)
  - 9 Ms. Sangita Singh (Independent Director w.e.f. June 05, 2021)
  - 10 Ms. Avani Vishal Davda (Independent Director w.e.f. June 05, 2021)
  - 11 Mr. Udai Singh Pawar (Non executive Director w.e.f. August 05, 2021)
  - 12 Ms. Leher Vijay Thadani (Non executive Director w.e.f. August 05, 2021)
  - 13 Mr. Ravindra Babu Garikipati (Independent Director w.e.f. November 11, 2021)
  - 14 Mr. Amit Roy (Chief Financial Officer -Till June 04, 2020)
  - 15 Mr. Sanjay Mal (Chief Financial Officer-w.e.f. June 05, 2020)
  - 16 Mr. Deepak Bansal (Company secretary)

### **Relatives of Key Management Personnel**

1 Ms. Renuka Thadani (Wife of Vijay K Thadani)

# (B) Parties in which the Key Management Personnel of the Holding Company are deemed to be interested

- 1 NIIT Institute of Information Technology
- 2 NIIT University
- 3 Naya Bazaar Novelties Private Limited
- 4 NIIT Foundation
- 5 NIIT Network Services Limited

# (C) Key Management Personnel compensation

Particulars	March 31, 2022	March 31, 2021
Short-term employee benefits*	130.76	30.16
Post-employment benefits	5.55	1.43
Commission, Sitting fees, Remuneration and Others reimbursements to Non Executive & Independent Directors	28.91	15.32
Total compensation	165.22	46.91

\* Excludes value of employee stock options.

### (D) Terms and conditions

Transactions relating to dividends, subscriptions for new equity shares were on the same terms and conditions that applied to other shareholders.

Transactions with related parties during the year were based on terms that would be available to third parties. All other transactions were made in ordinary course of business and at arm's length price.

All outstanding balances are unsecured and are repayable in cash.



Contd..

(E) Details of significant transactions and balances with related parties :

(Amount in Rs. Millions, unless otherwise stated)

Nature of Transactions	Key Management Personnel	Relatives of Key Management Personnel	Parties in which Key Management Personnel of the Company are deemed to be interested	Total
Other Income	-	-	0.29	0.29
	(-)	(-)	(0.75)	(0.75)
Purchase of Goods	-	-	0.14	0.14
	(-)	(-)	(0.27)	(0.27)
Purchase of Services				
Other Expenses (CSR Expenses)	-	-	5.80	5.80
	(-)	(-)	(3.10)	(3.10)
Other Services (Included in Other Expenses)	-	0.98	1.80	2.78
	(-)	(0.98)	(6.99)	(7.97)
Professional Technical & Outsourcing Services	-	-	28.02	28.02
	(-)	(-)	(13.55)	(13.55)
Recovery of Expenses By				
Other Expenses	0.19	-	0.07	0.26
	(0.12)	(-)	(-)	(0.12)
Recovery of Expenses From				
Other Expenses	-	-	2.07	2.07
	(-)	(-)	(1.94)	(1.94)
Donation Paid	-	-	-	-
	(-)	(-)	(10.00)	(10.00)
Sale of Courseware	-	-	-	-
	(-)	(-)	(2.09)	(2.09)

Refer Notes 29 & 30 for Guarantees, collaterals and commitments.

Previous year figures are given in parenthesis.

### (F) Outstanding Balances:

Particulars	Key Management Personnel	Relatives of Key Management Personnel	Parties in which Key Management Personnel of the Company are deemed to be interested	Total
Receivables				
March 31, 2022	0.26	-	0.71	0.97
March 31, 2021	0.48	-	2.09	2.57
Payables				
March 31, 2022	11.37	-	0.43	11.80
March 31, 2021	8.45	-	0.31	8.76

Note:- Refer Notes 29 and 30 for guarantees, collaterals and commitments as at the year end.

# 34 Segment information

The Group is engaged in providing Education & Training Services in a single segment. Based on "Management Approach", as defined in Ind AS 108 – Operating Segments, the Chief Operating Decision Maker (CODM) evaluates the performance and allocates resources based on the analysis of performance of the Group as a whole. Its operations are, therefore, considered to constitute a single segment in the context of Ind AS 108 – Operating Segments.

The Holding Company is domiciled in India. The amount of its revenue from external customers broken down by location of the customers is show in table below :

Particulars	March 31, 2022	March 31, 2021
India	2,105.24	900.88
America	8,930.54	6,496.34
Europe	2,094.02	1,626.61
Rest of the World	645.01	572.95
Total	13,774.81	9,596.78

Revenue from external customer in India for discontinued operations Rs. 0.39 Million (Previous year Rs. 1.08 Million) not included in above.

The total of non-current assets other than financial instruments, deferred tax assets and income tax assets broken down by location of assets, is shown below :

Particulars	March 31, 2022	March 31, 2021
India	1,709.96	1,700.69
America	494.92	557.27
Europe	35.93	62.20
Rest of the World	1,587.32	826.61
Total	3,828.13	3,146.77

Consolidated Statement of Changes in Equity for the year ended March 31, 2022

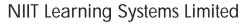
Contd.. (Amount in Rs. Millions, unless otherwise stated)

# 35 Interests in other entities

(a) Subsidiaries

The group's subsidiaries as at March 31, 2022 are set out below. Unless otherwise stated, they have share capital consisting solely of equity shares that are held directly by the group, and the proportion of ownership interests held equals the voting rights held by the group. The country of incorporation or registration is their principal place of business.

		Place of	Ownership inte	Ownership interest held by the	Ownership interest held by	herest held by	
vi ;	Name of entity	business/	group	group (in %)	non-controlling interests (in %)	interests (in %)	Principal activities
ž		country of incorporation	March 31, 2022	March 31, 2021	March 31, 2022	March 31, 2021	-
- (	NIIT Institute of Finance	India	80.72	80.72	19.28	19.28	
2	NIIT Learning Systems Limited (Formerly known as Mindchampion Learning Systems Limited, name chanaed w.e.f January 18. 2022)	India	1 00	100			Education and Training
e		India		100			Education and Training
4		India	1 00	100	1	1	Education and Training
4							L L
0 `	NILL USA Inc, USA	United States	001	001			Education and Iraining
0	Stackroute Learning Inc, USA (subsidiary of entity at serial no. 5 - incorporated on December 29, 2020)	United States	001	100	1	I	Education and Iraining
~		United Kingdom	100	100			Education and Training
~	NIIT Malaysia Sdn. Bhd, Malaysia	Malaysia	100	1001			Education and Training
6	_	Nigeria	100	100			Education and Training
0	_	Mauritius	100	1001			Education and Training
=	NIIT (Ireland) Limited	Ireland	100	100			Education and Training
12		Canada	100	100			Education and Training
2	Eagle international Institute Inc. USA (subsidiary of entity at serial no. 5 till June 30, 2021,	United States	100	100	I		Education and Training
4	e Eagle Training Spain, S.L.U (subsidiary of entity at serial no. 13 till June 30, 2021, subsidiary الموقف في منافع الموقف الموقف الموقف الموقفة الموق	Spain	100	100			Education and Training
4		Indonesia		001			Education and Training
2 4	_	China	001				Education and Training
	NIIT Wini Service Out	China	2				Education and Training
-		5					
10	-	China					Education and Training
	2020) (subsidiary of entity at serial no. 16)						2
19		China	,				Education and Training
	_						
20	Changzhou NIIT Information Technology Consulting Limited (subsidiary of entity at serial no. 18 cases to exist as standard subsidiary of the Company subsidiary we f. October	China	1		1		Education and Training
2	-	China	100	100			Education and Training
22	2 Chongqing An Dao Education Consulting Limited, China (subsidiary of entity at serial no.	China	65	65	35	35	Education and Training
23		China	90	90	40	40	Education and Training
í		)	8			2	
24		China	1 00	100			Education and Training
Ċ			00				-  - 
C.Z.	<ul> <li>Guizhou NIII information technology consulting Co., Limited, China (subsidiary of entity at serial no. 16)</li> </ul>	China	001	001	I	Ĩ	Education and Iraining
26	_	China	1 00	100	1		Education and Training
							!
27	<ul> <li>RPS Consulting Private Limited (w.e.f. October 01, 2021)</li> </ul>	India	70	-	30		Education and Training







# Notes to the Consolidated Financial Statements for the year ended March 31, 2022

# (b) Non Controlling Interest

(Amount in Rs. Millions, unless otherwise stated)

Particulars	Amount
As at April 1, 2020	27.32
Less: Amount transferred to Capital Reserve on purchase of Non-controlling interest	(0.22)
Less : Share of loss attributable to non-controlling interest	6.42
As at March 31, 2021	33.52
Less : 30% of Non-controlling share of RPS Consulting Private Limited transferred to Future acquisition liability up to March 31, 2022	(30.41)
Add : Share of profit attributable to non-controlling interest	36.65
As at March 31, 2022	39.76

# 36. Disclosures mandated by Schedule III by way of additional information

		Net A:	ssets	Share in Pro	fit or (Loss)	Share in comprehensi		Share in total comprehensive Income	
Name of the entity	Year	As % of Consolidated net assets	Amount (Rs. Million)	As % of Consolidated profit or loss	Amount (Rs. Million)	As % of Consolidated Other comprehensive income	Amount (Rs. Million)	As % of Consolidated total comprehensive income	Amount (Rs. Million)
Parent Company									
NIIT Limited	2022 2021	71.80 84.35	10,910.52 13,865.83	(64.35) (68.20)	(1,456.12) (975.39)	(317.98)	(51.48) (2.99)	(66.18) (69.61)	(1,507.60) (978.38)
Indian Subsidiaries				,	, , ,				,
1. NIIT Learning Systems	2022	0.14	20.68	(0.19)	(4.20)	2.59	0.42	(0.17)	(3.78)
Limited (Formerly known as Mindchampion Learning Systems Limited, name changed w.e.f January 18, 2022) (Refer note 38)	2021	0.14	22.31	(9.64)	(137.85)	(23.24)	5.76	(9.40)	(132.09)
2. NIIT Institute of Finance	2022	0.82	124.93	2.76	62.42	(3.64)	(0.59)	2.71	61.83
Banking and Insurance Training Limited	2021	0.77	126.27	1.80	25.72	3.27	(0.81)	1.77	24.91
3. NIIT Institute of Process	2022	0.03	4.60	(0.01)	(0.21)	-	-	(0.01)	(0.21)
Excellence Limited (Under Liquidation)	2021	0.03	4.81	(0.02)	(0.35)	-	-	(0.02)	(0.35)
4. NIIT Yuva Jyoti Limited (Liquidated on February 25, 2022)	2022	-	-	-	(0.09)	-	-	-	(0.09)
	2021	(0.01)	(1.96)	(0.01)	(0.20)	-	-	(0.01)	(0.20)
5. RPS Consulting Private Limited	2022	4.64	705.01	2.92	66.16	2.29	0.37	2.92	66.53
5. Ki 5 Consoning i fivale Elifilied	2021	-	-	-	-	-	-	-	-
Foreign Subsidiaries					,				
1. NIIT (USA) Inc., USA	2022	9.64	1,462.55	81.40	1,841.14	304.20	49.25	82.98	1,890.39
	2021	5.74	941.98	89.32	1,277.45	300.89	(74.56)	85.59	1,202.89
2. NIIT Limited, UK	2022	1.10	167.67	1.04	23.54	(30.95)	(5.01)	0.81	18.53
2	2021	(0.78)	(127.84)	(3.43)	(49.10)	(38.10)	9.44	(2.82)	(39.66)
3. NIIT Malaysia Sdn. Bhd	2022	0.45	68.21	(1.09)	(24.66)	16.37	2.65	(0.97)	(22.01)
	2021	0.28	46.50	(0.54)	(7.72)	(5.37)	1.33	(0.45)	(6.39)
4. NIIT GC Limited	2022	0.06	7.14	(0.24)	(5.33)	(2.22)	(0.36)	(0.25)	(5.69)
	2021	0.01	0.67	(0.14)	(1.94)	(1.82)	0.45	(0.11)	(1.49)
5. NIIT China (Shanghai) Limited	2022	1.62	246.77	6.33	143.25	119.95	19.42	7.14	162.67
,	2021	1.15	189.00	7.84	112.08	(39.59)	9.81	8.67	121.89
6. NIIT WuXi Service Outsourcing	2022	-	-	-	-	-	-	-	-
Training School	2021	-	-	-	-	-	-	-	-
7. WuXi NIIT Information	2022	-	-	-	-	-	-	-	-
Technology Consulting Limited	2021	-	-	-	-	-	-	-	-
8. Chongqing NIIT Education Consulting Limited	2022	-	(0.17)	0.01	0.17	(48.86)	(7.91)	(0.34)	(7.74)
	2021	-	(0.17)	(0.00)	(0.10)	(1.13)	0.28	0.01	0.18
9. Changzhou NIIT Information Technology Consulting Limited	2022	-	-	-	-	-	-	-	-
0, 0	2021	-	-	-	-	-	-	-	-
10. Su Zhou NIIT Information Technology Consulting Limited	2022	-	-	-	-	-	-	-	-
recimology Consulting Limited	2021	-	-	-	-	-	-	-	-



Contd..

	(Amount in Rs. Millions, unless otherwi							se stated	
		Net A	ssets	Share in Pro	fit or (Loss)	Share in	other	Share in total	
				()		comprehensive Income		comprehensive Income	
Name of the entity	Year	As % of Consolidated net assets	Amount (Rs. Million)	As % of Consolidated profit or loss	Amount (Rs. Million)	As % of Consolidated Other comprehensive income	Amount (Rs. Million)	As % of Consolidated total comprehensive income	Amount (Rs. Million)
11. PT NIIT Indonesia (Under	2022	-	-	-	-	-	-	-	-
Liquidation)	2021	-	-	-	-	-	-	-	
12. NIIT West Africa Limited	2022	0.01	1.54	(0.04)	(0.97)	0.12	0.02	(0.04)	(0.95)
12. NITI West Amca Limited	2021	(0.01)	(1.02)	(0.08)	(1.14)	0.69	(0.17)	(0.09)	(1.31)
13. Chongqing An Dao Education	2022	0.21	32.22	1.35	30.62	21.25	3.44	1.50	34.06
Consulting Limited	2021	0.15	24.14	2.82	40.30	(9.12)	2.26	3.03	42.56
14. Zhangjiagang NIIT	2022	-	-	-	-	-	-	-	-
Information Services Limited	2021	-	-	-	-	-	-	-	-
15. Chengmai NIIT Information Technology Company Limited	2022	0.00	0.03	-	(0.01)	-	-	-	(0.01)
	2021	0.00	0.03	-	(0.02)	-	-	-	(0.02)
16. Guizhou NIIT Information	2022	0.02	3.41	(0.22)	(4.88)	21.43	3.47	(0.06)	(1.41)
Technology Consulting Company Limited	2021	0.05	7.76	(0.09)	(1.25)	(7.55)	1.87	0.04	0.62
17. NIIT Ireland Limited	2022	1.10	166.93	32.80	741.98	(172.76)	(27.97)	31.34	714.01
T7. Nitt freidrick Einfilled	2021	0.98	161.52	35.78	511.72	11.30	(2.80)	36.21	508.92
18. NIIT Learning Solutions	2022	7.90	1,199.58	55.63	1,258.43	182.77	29.59	56.54	1,288.02
(Canada) Limited	2021	6.44	1,058.92	52.55	751.60	(98.35)	24.37	55.21	775.97
19. NIIT (Guizhou) Education	2022	(0.01)	(1.91)	(2.05)	(46.47)	5.19	0.84	(2.00)	(45.63)
Technology Company Limited	2021	0.03	5.36	(3.50)	(50.06)	0.56	(0.14)	(3.57)	(50.20)
20. Ningxia NIIT Education	2022	(0.01)	(1.13)	(1.38)	(31.13)	1.79	0.29	(1.35)	(30.84)
Technology Compay Limited	2021	(0.02)	(3.53)	(2.03)	(29.04)	(0.40)	0.10	(2.06)	(28.94)
21. Eagle International Institute	2022	-	-	0.91	20.68	5.62	0.91	0.95	21.59
Inc. USA	2021	0.39	64.60	2.85	40.75	(5.93)	1.47	3.00	42.22
22. Eagle Training, Spain S.L.U	2022	0.02	3.63	(2.64)	(59.69)	1.98	0.32	(2.61)	(59.37)
	2021	(0.01)	(2.35)	(3.67)	(52.43)	2.46	(0.61)	(3.77)	(53.04)
23. Stackroute Learning, Inc	2022	(0.04)	(5.39)	(11.32)	(256.02)	(9.14)	(1.48)	(11.30)	(257.50)
	2021	0.13	20.96	(1.14)	(16.37)	(0.65)	0.16	(1.15)	(16.21)

		Net A	ssets	Share in F (Los		Share in comprehensi		Share in comprehensiv	
Name of the entity	Year	As % of Consolidated net assets	Amount (Rs Million)	As % of Consolidated profit or loss	Amount (Rs Million)	As % of Consolidated Other comprehensive income	Amount (Rs. Million)	As % of Consolidated total comprehensive income	Amount (Rs. Million)
Non-controlling Interest in all su	bsidiar	ies							
Indian									
1. NIIT Institute of Finance Banking 2	2022	0.18	27.50	(0.10)	(2.26)	-	-	(0.10)	(2.26)
and Insurance Training Limited	2021	0.15	25.25	(0.03)	(0.41)	-	-	(0.03)	(0.41)
2. RPS Consulting Private Limited	2022	0.24	35.75	(1.34)	(30.41)	-	-	(1.33)	(30.41)
	2021	-	-	-	-	-	-	-	-
Foreign									
1. Chongqing NIIT Education	2022	-	0.17	(0.01)	(0.17)	-	-	(0.01)	(0.17)
Consulting Limited	2021	-	0.17	0.14	1.95	-	-	0.14	1.95
2. Chongqing An Dao Education	2022	0.08	12.26	(0.17)	(3.81)	-	-	(0.17)	(3.81)
Consulting Limited	2021	0.05	8.54	(0.56)	(7.96)	-	-	(0.57)	(7.96)
Total	2022	100.00	15,192.50	100.00	2,261.96	100.00	16.19	100.00	2,278.15
	2021	100.00	16,437.75	100.00	1,430.24	100.00	(24.78)	100.00	1,405.46



(Amount in Rs. Millions, unless otherwise stated)

Contd..

# Notes to the Consolidated Financial Statements for the year ended March 31, 2022

### 37 Discontinued operations

During the year 2019-20, in line with its stated long term strategy of reducing exposure to low margin, capital intensive government business, the Group had decided not to pursue new skills contracts and decided to discontinue operations post completion of continuing commitments. These contracts were transferred from its wholly owned subsidiary NIIT Yuva Jyoti Limited (Liquidated on February 25, 2022) to the parent company (NIIT Limited) through an agreement.

In pursuance of applicable accounting standard (IND AS - 105), the net results (i.e. revenue minus expenses) of such operations are disclosed separately as loss from 'Discontinued Operations'.

Net months of Discontinued Occurations	Year er	nded
Net results of Discontinued Operations :	March 31, 2022	March 31, 2021
Revenue	0.39	1.08
Other Income	1.01	0.77
Less Expenses :		
Depreciation and Amortisation	0.04	0.64
Other Expenses	51.64	32.44
Loss before tax from discontinued operations	(50.28)	(31.23)
Tax Expenses*	(11.17)	-
Loss after tax from discontinued operations	(39.11)	(31.23)

\*Includes deferred tax credit amounting to Rs. 10.89 Million.

Cash flow from Discontinued Operations	Year e	ended
Cash now from Discontinued Operations	March 31, 2022	March 31, 2021
Net Cash flow used in operating activities	(5.49)	(17.87)
Net cash flow generated from investing activities	0.42	2.84
Net Cash flow used in financing activities	-	(0.34)

38 During the financial year 2019-20, the Group decided to divest NIIT Learning Systems Limited (NLSL) [Formerly known as Mindchampion Learning Systems Limited], to a strategic or financial investor. Therefore, as per provisions of Ind AS 105 - 'Non-current assets held for sale and Discontinued Operations', the results of NLSL were classified as loss from discontinued operations.

The Board of Directors in its meeting held on January 28, 2022 decided not to pursue the process of divestment of NLSL and leverage assets and resources of the company for its offerings in the education sector and house the CLG Business Undertaking under the Scheme. Consequently, as per Ind AS 105, the financial statements including assets and liabilities of NLSL have been restated as continuing operations with corresponding restatement in the previous financial year.

# Statement of Profit and Loss of Discontinued Operations restated in current financial year as continuing operations

INCOMERevenue from operations101.84Other Income15.04Total Income116.88EXPENSES116.88Purchase of stock-in-trade(7.39)Change in inventories of stock-in-trade24.06Employee benefit expenses121.20Professional & technical outsourcing expenses18.36Finance costs0.04Depreciation and amortisation expenses5.41Other expenses46.91Total Expenses208.59Loss before exceptional items(45.36)Loss before tax(137.07)Tax expense: Current tax0.78		March 31, 2021
Other Income15.04Total Income116.88EXPENSES11Purchase of stock-in-trade(7.39)Change in inventories of stock-in-trade24.06Employee benefit expenses121.20Professional & technical outsourcing expenses18.36Finance costs0.04Depreciation and amortisation expenses5.41Other expenses46.91Total Expenses208.59Loss before exceptional items(45.36)Loss before tax(137.07)Tax expense:137.07	INCOME	
Total Income116.88EXPENSES116.88Purchase of stock-in-trade(7.39)Change in inventories of stock-in-trade24.06Employee benefit expenses121.20Professional & technical outsourcing expenses18.36Finance costs0.04Depreciation and amortisation expenses5.41Other expenses46.91Total Expenses208.59Loss before exceptional items(45.36)Loss before tax(137.07)Tax expense:137.07	Revenue from operations	101.84
EXPENSES1011Purchase of stock-in-trade(7.39)Change in inventories of stock-in-trade24.06Employee benefit expenses121.20Professional & technical outsourcing expenses18.36Finance costs0.04Depreciation and amortisation expenses5.41Other expenses46.91Total Expenses208.59Loss before exceptional items(45.36)Loss before tax(1137.07)Tax expense:1101	Other Income	15.04
Purchase of stock-in-trade(7.39)Change in inventories of stock-in-trade24.06Employee benefit expenses121.20Professional & technical outsourcing expenses18.36Finance costs0.04Depreciation and amortisation expenses5.41Other expenses46.91Total Expenses208.59Loss before exceptional items(45.36)Loss before tax(137.07)Tax expense:137.07	Total Income	116.88
Change in inventories of stock-in-trade24.06Employee benefit expenses121.20Professional & technical outsourcing expenses18.36Finance costs0.04Depreciation and amortisation expenses5.41Other expenses46.91Total Expenses208.59Loss before exceptional items(91.71)Exceptional items(45.36)Loss before tax(1137.07)Tax expense:11	EXPENSES	
Employee benefit expenses121.20Professional & technical outsourcing expenses18.36Finance costs0.04Depreciation and amortisation expenses5.41Other expenses46.91Total Expenses208.59Loss before exceptional items(91.71)Exceptional items(45.36)Loss before tax(137.07)Tax expense:137.07	Purchase of stock-in-trade	(7.39)
Professional & technical outsourcing expenses18.36Finance costs0.04Depreciation and amortisation expenses5.41Other expenses46.91Total Expenses208.59Loss before exceptional items(91.71)Exceptional items(45.36)Loss before tax(1137.07)Tax expense:110	Change in inventories of stock-in-trade	24.06
Finance costs0.04Depreciation and amortisation expenses5.41Other expenses46.91Total Expenses208.59Loss before exceptional items(91.71)Exceptional items(45.36)Loss before tax(1137.07)Tax expense:100.000	Employee benefit expenses	121.20
Depreciation and amortisation expenses5.41Other expenses46.91Total Expenses208.59Loss before exceptional items(91.71)Exceptional items(45.36)Loss before tax(137.07)Tax expense:137.07	Professional & technical outsourcing expenses	18.36
Other expenses46.91Total Expenses208.59Loss before exceptional items(91.71)Exceptional items(45.36)Loss before tax(137.07)Tax expense:	Finance costs	0.04
Total Expenses208.59Loss before exceptional items(91.71)Exceptional items(45.36)Loss before tax(137.07)Tax expense:(137.07)	Depreciation and amortisation expenses	5.41
Loss before exceptional items(91.71)Exceptional items(45.36)Loss before tax(137.07)Tax expense:(137.07)	Other expenses	46.91
Exceptional items       (45.36)         Loss before tax       (137.07)         Tax expense:       (137.07)	Total Expenses	208.59
Loss before tax (137.07) Tax expense:	Loss before exceptional items	(91.71)
Tax expense:	Exceptional items	(45.36)
•	Loss before tax	(137.07)
- Current tax 0.78	Tax expense:	
	- Current tax	0.78
Total tax expense 0.78	Total tax expense	0.78
Loss from discontinued operations (137.85)	Loss from discontinued operations	(137.85)



# Notes to the Consolidated Financial Statements for the year ended March 31, 2022

(Amount in Rs. Millions, unless otherwise stated)

	March 31, 2021
ASSETS	
Non-current assets	
Property, plant and equipment	0.32
Right-of-use assets	0.18
Financial Assets	
Other financial assets	0.03
Income tax assets (net)	20.90
Total non-current assets	21.43
Current Assets	
Inventories	17.20
Financial Assets	
Investments	46.93
Trade receivables	49.63
Cash and cash equivalents	16.45
Bank balances other than above	7.00
Other financial assets	1.60
Other current assets	10.29
Total current assets	149.10
Assets classified as held for sale as at March 31, 2021	170.53
LIABILITIES	
Current Liabilities	
Financial Liabilities	
Lease Liabilities	0.18
Trade payables	104.38
Other financial liabilities	11.62
Provisions	10.14
Other current liabilities	21.90
Total current liabilities	148.22
Liabilities directly associated with assets classified as held for sale as at March 31, 2021	148.22

# 39 Business combinations

# (a) Summary of acquisition

On October 1, 2021, the Group entered into Share Purchase Agreement (SPA) and other transaction documents with RPS Consulting Private Limited ("RPS") and promoters/existing shareholders of RPS to acquire 70% equity shareholding (on a fully diluted basis) for a consideration of Rs. 826.61 Million. The remaining 30% shareholding of RPS will be acquired by the Holding Company in next 2 tranches based on achievement of certain financial milestones in terms of the transaction documents.

The group concluded Purchase Price Allocation ("PPA") of the purchase consideration paid to the shareholders of RPS and recognised intangible assets of Rs. 129.75 Million and balance as goodwill of Rs. 830.88 Million in accordance with Ind AS 103- 'Business Combinations'. Further, the Group has recognised Future Acquisition Liability of Rs. 511.94 Million for the balance 30% stake at fair value as at March 31, 2022. Acquisition related cost has been recognised as an exceptional item in the consolidated statement of profit and loss for the year ended March 31, 2022.

The assets and liabilities recognised as on October 01, 2021 as a result of the acquisition are as follows:

Particulars	Amount
Property, plant and equipment	6.31
Right-of-use assets	19.01
Other financial assets	144.83
Deferred tax assets	7.03
Income tax assets (net)	51.16
Inventories	2.00
Trade receivables	166.71
Cash and cash equivalents	75.93
Other current assets	29.01
Trade payables	(148.10)
Lease Liabilities	(20.00)
Other financial liabilities	(81.81)
Provisions	(14.05)
Other current liabilities	(17.79)
Net identifiable assets acquired (A)	220.24



Contd

# Notes to the Consolidated Financial Statements for the year ended March 31, 2022

(Amount in Rs. Millions, unless otherwise stated)

	(,
Particulars	Amount
Intangbile assets recognised pursuant to PPA	
Brand	3.75
Trainers Database	76.73
Customer Relationships	49.27
Total Intangible assets recognised (B)	129.75
Total Assets acquired (A+B)	349.99
Calculation of goodwill	
Purchase consideration as per SPA*	1,180.87
Less : Total assets acquired as above	(349.99)
Goodwill	830.88

\*First tranche of 70% has been paid.

### (b) Significant judgements

### (i) Future Acquisition Liability

The obligation to acquire remaining 30% interest of RPS has been recorded as financial liability for future acquisition. The Group recorded transferred identifiable assets (tangible and intangible) basis a fair valuation. Consequent to this business acquisition, RPS results were consolidated effective October 1, 2021. Pending acquisition of 30% interest the group has attributed the profit and each component of OCI (if any) to Non Controlling Interest, which is included in future acquisition liability. This financial liability has been measured at the date of acquisition initially as per SPA. This amount was re-measured at Rs.511.94 Million as at March 31, 2022. The increase in liability, after adjusting the profit and OCI attributed to non- controlling interest as described above, has been included in retained earnings by Rs. 127.27 Million in the year ended March 31, 2022.

### (ii) The acquired business contributed revenues and profits to the Company as follows:

Particulars	October 01, 2021 to March 31, 2022
Revenue	615.11
Profit	84.55

### (iii) Purchase consideration - cash flow

Particulars	October 01, 2021 to March 31, 2022
Outflow of cash to acquire subsidiary, net of cash acquired*	
Cash consideration	834.82
Less: balances acquired	
Cash and Bank	(75.93)
Net outflow of cash - investing activities	758.89

\*including acquisition related costs.

Acquisition related costs of Rs 8.21 Million included in Consolidated Statement of Profit and Loss.

40 The Holding Company on February 19, 2020 had approved the proposal of voluntary liquidation as shareholder of NIIT Institute of Process Excellence Limited (NIPE) and NIIT Yuva Jyoti Limited (NYJL), wholly owned subsidiaries, in accordance with applicable laws, as recommended by the board of directors of these subsidiaries. During the financial year 2021-22, NCLT vide its order dated February 25, 2022, read with the rectification order dated March 23, 2022, approved the dissolution of NYJL with effect from February 25, 2022. Consequent to the above, all the shares held by the Company in NYJL were cancelled. The voluntary liquidation of NIPE is in progress.

### 41 Additional regulatory information

- i) There are no immovable properties included in Property Plant and Equipment, whose title deeds are not held in the name of the Company.
- ii) The Group has not revalued its Property, Plant and Equipment (including Right of use assets) and intangible assets during the year ended March 31, 2022.
- iii) The Group does not have any Benami property, where any proceeding has been initiated or pending against the Company for holding any Benami property under the Benami Transactions (Prohibition) Act, 1988 and rules made thereunder.
- iv) The Group has not been declared wilful defaulter by any bank or financial institution or government or any government authority, as per the available information.



# Notes to the Consolidated Financial Statements for the year ended March 31, 2022

v) Relationship with Struck off Companies;

(Amount in Rs. Millions, unless otherwise stated)

Name of the struck off company	Nature of transactions with struck off company	Balance outstanding as on March 31, 2022	Balance outstanding as on March 31, 2021	Relationship with the struck off company, if any, to be disclosed
P2RL Institute Of Computer Studies Private Limited	Trade Receivable	-	1.17	None
Shriiram Infocons Private Limited	Trade Receivable		1.20	None
Shreya Automobiles Services Private Limited	Trade Receivable	-	1.05	None
Ajay It Solutions Private Limited	Trade Receivable		1.58	None
Aug in Solutions Private Limited Dolce Data Systems Private Limited, Coral Inforech Private Limited, Prasad Software Private Limited, Ask Infotech Private Limited, Couto Data Systems Private Limited, Sri ai Prabhu Computers Private Limited, Anudeep Infotech Private Limited, Ramana Systems Private Limited, Rifson Infotech Private Limited, Surbhi Computers Private Limited, Edutech Centre Private Limited, Venkata Bayamma Infotech Private Limited, Unique Computer Hivate Limited, U D Info Education Centre Private Limited, Co.S. Business Solutions Private Limited, Singrauli Infotech Private Limited, Crux Career Labs Private Limited, Saraswati Vidya Private Limited, Sudharsanam IT Academy Private Limited, Sos Software Services Private Limited, JMG Computer Education Private Limited, Saraswati Vidya Private Limited, Noble Career Solutions Private Limited, Jayamatha Technological Centre Private Limited, Jayamatha Technological Centre Private Limited, Solutions Private Limited, Suhas Computers Private Limited, Anchor Education Private Limited, Jayamatha Technological Centre Private Limited, Jayamatha Technological Centre Private Limited, Jourign Infotech Private Limited, Glenmoor Technologies Private Limited, Anchor Education Private Limited, Jeen Career Solutions Private Limited, Jeen Career Solutions Private Limited, Jeen Career Solution Private Limited, Shambhvi Education Private Limited, Wakode Technologies Private Limited, White Orchid IT Solutions Private Limited, Kokom Info Private Limited, Solutions Private Limited, Cognistyx Business Solutions Private Limited, PH Informatics Private Limited, ABR Infotech Private Limited, PH Sechno Solutions Private Limited, Cognistyx Business Solutions Private Limited, PH Informatics Private Limited, ABR Infotech Private Limited, Sonovflakes Education Sprivate Limited, Netspyder Networks Private Limited, Academic Campus Connections Private Limited, Basaveshwara IT Solutions Private Limited, BBasaveshwara IT Solutions Private Limited, Nachshni Softtech Private Limited	Trade Receivable	0.02*	10.47*	None
Dhansree Computers Private Limited	Trade Payable	(1.60)	(1.60)	None
Softline Informatics Private Limited, Sathya Sudha Computers Private Limited, Insoft Technologies Private Limited, Joshison's Computers Private Limited, Sri Veerabhadra Infotech Private Limited, Vegi's Computers Private Limited, Rhino Infotech Private Limited, Assam Computer Services Private Limited, Cognistyx Business Solutions Private, Hariharan Technologies Private Limited, Tatwamasi Infotech Bijapur Private Limited, North East Info Services Private Limited, Assam Computer Services Private Limited	Trade Payable	(2.86)*	3.84*	Non
Vijaya Lakshmi Softtech Private Limited	Advance to Vendor	0.01	0.01	Non

\*Individual Companies with balance outstanding less than Rs. 1 Million.



Contd.

# (Amount in Rs. Millions, unless otherwise stated)

- vi) The Group does not have any transaction which is not recorded in the books of accounts that has been surrendered or disclosed as income during the year in the tax assessments under the Income Tax Act, 1961.
- vii) The Group has not traded or invested in cryptocurrency transactions during the financial year and there is no balance as at year end.
- viii) The Board of Directors of the Holding Company, in its meeting held on January 28, 2022 has approved a Composite Scheme of Arrangement under section 230 to 232 and other applicable provisions of the Companies Act 2013 between NIIT Limited (Transferor Company) and NIIT Learning Systems Limited (Formerly known as Mindchampion Learning Systems Limited) (Transferee Company) a wholly owned subsidiary of the Company and their respective shareholders and creditors ("Scheme"). The Scheme inter-alia provides for, (i) Transfer and Vesting of CLG Business Undertaking by the Transferor Company to Transferee Company, (ii) Reduction and cancellation of Share Capital of Transfere Company held by Transferor Company, (iii) Issuance and allotment of shares by the Transferee Company to the shareholders of Transferor Company in consideration of transfer of CLG Business undertaking.

The Appointed Date for the Scheme is April 1, 2022 or such other date as directed by the Hon'ble Chandigarh Bench of the National Company Law Tribunal ("NCLT"). The Scheme is subject to receipt of regulatory and other approvals inter-alia approval from BSE Limited, National Stock Exchange of India Limited, SEBI, shareholders, creditors, NCLT and others, as may be applicable.

Pending regulatory approvals and other compliances, the financial statements of the Company does not have impact of the Scheme. Expenses related to the Scheme have been recognised as an exceptional item in the consolidated profit and loss.

These financial statements include revenue from operations of CLG Business Undertaking of Rs. 11,309.92 Million for the year ended March 31, 2022.

- ix) The Holding Company has not advanced or loaned or invested funds to any other person(s) or entity(ies), including foreign entities (Intermediaries) with the understanding that the Intermediary shall:
  - (a) Directly or indirectly lend or invest in other persons or entities identified in any manner whatsoever by or on behalf of the company (Ultimate Beneficiaries) or
  - (b) Provide any guarantee, security or the like to or on behalf of the Ultimate Beneficiaries
- x) The Holding Company has not received any fund from any person(s) or entity(ies), including foreign entities (Funding Party) with the understanding (whether recorded in writing or otherwise) that the Company shall:
  - (a) Directly or indirectly lend or invest in other persons or entities identified in any manner whatsoever by or on behalf of the Funding Party (Ultimate Beneficiaries) or
  - (b) Provide any guarantee, security or the like on behalf of the Ultimate Beneficiaries
- xi) The Holding Company has been sanctioned working capital limits in excess of Rs. 50 Million in aggregate from banks during the year on the basis of security of current assets of the Holding Company. The quarterly returns / statements filed by the Holding Company with such banks are in agreement with the books of accounts of the Holding Company.
- 42 The Code on Social Security, 2020 ('Code') relating to employee benefits during employment and post-employment benefits received Presidential assent in September 2020. However, the date on which the Code will come into effect has not been notified. The Group will assess the impact of the Code when it comes into effect and will record any related impact in the period when the Code becomes effective.
- 43 Board of Directors of the Holding Company at its meeting held on June 4, 2021, has approved the merger of Eagle International Institute, Inc., USA (step down subsidiary of the Company) with NIIT (USA) Inc., USA (a wholly owned subsidiary of the Company), effective July 1, 2021.

44 Previous year figures have been regrouped / reclassified to conform to the current year's classification.

Signatures to Notes '1 ' to '44 ' above of these Consolidated Financial Statements.

For S.R.Batliboi & Associates LLP Chartered Accountants Firm Registration No.: 101049W/E300004	For and on behalf of the Bo	ard of Directors of NIIT Limited	
<b>Sanjay Bachchani</b> Partner Membership No. 400419	<b>Rajendra S Pawar</b> Chairman DIN - 00042516	<b>Vijay K Thadani</b> Vice-Chairman & Managing Dire DIN - 00042527	ector
Place: Gurugram Date : May 24, 2022	Sapnesh Kumar Lalla Executive Director & Chief Executive Officer DIN - 06808242	<b>Sanjay Mal</b> Chief Financial Officer	Deepak Bansal Company Secretary



hartered Accountants

2nd & 3rd Floor Colf View Corporate Tower - B Sector - 42, Sector Road Gutugram - 122 002, Haryana, India Tel: +91 124 681 6000

Independent Auditor's Review Report on the Quarterly and Year to Date Unaudited Consolidated Financial Results of the Company Pursuant to the Regulation 33 of the SEBI (Listing Obligations and Disclosure Requirements) Regulations, 2015, as amended

Review Report to The Board of Directors NIIT Limited

- We have reviewed the accompanying Statement of Unaudited Consolidated Financial Results of NIIT Limited (the "Holding Company") and its subsidiaries (the Holding Company and its subsidiaries together referred to as "the Group"), for the quarter ended June 30, 2022 and year to date from April 01, 2022 to June 30, 2022 (the "Statement") attached herewith, being submitted by the Holding Company pursuant to the requirements of Regulation 33 of the SEBI (Listing Obligations and Disclosure Requirements) Regulations, 2015, as amended (the "Listing Regulations").
- 2. The Holding Company's Management is responsible for the preparation of the Statement in accordance with the recognition and measurement principles laid down in Indian Accounting Standard 34, (Ind AS 34) "Interim Financial Reporting" prescribed under Section 133 of the Companies Act, 2013 as amended, read with relevant rules issued thereunder and other accounting principles generally accepted in India and in compliance with Regulation 33 of the Listing Regulations. The Statement has been approved by the Holding Company's Board of Directors. Our responsibility is to express a conclusion on the Statement based on our review.
- 3. We conducted our review of the Statement in accordance with the Standard on Review Engagements (SRE) 2410, "Review of Interim Financial Information Performed by the Independent Auditor of the Entity" issued by the Institute of Chartered Accountants of India. This standard requires that we plan and perform the review to obtain moderate assurance as to whether the Statement is free of material misstatement. A review of interim financial information consists of making inquiries, primarily of persons responsible for financial and accounting matters, and applying analytical and other review procedures. A review is substantially less in scope than an audit conducted in accordance with Standards on Auditing and consequently does not enable us to obtain assurance that we would become aware of all significant matters that might be identified in an audit. Accordingly, we do not express an audit opinion.

We also performed procedures in accordance with the Circular No. CIR/CFD/CMD1/44/2019 dated March 29, 2019 issued by the Securities and Exchange Board of India under Regulation 33(8) of the Listing Regulations, to the extent applicable.

- 4. The Statement includes the results of the entities listed in Annexure A.
- 5. Based on our review conducted and procedures performed as stated in paragraph 3 above and based on the consideration of the review reports of other auditors referred to in paragraph 6 below, nothing lias come to our attention that causes us to believe that the accompanying Statement, prepared in accordance with recognition and measurement principles laid down in the aforesaid Indian Accounting Standards ('Ind AS') specified under Section 133 of the Companies Act. 2013, as amended, read with relevant rules issued thereunder and other accounting principles generally accepted in India, has not disclosed the information required to be disclosed in terms of the Listing Regulations, including the manner in which it is to be disclosed, or that it contains any material misstatement.



 Barless & Anaclaim LLP, a Limited Labelity Partnership with LLP territip No. AAB 4295 Bright Officer. J22, Cantas Street, Block W., 3rd Fusie, Robata 200.016



**Chartered Accountants** 

- 6. The accompanying Statement includes the interim reviewed financial results in respect of:
  - 8 subsidiaries, whose unaudited interim financial results include total revenues of Rs 836 million, total net profit after tax of Rs. 85 million and total comprehensive income of Rs. 85 million for the quarter ended June 30, 2022 and the period ended on that date, as considered in the Statement which have been reviewed by their respective independent auditors.

The independent auditor's reports on interim financial results of these entities have been furnished to us by the Management and our conclusion on the Statement, in so far as it relates to the amounts and disclosures in respect of these subsidiaries is based solely on the report of such auditors and procedures performed by us as stated in paragraph 3 above.

- The accompanying Statement includes unaudited financial results and other unaudited financial information in respect of:
  - 4 subsidiaries, whose interim financial results and other financial information reflect total
    revenues of Rs 8 million, total net profit after tax of Rs. 1 million and total comprehensive
    income of Rs. 1 million for the quarter ended June 30, 2022 and the period ended on that date.

The unaudited interim financial results and other unaudited financial information of these subsidiaries have not been reviewed by any auditor and have been approved and furnished to us by the Management and our conclusion on the Statement, in so far as it relates to the affairs of these subsidiaries is based solely on such unaudited interim financial results and other unaudited financial information. According to the information and explanations given to us by the Management, these interim financial results are not material to the Group.

Our conclusion on the Statement in respect of matters stated in para 6 and 7 above is not modified with respect to our reliance on the work done and the reports of the other auditors and the financial results certified by the Management.

For S.R. BATLIBOI & ASSOCIATES LLP Chartered Accountants ICAI Firm registration number: 101049W/E300004

er Sanjay Bachchani Partner Membership No.: 400419 UDIN: 22400419ANTJOR9829

Place Gurugram Date July 28, 2022





Chartered Accountants

## Annexure A

List of Entities included in unaudited consolidated financial results for the quarter and year-to-date ended June 30, 2022:

1. NIIT Limited

## Subsidiaries

 NIIT Learning Systems Limited (Formerly known as Mindchampion Learning Systems Limited, name changed w.e.f January 18, 2022)

3. NIIT Institute of Finance Banking and Insurance Training Limited

NIIT Yuva Jyoti Limited (Liquidated on February 25, 2022)

5. NIIT Institute of Process Excellence Limited (Under Voluntary Liquidation w.e.f. February 19, 2020)

- 6. NIIT (USA) Inc, USA
- 7. Stackroute Learning Inc, USA (subsidiary of entity at serial no. 6)

8. NIIT Limited, UK

9. NIIT Malaysia Sdn. Bhd, Malaysia

10. NIIT West Africa Limited

- 11. NIIT GC Limited, Mauritius
- 12. NIIT (Ireland) Limited
- 13. NIIT Learning Solutions (Canada) Limited (subsidiary of entity at serial no. 12)

14. Eagle International Institute Inc. USA (subsidiary of entity at serial no. 6 till June 30, 2021, merged with NIIT (USA) Inc, USA w.e.f. July 01, 2021)

15. Eagle Training Spain, S.L.U (subsidiary of entity at serial no. 14 till June 30, 2021, subsidiary of entity at serial no. 6 w.e.f. July 1, 2021)

16. PT NIIT Indonesia, Indonesia (under liquidation)

17. NIIT China (Shanghai) Limited, Shanghai (subsidiary of entity at serial no. 11)

 Chengmai NIIT Information Technology Company Limited, China (Under process of closing, subsidiary of entity at serial no. 17)

19. Chongqing An Dao Education Consulting Limited, China (subsidiary of entity at serial no. 17)

20. NingXia NIIT Education Technology Company Limited, China (under process of closing, subsidiary of entity at serial no. 17)

 Guizhou NIIT Information Technology Consulting Co., Limited, China (subsidiary of entity at serial no. 17)

22. NIIT (Guizhou) Education Technology Co., Limited, China (subsidiary of entity at serial no. 17)

23. RPS Consulting Private Limited (w.e.f. October 01, 2021)





## NIIT Limited

Legd Office : Plot No. 85, Soctor - 32, Institutional Area, Ouragren - 122001 (Haryama) India Tel : +91 (124) 4293000 Fax : +91 (124) 4293333 Website : http://www.niit.com Corporate Identity Nomber : L748990L1981PLC015865 Email : investors@piit.com

Statement of Unaudited Financial Results for the Quarter ended June 30, 2022

Particulars	3 months ended June 30, 2022	Preceding 3 months ended March 31, 2022	Corresponding 3 months ended June 30, 2021	Previous year ended March 31, 2022
	Unsudited	Audited (Refer note 12)	Unsudited (Restated) (Refer autes 7 and 10)	Andited
(0)	(7)	(0)	(4)	(5)
1 Income	100 31 10 77 6		20.00	
a) Revenue from operations b) Other income	4,048.21	3,749.80	3,022.53	13,774.81
Tetal income	52.00	122.25	147.13	517.11
2 Expenses	4,100.21	3,872.05	3,169.66	14,291.92
a) Purchase of stock-in-trade	26.53	51.72	22.19	134.22
b) Changes in inventories of stock-in-trade	8.08	1.68	4.39	(2.80
e) Employee benefit expenses	2,029,13	1.827.96	1,599.55	6,908.12
d) Professional & technical outsourcing expenses	800.62	677.29	431.72	2,319.46
e) Finance costa	4.54	4.70	6.42	20.70
f) Depreciation and amortisation expenses	138.84	156.52	143.54	576.61
g) Other expenses	482.97	463.69	269.73	1,451.00
Total expenses	3,490.71	3,185.56	2,477.54	11,407,31
3 Profit before Exceptional items and tax (1-2)	609.50	656.49	692.12	2,884.61
4 Exceptional items (net) (Refer nots 4)	(5.25)	(14.90)	/	(29.30)
5 Profit before tax (3+4)	604.35	671.59	692,12	2,855.31
6 Tax expense -Current tax	1011	1.5		
-Deferrent Tax (credit)' charge	162.42	121.29	142.22	621.35
Total tax expense	(33.69)	(135.17)	3.63	(10).76)
	126.73	(13.88)	145.85	\$17.55
7 Profit for the period / year from continuing operations (5-6)	477.52	685.47	546.37	2,337.72
Loss after tax from discontinued operations for the period / year (Refer note 9)	(15.28)	(1.28)	(27.86)	(39.11)
Profit for the period / year (7+8)	467.34	684.19	518.41	2,298.41
Profit stiributable to Owners of NIIT Limited	443.17	673.77	514.31	2,261.96
Profit attributable to Non Controlling Interests	19.07	10.42	4.10	36.65
Other comprehensive income (net of tax) for the period / year	South a start			the state of the
(i) items that will not be reclassified to profit or loss	52.91			100
(ii) items that will be reclassified to profit or loss	(13.71)	20.11	34.55	17.65
Total (Hi)	37.20	(9.23)	(6.64) 27.91	(1.46)
Total comprehensive income for the period / year (9+10)	499.44	695.07	546.31	16.19
Attributable to :				
Owners of NIIT Limited	480.37	684.65	542.72	2,278.15
Non Controlling Interests	19.07	10.42	4.10	36.65
2 Paid-up equity share capital	268.14	267.74	265.64	267.74
(Face value of Rs. 2 each, fully paid)		491.74	203.04	and the second se
Reserves excluding revaluation reserves	100 million (100 million)	and the second second		14,885.00
4 Earnings Per Share for Continuing Operations (in Ra.):	200305/5	14-1 (C. 1		D TO POST
(Face value of Rs. 2(-) (Not annualised for the quarter) - Basic	3.42			5821 12
- Diluted	3.42	5.05	3.96	17.12
Loss Fer Share for Discontinued Operations (in Ra.):	641	4.59	3.88	16.72
(Face value of Rs. 2/-) (Not annualised for the quarter)	COVER DO NO.		A CONTRACTOR OF	
- Basio	(0.11)	(0.01)	(0.20)	(0.29)
- Diluted	(0.11)	(0.01)	(0.20)	(0.29)
Earnings Per Share for Continuing and Discontinued			10.000	10.15
Operations (in Ra.):	S			
(Face value of Rs. 2/-) (Not annualised for the quarter)	100 St 100 St 100	1	- 1 - 1	
- Basio	3.31	5.04	3.76	16.83
- Diluted	3.20	4.52	3.68	16.43







## **NIIT Limited**

Regid Office: Flot No. 85, Sector - 32, Institutional Area, Gurugtem - 122001 (Haryana) India Tel :+91 (124) 4250300 Fax. +91 (124) 4250333 Website: http://www.nik.com Corporate Meeting Number: L74890DL198[FJC013665 Email : servetore@mit.com

Notes to the Car

- es to the Censelidated Financial Results :-I The above results were reviewed by Audit Committee and approved by the Board of Directors at its meeting held on July 28, 2022.
- 2 The consolidated Ensocial results have been prepared in accordance with applicable ladian Accounting Standards as prescribed under setti Art 2013 read with rule 3 of the Companies (Indian Accounting Blandards) Rules 2015 and Ammded Rules, 2016. on 133 of the Co
- 3 During the quarter, under the Employee Stock Option Plan 2005 (ESOP-2005), 199,336 options were exercised and 6,989,558 options re-June 30, 2022
- 4 Exceptional items in Consolidated Financial Results, include the following:

		And a second	and the second s	(Rs. in Millions
Particulars	3 months ended June 30, 2022	Preceding 3 menths ended March 31, 2022	Corresponding 3 months ended June 36, 2021	Previous year ended March 31, 2022
	Unsudited	Audited (Refer sate 12)	Unsudited (Restated) (Refer nates 7 and 10)	Audited
Expenses (	and the second se	Support of the second		
Legal and Professional cost towards acquisition	(0.89)	(0.80)		(9.51
Legal and Professional cost towards Scheme of Arrangement (Refer note 6)	(4.36)	(14 10)		(19 79
Tetal	(\$.10)	(14.90)		(10.10

5 The Group provides Education & Training Services as a single segment. In operations and performance are viewed and evaluated by managament as a single un i.e. Learning Business. Therefore, the business of the Group is considered as Single Segment in the context of ind AS 105 - Operating Segment."

6 The Board of Directors of the Company, in its meeting hold on January 28, 2022 approved a Composite Scheme of Arrangement under section 230 to 232 and other applicable provisions of the Company, and x2013 between NIIT Limited (Transferre Company) and NIIT Learning Systems Limited (Formerly Internet and anticidanty). The Scheme internalis provides and sendances ("Scheme"). The Scheme internalis provides and sendances ("Scheme"). The Scheme internalis provides and sendances ("Scheme"). The Scheme internalis provides that sendances ("Scheme") in the Scheme internalis provides that sendances ("Scheme"). The Scheme internalis provides that sendances ("Scheme") is the Scheme internalis provides that sendances ("Scheme") is the Scheme sendances ("Scheme") in the Scheme internalis provides that sendances ("Scheme") is the Scheme internalis provides that sendances ("Scheme") is the Scheme sendance of Scheme ("Scheme") is the Scheme ("Scheme ("Scheme ("Scheme ("Scheme ("Scheme ("Scheme ("Scheme (

The Appointed Date for the Scheme is April 1, 2022 or such other data as directed by the Horbite Chandigarh Bench of the Hatostal Company Lew Tribunal ("NCLT"). The Scheme is subject to receipt of regulatory and other approvals inter-alia approval from BSE Linned, National Book Exchange of India Linned, SEBL shareholders, reditors, NCLT and others, as may be applicable. During the quarter, the Company has filed the Scheme with NCLT.

Pending regulatory approvals and other compliances, the financial results of the Company dow not incorporate expect of the Scheme. Expenses related to the Scheme have been recognized as an exceptional into in the coascilidated financial result. The above results for the querter ended Juse 30, 2022 includes revenue from operations of Rs. 3125 00 Million from CLO Ilusions Undersking.

7 During the financial year 2019-20, the Group decided to divent NIIT Learning Systems Limited (NLSL) (Formerly known as Minichampon Learning Systems Limited), to a strategie or financial investor. Therefore, as per provisions of Ind AS 105 - Non-earemit assets held for aske and Decominand Operational, the results of NLSL, were classified as less from discontinued operations.

The Board of Directors in its meeting held on January 28, 2022 decided not to pursue the process of divertiment of NLSL and leverage its assets and resources of the company for its offerings in the education sector and house the CLO Business Undertaking under the Scheme as stated in noise 6 above. Consequently, as per lad A3 105, the revenue and expenses of NLSL's operations have been reclassified as continuing operations for the querter anded Jans 30, 2021.

- 8 The Holding Company on Pebruary 19, 2020 had approved the proposal of voluntary liquidation as shareholder of NIIT Institute of Process Excellence Lin (NIPE), wholly owned subsidiary, in accordance with applicable laws, as recommended by the loaset of directors of the subsidiary. The voluntary liquidation NPE is in progress.
- 9 The Geoup decided not to pursue new skills contrasts and decided to discontinue operations post completion of continuing commitments transferred from NIIT Yow Jyoti Limited during financial year 2019-20. Accordingly as per provisions of 2nd AS 105 Non-current assets held for sale and Discontinued Operations, the net results of such operations i.e. revenue minus expenses (including provision for claims relating to government projects) have been disclosed apparately as loss from discontinued operations.
- 10 The Group acquired TONs make in RPS Consulting Private Limited ("RPS") and the financial performance of RPS has been consolidated from acquisition i.e. October 1, 2021. Accordingly, the results of the current quarter are not comparable with the corresponding quarter ended June, 30 2021 ed from the date of
- 11 The Code on Social Security, 2020 (Code) relating to employee benefits during employment and post-employment benefits received Freedontial assess on September 2020. However, the date on which the Code will score and effect has not been notified. The Group will means the impact of the Code when it comes rein effect and will record any related impact in the period when the Code becomes effective.
- 12 The figures for the preceding quarter are the balancing figures between audited figures in respect of the full financial year up to March 31, 2022 and the wanted published year-to-date figures up to December 31, 2021, being the date of the end of the third quarter of the financial year which were subjected to limited review

13 Provious period/ year figures have been regrouped/ reclassified, to conform to surrent quarter's classification, wh

Piece : Gurugram Date : July 28, 2022

Viley K Thedeni



**Chartered** Accountants

2nd & 3rd Floor Golf View Corporate Tower - B Sector - 42, Sector Road Gurugram - 122 002, Haryana, India Tel : +01 124 681 6000

Independent Auditor's Review Report on the Quarterly and Year to Date Unaudited Standalone Financial Results of the Company Pursuant to the Regulation 33 of the SEBI (Listing Obligations and Disclosure Requirements) Regulations, 2015, as amended

Review Report to The Board of Directors NIIT Limited

- We have reviewed the accompanying statement of unaudited standalone financial results of NIIT Limited (the "Company") for the quarter ended June 30, 2022 and year to date from April 01, 2022 to June 30, 2022 (the "Statement") attached herewith, being submitted by the Company pursuant to the requirements of Regulation 33 of the SEBI (Listing Obligations and Disclosure Requirements) Regulations, 2015, as amended (the "Listing Regulations").
- 2. The Company's Management is responsible for the preparation of the Statement in accordance with the recognition and measurement principles laid down in Indian Accounting Standard 34, (Ind AS 34) "Interim Financial Reporting" prescribed under Section 133 of the Companies Act, 2013 as amended, read with relevant rules issued thereunder and other accounting principles generally accepted in India and in compliance with Regulation 33 of the Listing Regulations. The Statement has been approved by the Company's Board of Directors. Our responsibility is to express a conclusion on the Statement based on our review.
- 3. We conducted our review of the Statement in accordance with the Standard on Review Engagements (SRE) 2410, "Review of Interim Financial Information Performed by the Independent Auditor of the Entity" issued by the Institute of Chartered Accountants of India. This standard requires that we plan and perform the review to obtain moderate assurance as to whether the Statement is free of material misstatement. A review of interim financial information consists of making inquiries, primarily of persons responsible for financial and accounting matters, and applying analytical and other review procedures. A review is substantially less in scope than an audit conducted in accordance with Standards on Auditing and consequently does not enable us to obtain assurance that we would become aware of all significant matters that might be identified in an audit. Accordingly, we do not express an audit opinion.
- 4. Based on our review conducted as above, nothing has come to our attention that causes us to believe that the accompanying Statement, prepared in accordance with the recognition and measurement principles laid down in the aforesaid Indian Accounting Standards ('Ind AS') specified under Section 133 of the Companies Act, 2013 as amended, read with relevant rules issued thereunder and other accounting principles generally accepted in India, has not disclosed the information required to be disclosed in terms of the Listing Regulations, including the manner in which it is to be disclosed, or that it contains any material misstatement.

For S.R. BATLIBDI & ASSOCIATES LLP Chartered Accountants ICAI Firm regulation number: 101049W/E300004

jay Bachchani

Partner Membership No.: 400419 UDIN: 22400419ANTKHD4488

Place Gurugram Date July 28, 2022



 Barrison & Association LLP, a London's Partnership with LLP Identity No. 848-4295 Regt. Office: 22, Camar Street, Book IE. 3rd Flore, Rahate 700.016



Regil Office : Plot No. 85, Sector - 32, Ins Tel : +91 (124) 4293000 Fax : +91 Corporate Identity Nam	124) 4293333 Websit ber : L74999DL1981P svestors@nit.com	CO15865		s, encept per share data
Standalona	Financial Res	alt.	first as sutarios	a start be sur a out
Particulars	June 30, 2022	Proceeding 3 months ended March 31, 2022	Corresponding 3 months ended Jane 30, 2021	Previous year andel March 31, 2022
	Unandited	Audited (Refer note 10)	Unsudited	Audited
0	0	()	60	(5)
I loome	Cala I To To			
a) Revenue from operations	1,374.08		941.88	4,451.5
b) Other income	154.43	601.89	214.10	
Total income	1,528.51	1,788.32	1,155.98	5,984.9
2 Expenses a) Parchase of stock-in-trade	0.25	0.96	0.39	34
b) Changes in inventories of stock-in-tende			0.01	
c) Employee benefits expenses	737.26	641.03	549.56	
d) Professional & technical outsourcing expenses	373.05		250.25	
e) Finance Costs	2.33		2.79	93
f) Depreciation and amortisation expenses	49.14		54.05	
g) Other expenses	255.89		136.41	
Total expenses	1,417.92		993.46	
3 Profit before Exceptional items and Tax (1-2)	110.55		163.53	
4 Exceptional items (net) (Refer note 4)	(5.25)		162.52	(23.3
5 Profit before tex (2+4)	105.34	514,92	162.52	1,412.
6 Tez ezpense -Current lux	44.53	(32.32)	37,55	61.
-Deferred tax (credit) / charge	04.99		334	
Total tas espenae	9.94		40.00	
7 Profit for the period / year from continuing operations (5-6)	95.40		121.63	
	72.4	rupter	101/00	1,000
* Loss after tax from discontinued operations for the period / year (Refer	(15.28)	(1.28)	(27.86)	(38.9
Profit for the period / year (7+8)	80.12	707.52	93.77	1.03
10 Other comprehensive (loss) / income (set of tax) for the period / year		191,34	26.0	1000
(i) Izena that will not be reclassified to profit or loss	7.97	0235	0.42	(50.0
(ii) Items that will be reclassified to profit or loss	(15.71)		(6.64)	0.4
Tetal (Hil)	(7.79)	(41.58)	(6.22)	
11 Total comprehensive income for the period / year (9+10)	72.33	661.94	17.5	1,371
12 Paid-up equity share capital	268.14	267.74	265.64	267.
(face value of Rs. 2 such, fully peid)				A CONTRACTOR OF
13 Reserves excluding revaluation reserves		and the second second	the set of the	ו.פכנו
14 Earnings Per Share for Continuing Operations (in Ra.): (Face value of Ra. 2-) (Not annualised for the quarter)	1		Same.	
- Danis	0.71		0.51	
- Diluted 15 Loss Per Share for Discontinued Operations (in Ra.):	0.65	1 10	0.81	140
(Face value of Rs. 2-) (Not annualised for the quarter)	10.00	131	-7/18-31-2-167	Charles and
- Banic	(0.11	(0.01)	(0.20	(0.2
- Diluted	(0.11		(0.20	(0.3
16 Earnings Per Share for Continuing and Discontinued Operations (in Rs.)		La		1.1.1
(Face value of Ra. 2-) (Not annualised for the quarter)	Sec.			and the local data
- Basic	0.66		0.61	
- Diluted	0,51	5.12	0.61	10.





## NIIT Limited

Regd Office : Plot No. 85, Sector - 32, Institutional Area, Oarogram - 122001 (Haryana) India Tel : +91 (124) 4239000 Fac : +91 (124) 429333 Website : http://www.nitt.com Corporate Identity Number : L74899DL1881FLC015865 Email : investors/Bnitt.com

## Notes to the Standalone Pinancial Resultat-

1 The above results were reviewed by Audit Committee and approved by the Board of Directors at its meeting held on July 28, 2022.

2 The standalone financial results have been prepared in accordance with applicable Indian Accounting Standards as prescribed under section 133 of the Companie Act 2013 read with rule 3 of the Companies (Indian Accounting Standards) Rules 2015 and Amended Rules, 2016.

3 During the quarter, under the Employee Stock Option Plan 2005 (ESOF-2003), 199,336 options were exercised and 6,989,558 options remained outstanding as on June 30, 2022.

4 Exceptional items in Standalone Financial Results include the following:

(Rs. in Millions)					
Particulars	3 months ended June 30, 2022	Preceding 3 months ended March 31, 2022	Corresponding 3 months ended June 30, 2021	Previous year ended March 31, 2022	
	Unsudited	Andited (Refer note 10)	Unandlind	Andited	
Expenses :			Contraction of the second	-	
Legal and Professional cost towards acquisition	(0.89)	(0.79)	10. A 10.	(3.85)	
Legal and Professional cost towards Scheme of Arrangement (Refer note 6)	(4.36)	(14.06)	and the state	(19.50)	
Total	(5.25)	(14.85)	1 1 1 1 1 1 1 1 1 1 1 1 1 1 1 1 1 1 1	(23.35)	

5 The Company provides Education & Training Services as a single segment. Its operations and performance are viewed and evaluated by management as a single unit i.e. Learning Business. Therefore, the business of the Company is considered as Single Segment in the context of Ind AS 108 - "Operating Segments".

6 The Board of Directors of the Company, in its meeting held on January 28, 2022 approved a Composite Scheme of Arrangement under section 230 to 232 and other applicable provisions of the Companyine Act 2013 between NIIT Limited (Transferor Company) and NIIT Learning Systems Limited (Formerly known as Mindchampion Learning Systems Limited) (Transfere Company) a wholly owned subsidiary of the Company and their respective shareholders and creditors ("Scheme"). The Scheme inter-alia provides for, (i) Transfere Company held by Transfere Company, (ii) Reduction of Share Capital of Transfere Company held by Transferor Company, (iii) Issuance and allotment of shares by the Transferee Company to the shareholders of Transferer Company in consideration of transfer of CLO Business undertaking.

The Appointed Date for the Scheme is April 1, 2022 or such other date as directed by the Horble Chandigarh Bench of the National Company Law Tribunal ("NCLT"). The Scheme is subject to receipt of regulatory and other approvals inter-alia approval from BSE Limited, National Stock Exchange of India Limited, SEBL shareholders, creditors, NCLT and others, as may be applicable. During the quarter, the Company has filed the Scheme with NCLT.

Pending regulatory approvals and other compliances, the financial results of the Company does not incorporate impact of the Scheme. Expenses related to the Scheme have been recognised as an exceptional item in the standalone financial results. The above results for the quarter ended Jane 30, 2022 includes revenue from operations of Rs. 928.81 Million from CLO Business Undertaking.

7 The Company on February 19, 2020 had approved the proposal of voluntary liquidation as shareholder of NIIT Institute of Process Excellence Limited (NIFE) wholly owned subsidiary, in accordance with applicable laws, as recommended by the board of directors of the subsidiary. The voluntary liquidation of NIPE is in progress.

8 The Company decided not to pursue new skills contracts and decided to discontinue operations post completion of continuing commitments transferred from NIIT Yuva Jyoti Limited during the financial year 2019-20. Accordingly as per provisions of Ind AS 105 - "Non-current samets held for sale and Discontinued Operations", the net results of such operations i.e. reverse minus expenses (including provision for claims relating to government projects) have been disclosed separately as loss from discontinued operations.

9 The Code on Social Security, 2020 ('Code') relating to employee benefits during employment and post-employment benefits received Presidential assert in September 2020. However, the date on which the Code will come into effect has not been notified. The Company will assess the impact of the Code when it comes into effect and will record any mining impact in the period when the Code becomes effective.

10 The figures for the preceding quarter are the balancing figures between audited figures in respect of the full financial year up to March 31, 2022 and the unaudited published year-to-date figures up to December 31, 2021, being the date of the end of the third quarter of the financial year which were subjected to limited review.

11 Previous period' year figures have been regrouped' reclassified, to conform to current quarter's classification, wherever required.



A Managing D d.

a



## INDEPENDENT AUDITOR'S REPORT

To the Members of NIIT Learning Systems Limited (Formerly known as Mindchampion Learning Systems Limited

## Report on the Audit of the Ind AS Financial Statements

## Opinion

We have audited the accompanying Ind AS financial statements of NIIT Learning System Limited (Formerly known as Mindchampion Learning Systems Limited) ("the Company"), which comprise the Balance sheet as at March 31 2022, the Statement of Profit and Loss, including the statement of Other Comprehensive Income, the Cash Flow Statement and the Statement of Changes in Equity for the year then ended, and notes to the Ind AS financial statements, including a summary of significant accounting policies and other explanatory information.

In our opinion and to the best of our information and according to the explanations given to us, the aforesaid Ind-AS financial statements give the information required by the Companies Act, 2013, as amended ("the Act") in the manner so required and give a true and fair view in conformity with the accounting principles generally accepted in India, of the state of affairs of the Company as at March 31, 2022, its loss including other comprehensive gain, its cash flows and the changes in equity for the year ended on that date.

## **Basis for Opinion**

We conducted our audit of the Ind-AS financial statements in accordance with the Standards on Auditing (SAs), as specified under section 143(10) of the Act. Our responsibilities under those Standards are further described in the 'Auditor's Responsibilities for the Audit of the Ind AS Financial Statements' section of our report. We are independent of the Company in accordance with the 'Code of Ethics' issued by the Institute of Chartered Accountants of India together with the ethical requirements that are relevant to our audit of the financial statements under the provisions of the Act and the Rules thereunder, and we have fulfilled our other ethical responsibilities in accordance with these requirements and the Code of Ethics. We believe that the audit evidence we have obtained is sufficient and appropriate to provide a basis for our audit opinion on the Ind AS financial statements.

## Information Other than the Financial Statements and Auditor's Report Thereon

The Company's Board of Directors is responsible for the other information. The other information comprises the information included in the Annual report, but does not include the Ind AS financial statements and our auditor's report thereon.

Our opinion on the Ind AS financial statements does not cover the other information and we do not express any form of assurance conclusion thereon.

In connection with our audit of the Ind AS financial statements, our responsibility is to read the other information and, in doing so, consider whether such other information is materially inconsistent with the financial statements or our knowledge obtained in the audit or otherwise appears to be materially misstated. If, based on the work we have performed, we conclude that there is a material misstatement of this other information, we are required to report that fact. We have nothing to report in this regard.

## **Responsibility of Management for the Ind AS Financial Statements**



The Company's Board of Directors is responsible for the matters stated in section 134(5) of the Act with respect to the preparation of these Ind AS financial statements that give a true and fair view of the financial position, financial performance including other comprehensive income, cash flows and changes in equity of the Company in accordance with the accounting principles generally accepted in India, including the Indian Accounting Standards (Ind AS) specified under section 133 of the Act read with the Companies (Indian Accounting Standards) Rules, 2015, as amended. This responsibility also includes maintenance of adequate accounting records in accordance with the provisions of the Act for safeguarding of the assets of the Company and for preventing and detecting frauds and other irregularities; selection and application of appropriate accounting policies; making judgments and estimates that are reasonable and prudent; and the design, implementation and maintenance of adequate internal financial controls, that were operating effectively for ensuring the accuracy and completeness of the accounting records, relevant to the preparation and presentation of the Ind AS financial statements that give a true and fair view and are free from material misstatement, whether due to fraud or error.

In preparing the Ind AS financial statements, management is responsible for assessing the Company's ability to continue as a going concern, disclosing, as applicable, matters related to going concern and using the going concern basis of accounting unless management either intends to liquidate the Company or to cease operations, or has no realistic alternative but to do so.

Those Board of Directors are also responsible for overseeing the Company's financial reporting process.

## Auditor's Responsibilities for the Audit of the Ind AS Financial Statements

Our objectives are to obtain reasonable assurance about whether the Ind AS financial statements as a whole are free from material misstatement, whether due to fraud or error, and to issue an auditor's report that includes our opinion. Reasonable assurance is a high level of assurance, but is not a guarantee that an audit conducted in accordance with SAs will always detect a material misstatement when it exists. Misstatements can arise from fraud or error and are considered material if, individually or in the aggregate, they could reasonably be expected to influence the economic decisions of users taken on the basis of these Ind AS financial statements.

As part of an audit in accordance with SAs, we exercise professional judgment and maintain professional skepticism throughout the audit. We also:

- Identify and assess the risks of material misstatement of the Ind AS financial statements, whether due to
  fraud or error, design and perform audit procedures responsive to those risks, and obtain audit evidence
  that is sufficient and appropriate to provide a basis for our opinion. The risk of not detecting a material
  misstatement resulting from fraud is higher than for one resulting from error, as fraud may involve
  collusion, forgery, intentional omissions, misrepresentations, or the override of internal control.
- Obtain an understanding of internal control relevant to the audit in order to design audit procedures that
  are appropriate in the circumstances. Under section 143(3)(i) of the Act, we are also responsible for
  expressing our opinion on whether the Company has adequate internal financial controls with reference
  to financial statements in place and the operating effectiveness of such controls.
- Evaluate the appropriateness of accounting policies used and the reasonableness of accounting estimates and related disclosures made by management.
- Conclude on the appropriateness of management's use of the going concern basis of accounting and, based
  on the audit evidence obtained, whether a material uncertainty exists related to events or conditions that
  may cast significant doubt on the Company's ability to continue as a going concern. If we conclude that a
  material uncertainty exists, we are required to draw attention in our auditor's report to the related
  disclosures in the financial statements or, if such disclosures are inadequate, to modify our opinion. Our
  conclusions are based on the audit evidence obtained up to the date of our auditor's report. However,



future events or conditions may cause the Company to cease to continue as a going concern.

• Evaluate the overall presentation, structure and content of the Ind-AS financial statements, including the disclosures, and whether the Ind-AS financial statements represent the underlying transactions and events in a manner that achieves fair presentation.

We communicate with those charged with governance regarding, among other matters, the planned scope and timing of the audit and significant audit findings, including any significant deficiencies in internal control that we identify during our audit.

We also provide those charged with governance with a statement that we have complied with relevant ethical requirements regarding independence, and to communicate with them all relationships and other matters that may reasonably be thought to bear on our independence, and where applicable, related safeguards.

## **Report on Other Legal and Regulatory Requirements**

- 1. As required by the Companies (Auditor's Report) Order, 2020 ("the Order"), issued by the Central Government of India in terms of sub-section (11) of section 143 of the Act, we give in the "Annexure 1" a statement on the matters specified in paragraphs 3 and 4 of the Order.
- 2. As required by Section 143(3) of the Act, we report that:
  - (a) We have sought and obtained all the information and explanations which to the best of our knowledge and belief were necessary for the purposes of our audit;
  - (b) In our opinion, proper books of account as required by law have been kept by the Company so far as it appears from our examination of those books;
  - (c) The Balance Sheet, the Statement of Profit and Loss including the Statement of Other Comprehensive Income, the Cash Flow Statement and Statement of Changes in Equity dealt with by this Report are in agreement with the books of account ;
  - (d) In our opinion, the aforesaid Ind AS financial statements comply with the Accounting Standards specified under Section 133 of the Act, read with Companies (Indian Accounting Standards) Rules, 2015, as amended;
  - (e) On the basis of the written representations received from the directors as on March 31, 2022 taken on record by the Board of Directors, none of the directors is disqualified as on March 31, 2022 from being appointed as a director in terms of Section 164 (2) of the Act;
  - (f) With respect to the adequacy of the internal financial controls with reference to these Ind AS financial statements and the operating effectiveness of such controls, refer to our separate Report in "Annexure 2" to this report;
  - (g) In our opinion, the managerial remuneration for the year ended March 31, 2022 has been paid / provided by the Company to its directors in accordance with the provisions of section 197 read with Schedule V to the Act;
  - (h) With respect to the other matters to be included in the Auditor's Report in accordance with Rule 11 of the Companies (Audit and Auditors) Rules, 2014, as amended in our opinion and to the best of our information and according to the explanations given to us:
    - i. The Company has disclosed the impact of pending litigations on its financial position in its Ind AS financial statements Refer Note 29 to the Ind-AS financial statements;



- ii. The Company did not have any long-term contracts including derivative contracts for which there were any material foreseeable losses;
- iii. There were no amounts which were required to be transferred to the Investor Education and Protection Fund by the Company;
- a) The management has represented that, to the best of its knowledge and belief, other than as disclosed in the note 33 (i) to the Ind-AS financial statements, no funds have been advanced or loaned or invested (either from borrowed funds or share premium or any other sources or kind of funds) by the company to or in any other person(s) or entity(ies), including foreign entities ("Intermediaries"), with the understanding, whether recorded in writing or otherwise, that the Intermediary shall, whether, directly or indirectly lend or invest in other persons or entities identified in any manner whatsoever by or on behalf of the company ("Ultimate Beneficiaries") or provide any guarantee, security or the like on behalf of the Ultimate Beneficiaries;

b) The management has represented that, to the best of its knowledge and belief, other than as disclosed in the note 33 (ii) to the Ind-AS financial statements, no funds have been received by the company from any person(s) or entity(ies), including foreign entities ("Funding Parties"), with the understanding, whether recorded in writing or otherwise, that the company shall, whether, directly or indirectly, lend or invest in other persons or entities identified in any manner whatsoever by or on behalf of the Funding Party ("Ultimate Beneficiaries") or provide any guarantee, security or the like on behalf of the Ultimate Beneficiaries; and

c) Based on such audit procedures that were considered reasonable and appropriate in the circumstances, nothing has come to our notice that has caused us to believe that the representations under sub-clause (a) and (b) contain any material misstatement.

v. No dividend has been declared or paid during the year by the Company.

For **S.R. Batliboi & Associates LLP** Chartered Accountants ICAI Firm Registration Number: 101049W/E300004

## Sd/-

**per Sanjay Bachchani** Partner Membership Number: 400419

UDIN: 22400419AIZQCE3856 Place of Signature: Gurugram Date: May 14, 2022



Annexure 1 referred to in paragraph under heading "Report on other legal and regulatory requirements" of our report of even date

## Re: NIIT Learning Systems Limited (Formerly known as Mindchampion Learning Systems Limited) ("The Company")

i. (a) (A) The Company has maintained proper records showing full particulars, including quantitative details and situation of Property, Plant and Equipment.

(a) (B) The Company has maintained proper records showing full particulars of intangibles assets.

(b) The property, plant and equipment are physically verified by the management according to a phased programme designed to cover all the items over a period of two years which, in our opinion, is reasonable having regards to the size of the Company and nature of its assets. Pursuant to the programme, a portion of property, plant and equipment has been physically verified by the Management during the year and no material discrepancies have been noted on such verification.

(c) There is no immovable property held by the Company and accordingly, the requirement to report on clause 3(i)(c) of the Order is not applicable to the Company.

(d) The Company has not revalued its Property, Plant and Equipment (including Right of use assets) or intangible assets during the year ended March 31, 2022.

(e) There are no proceedings initiated or are pending against the Company for holding any benami property under the Prohibition of Benami Property Transactions Act, 1988 and rules made thereunder.

 ii. (a) The management has conducted physical verification of inventory at reasonable intervals during the year. In our opinion the coverage and the procedure of such verification by the management is appropriate. No discrepancies of 10% or more in aggregate for each class of inventory were noticed on such physical verification. There was no inventory lying with third parties.

(b) The Company has not been sanctioned working capital limits in excess of Rs. five crores in aggregate from banks or financial institutions during any point of time of the year on the basis of security of current assets. Accordingly, the requirement to report on clause 3(ii)(b) of the Order is not applicable to the Company.

iii. (a) During the year the Company has not provided loans, advances in the nature of loans, stood guarantee or provided security to companies, firms, Limited Liability Partnerships or any other parties. Accordingly, the requirement to report on clause 3(iii)(a) of the Order is not applicable to the Company.

(b) During the year the Company has not made investments, provided guarantees, provided security and granted loans and advances in the nature of loans to companies, firms, Limited Liability Partnerships or any other parties. Accordingly, the requirement to report on clause 3(iii)(b) of the Order is not applicable to the Company.

(c) The Company has not granted loans and advances in the nature of loans to companies, firms, Limited Liability Partnerships or any other parties. Accordingly, the requirement to report on clause 3(iii)(c) of the Order is not applicable to the Company.

(d) The Company has not granted loans or advances in the nature of loans to companies, firms, Limited Liability Partnerships or any other parties. Accordingly, the requirement to report on clause 3(iii)(d) of the Order is not applicable to the Company.



(e) There were no loans or advance in the nature of loan granted to companies, firms, Limited Liability Partnerships or any other parties. Accordingly, the requirement to report on clause 3(iii)(e) of the Order is not applicable to the Company.

(f) The Company has not granted any loans or advances in the nature of loans, either repayable on demand or without specifying any terms or period of repayment to companies, firms, Limited Liability Partnerships or any other parties. Accordingly, the requirement to report on clause 3(iii)(f) of the Order is not applicable to the Company.

- iv. There are no loans, investments, guarantees, and security in respect of which provisions of sections 185 and 186 of the Act are applicable and accordingly, the requirement to report on clause 3(iv) of the Order is not applicable to the Company.
- v. The Company has neither accepted any deposits from the public nor accepted any amounts which are deemed to be deposits within the meaning of sections 73 to 76 of the Act and the rules made thereunder, to the extent applicable. Accordingly, the requirement to report on clause 3(v) of the Order is not applicable to the Company.
- vi. The Central Government has not specified the maintenance of cost records under section 148(1) of the Act for the products of the Company.
- vii. (a) The Company is regular in depositing with appropriate authorities undisputed statutory dues including goods and services tax, provident fund, employees' state insurance, income-tax, sales-tax, value added tax, cess and other statutory dues applicable to it. The provisions relating to duty of customs, duty of excise and service tax are not applicable to the Company. According to the information and explanations given to us and based on audit procedures performed by us, no undisputed amounts payable in respect of these statutory dues were outstanding, at the year end, for a period of more than six months from the date they became payable.

(b) The dues of value added tax and sales tax have not been deposited on account of any dispute, are as follows:

Name of the statute	Nature of the dues	Amount (Rs. in thousands)	Period to which the amount relates	Forum where the dispute is pending
Haryana Value	Value added tax	19,423	2016-17	Joint
Added Tax Act	and sales tax			Commissioner
2003				excise and taxation

- viii. The Company has not surrendered or disclosed any transaction, previously unrecorded in the books of account, in the tax assessments under the Income Tax Act, 1961 as income during the year. Accordingly, the requirement to report on clause 3(viii) of the Order is not applicable to the Company.
- ix. (a) The Company did not have any outstanding loans or borrowings or interest thereon due to any lender during the year. Accordingly, the requirement to report on clause ix(a) of the Order is not applicable to the Company.

(b) The Company has not been declared wilful defaulter by any bank or financial institution or government or any government authority.

(c) The Company did not have any term loans outstanding during the year hence, the requirement to report on clause (ix)(c) of the Order is not applicable to the Company.

(d) The Company did not raise any funds during the year hence, the requirement to report on clause (ix)(d) of the Order is not applicable to the Company.



(e) The Company does not have any subsidiary, associate or joint venture. Accordingly, the requirement to report on clause 3(ix)(e) of the Order is not applicable to the Company.

(f) The Company does not have any subsidiary, associate or joint venture. Accordingly, the requirement to report on Clause 3(ix)(f) of the Order is not applicable to the Company.

x. (a) The Company has not raised any money during the year by way of initial public offer / further public offer (including debt instruments) hence, the requirement to report on clause 3(x)(a) of the Order is not applicable to the Company.

(b) The Company has not made any preferential allotment or private placement of shares /fully or partially or optionally convertible debentures during the year under audit and hence, the requirement to report on clause 3(x)(b) of the Order is not applicable to the Company.

xi. (a) No fraud by the Company or no fraud on the Company has been noticed or reported during the year.

(b) During the year, no report under sub-section (12) of section 143 of the Act has been filed by secretarial auditor and by us in Form ADT - 4 as prescribed under Rule 13 of Companies (Audit and Auditors) Rules, 2014 with the Central Government. The requirement to appoint cost auditor is not applicable to the Company.

(c) As represented to us by the management, there are no whistle blower complaints received by the Company during the year.

xii. (a) The Company is not a nidhi Company as per the provisions of the Act. Therefore, the requirement to report on clause 3(xii)(a) of the Order is not applicable to the Company.

(b) The Company is not a nidhi company as per the provisions of the Act. Therefore, the requirement to report on clause 3(xii)(b) of the Order is not applicable to the Company.

(c) The Company is not a nidhi company as per the provisions of the Act. Therefore, the requirement to report on clause 3(xii)(c) of the Order is not applicable to the Company.

- xiii. Transactions with the related parties are in compliance with sections 177 and 188 of the Act where applicable and the details have been disclosed in the notes to the financial statements, as required by the applicable accounting standards.
- xiv. (a) The Company has an internal audit system commensurate with the size and nature of its business.

(b) The internal audit reports of the Company issued till the date of the audit report, for the period under audit have been considered by us.

- xv. The Company has not entered into any non-cash transactions with its directors or persons connected with its directors and hence requirement to report on clause 3(xv) of the Order is not applicable to the Company.
- xvi. (a) The provisions of section 45-IA of the Reserve Bank of India Act, 1934 (2 of 1934) are not applicable to the Company. Accordingly, the requirement to report on clause (xvi)(a) of the Order is not applicable to the Company.

(b) The Company has not conducted any Non-Banking Financial or Housing Finance activities without obtaining a valid Certificate of Registration (CoR) from the Reserve Bank of India as per the Reserve Bank of India Act, 1934.

(c) The Company is not a Core Investment Company as defined in the regulations made by Reserve Bank of India. Accordingly, the requirement to report on clause 3(xvi)(c) of the Order is not applicable to the Company.



(d) There are no other Companies part of the Group, hence, the requirement to report on clause 3(xvi)(d) of the Order is not applicable to the Company.

- xvii. The Company has incurred cash losses amounting to Rs. 13,412 thousand in the current year and amounting to Rs. 90,792 thousand in the immediately preceding financial year respectively.
- xviii. There has been no resignation of the statutory auditors during the year and accordingly requirement to report on Clause 3(xviii) of the Order is not applicable to the Company.
- xix. On the basis of the financial ratios disclosed in note 33 to the financial statements, the ageing and expected dates of realization of financial assets and payment of financial liabilities, other information accompanying the financial statements, our knowledge of the Board of Directors and management plans and based on our examination of the evidence supporting the assumptions and considering the Company's current liabilities exceeds the current assets by Rs. 18,464 thousand, the Company has obtained the letter of financial support from the Holding Company, nothing has come to our attention, which causes us to believe that Company is not capable of meeting its liabilities, existing at the date of balance sheet, as and when they fall due within a period of one year from the balance sheet date. We, further state that this is not an assurance as to the future viability of the Company and our reporting is based on the facts up to the date of the audit report and we neither give any guarantee nor any assurance that all liabilities falling due within a period of one year from the balance sheet date, will get discharged by the Company as and when they fall due.
- xx. The provisions of Section 135 of the Act are not applicable to the Company and accordingly, the requirement to report on clause xx(a) and xx(b) of the Order are not applicable to the Company.

## For S.R. Batliboi & Associates LLP

Chartered Accountants ICAI Firm registration number: 101049W/E300004

Sd/**per Sanjay Bachchani** Partner Membership Number: 400419

UDIN: 22400419AIZQCE3856 Place of Signature: Gurugram Date: May 14, 2022



# ANNEXURE 2 TO THE INDEPENDENT AUDITOR'S REPORT OF EVEN DATE ON THE IND AS FINANCIAL STATEMENTS OF NIIT LEARNING SYSTEMS LIMITED (FORMERLY KNOWN AS MINDCHAMPIION LEARNING SYSTEMS Limited)

## Report on the Internal Financial Controls under Clause (i) of Sub-section 3 of Section 143 of the Companies Act, 2013 ("the Act")

We have audited the internal financial controls with reference to Ind AS financial statements of NIIT Learning Systems Limited (Formerly known as Mindchampion Learning Systems Limited) ("the Company") as of March 31, 2022 in conjunction with our audit of the Ind AS financial statements of the Company for the year ended on that date.

## Management's Responsibility for Internal Financial Controls

The Company's Management is responsible for establishing and maintaining internal financial controls based on the internal control over financial reporting criteria established by the Company considering the essential components of internal control stated in the Guidance Note on Audit of Internal Financial Controls Over Financial Reporting issued by the Institute of Chartered Accountants of India ("ICAI"). These responsibilities include the design, implementation and maintenance of adequate internal financial controls that were operating effectively for ensuring the orderly and efficient conduct of its business, including adherence to the Company's policies, the safeguarding of its assets, the prevention and detection of frauds and errors, the accuracy and completeness of the accounting records, and the timely preparation of reliable financial information, as required under the Companies Act, 2013.

## Auditor's Responsibility

Our responsibility is to express an opinion on the Company's internal financial controls with reference to these Ind AS financial statements based on our audit. We conducted our audit in accordance with the Guidance Note on Audit of Internal Financial Controls Over Financial Reporting (the "Guidance Note") and the Standards on Auditing, as specified under section 143(10) of the Act, to the extent applicable to an audit of internal financial controls, both issued by ICAI. Those Standards and the Guidance Note require that we comply with ethical requirements and plan and perform the audit to obtain reasonable assurance about whether adequate internal financial controls operated effectively in all material respects.

Our audit involves performing procedures to obtain audit evidence about the adequacy of the internal financial controls with reference to these Ind AS financial statements and their operating effectiveness. Our audit of internal financial controls with reference to Ind AS financial statements included obtaining an understanding of internal financial controls with reference to these Ind AS financial statements, assessing the risk that a material weakness exists, and testing and evaluating the design and operating effectiveness of internal control based on the assessed risk. The procedures selected depend on the auditor's judgement, including the assessment of the risks of material misstatement of the financial statements, whether due to fraud or error.

We believe that the audit evidence we have obtained is sufficient and appropriate to provide a basis for our audit opinion on the Company's internal financial controls with reference to these Ind AS financial statements.

### Meaning of Internal Financial Controls With Reference to these Ind AS Financial Statements

A company's internal financial controls with reference to Ind AS financial statements is a process designed to provide reasonable assurance regarding the reliability of financial reporting and the preparation of financial statements for external purposes in accordance with generally accepted accounting principles. A company's internal financial controls with reference to Ind AS financial statements includes those policies and procedures that (1) pertain to the maintenance of records that, in reasonable detail, accurately and fairly reflect the transactions and dispositions of the assets of the company; (2) provide reasonable assurance that transactions are recorded as necessary to permit preparation of financial statements in accordance with generally accepted accounting principles, and that receipts and expenditures of the company are being made only in accordance with authorisations of management and directors of the company; and (3) provide reasonable assurance



regarding prevention or timely detection of unauthorised acquisition, use, or disposition of the company's assets that could have a material effect on the financial statements.

## Inherent Limitations of Internal Financial Controls With Reference to Ind AS Financial Statements

Because of the inherent limitations of internal financial controls with reference to Ind AS financial statements, including the possibility of collusion or improper management override of controls, material misstatements due to error or fraud may occur and not be detected. Also, projections of any evaluation of the internal financial controls with reference to Ind AS financial statements to future periods are subject to the risk that the internal financial control with reference to Ind AS financial statements may become inadequate because of changes in conditions, or that the degree of compliance with the policies or procedures may deteriorate.

## Opinion

In our opinion, the Company has, in all material respects, adequate internal financial controls with reference to Ind AS financial statements and such internal financial controls with reference to Ind AS financial statements were operating effectively as at March 31, 2022, based on the internal control over financial reporting criteria established by the Company considering the essential components of internal control stated in the Guidance Note issued by the ICAI.

For **S.R. Batliboi & Associates LLP** Chartered Accountants ICAI Firm Registration Number: 101049W/E300004

**Sd/per Sanjay Bachchani** Partner Membership Number: 400419

UDIN: 22400419AIZQCE3856 Place of Signature: Gurugram Date: May 14, 2022



#### NIIT LEARNING SYSTEMS LIMITED (Formerly Known as Mindchampion Learning Systems Limited) CIN: U72200HR2001PLC099478 Balance Sheet as at March 31, 2022

(All amounts in Rs. thousands, unless stated otherwise) As at March 31, 2022 March 31, 2021 Notes ASSETS Non-current assets Property, plant and equipment 54.37 321.83 3 0.04 Intangible assets 4 Right-of-use assets 5(ii) 316.77 177.53 Financial assets Trade receivables 68.75 7(ii) Other financial assets 7(iii) 20,321.80 20,898.56 Income Tax Assets (net) 21,072.04 8 Total non-current assets 41.764.98 21,466.71 Current assets 5.418.35 17.195.13 9 Inventories Financial assets Investments 7(i) 68 820 08 46 929 05 Trade receivables 7(ii) 35.025.01 59,214.11 Cash and cash equivalents 7(iv) 1,322.48 16.451.26 Bank balances other than above 7(v) 7,000.00 Other financial assets 7(iii) 1.289.70 1,562.28 Other current assets 10 7,410.70 10,231.66 Total current assets 119,286.32 158,583.49 TOTAL ASSETS 161,051.30 180,050.20 EQUITY AND LIABILITIES EOUITY Equity share capital 11 1,155,640.72 1,155,640.72 Other equity (1,275,056.86) Reserves and surplus 12(i) (1.270.654.27)142,717.18 Other reserves 12(ii) 142,717.18 TOTAL EQUITY 23.301.04 27,703.63 LIABILITIES Non-current liabilities Other non-current liabilities 5.21 15 Total non-current liabilities 5.21 Current liabilities Financial liabilities Lease Liabilities 5(ii) 317.97 183.69 Trade payables 13(i) (a) Total outstanding dues of micro enterprises and small enterprises 87.64 (b) Total outstanding dues of Creditors other than Micro enterprises & 105,195.90 108,582.63 small enterprises Other financial liabilities 13(ii) 8,696,75 11.624.31 Provisions 14 6,567.51 10,135.71 Other current liabilities 15 16,884.49 21,815.02 Total current liabilities 137,750.26 152,341.36 TOTAL LIABILITIES 137,750.26 152,346.57 TOTAL EQUITY AND LIABILITIES 161,051.30 180,050.20

The accompanying notes form an integral part of these financial statements. As per our report of even date.

#### For S.R. Batliboi & Associates LLP

Chartered Accountants Firm Registration No: 101049W/E300004

Sanjay Bachchani Partner Membership No. 400419

Place: Gurugram Date: May 14, 2022 For and on behalf of the Board of Directors of NIIT Learning Systems Limited (Formerly Known as Mindchampion Learning Systems Limited)

P Rajendran Director DIN - 00042531 Vijay K Thadani Director DIN - 00042527

Siddharth Nath

Company Secretary

Sanjay Kumar Jain Chief Financial Officer

Place: Gurugram Date: May 14, 2022



Statement of Profit and Loss for the year ended March 31, 2022

	(All amounts in Rs. thousands, unless stated other Year ended			
	Notes			
Income	Notes _	March 31, 2022	March 31, 2021	
Revenue from operations	16	91,121.85	130,245.37	
Other income	10	15,939.74	15,564.61	
Total Income		107,061.59	145,809.98	
	-	,		
Expenses Purchase of stock-in-trade		1,093.89	7,552.86	
Changes in inventories of stock-in-trade	9	11,776.78	9,110.05	
Professional & technical outsourcing expenses	9	17,861.76	19,504.30	
Employee benefits expenses	18	65,948.20	145,467.20	
Finance costs	19	53.39	17,913.64	
Depreciation and amortisation expense	3, 4 & 5 (ii)	432.84	8,105.61	
Other expenses	20	14,150.30	56,861.26	
Total Expenses	-	111,317.16	264,514.92	
Loss before exceptional items and tax	_	(4,255.57)	(118 704 04)	
•	-		(118,704.94)	
Exceptional items (net)	22	(295.00)	(41,764.94)	
Loss before Tax	_	(4,550.57)	(160,469.88)	
Income tax expense:	23			
Current tax	_	271.02	774.94	
Total Tax Expenses	_	271.02	774.94	
Loss for the year	-	(4,821.59)	(161,244.82)	
Other comprehensive income				
Items that will not be reclassified subsequently to profit or loss				
a) Remeasurement of the defined benefit obligation	26	419.00	5,754.00	
b) Income tax effect	_	-	-	
Total other comprehensive income for the year, net of tax	-	419.00	5,754.00	
Total comprehensive loss for the year	-	(4,402.59)	(155,490.82)	
Loss per equity share	27			
(Face Value Rs. 10/- each):	27			
-Basic		(0.04)	(1.72)	
-Diluted		(0.04)	(1.72)	

The accompanying notes form an integral part of these financial statements. As per our report of even date.

For S.R. Batliboi & Associates LLP	For and on behalf of the Board of Directors of
Chartered Accountants	NIIT Learning Systems Limited
Firm Registration No: 101049W/E300004	(Formerly Known as Mindchampion Learning Systems Limited)

Sanjay Bachchani Partner Membership No. 400419 P Rajendran Director DIN - 00042531 Vijay K Thadani Director DIN - 00042527

Sanjay Kumar Jain Chief Financial Officer Siddharth Nath Company Secretary

Place: Gurugram Date: May 14, 2022

Place: Gurugram Date: May 14, 2022

233



## NIIT LEARNING SYSTEMS LIMITED (Formerly Known as Mindchampion Learning Systems Limited) CIN: U72200HR2001PLC099478 Statement of changes in equity for the year ended March 31, 2022

the year ended March 31, 2022

(All amounts in Rs. thousands, unless stated otherwise)

a) Equity Share Capital	Numbers	Amount
	rumbers	Amount
Equity share of Rs. 10 each issued, subscribed and fully paid		
Balance at April 1, 2020	69,064,072	690,640.72
Issue of equity share capital	46,500,000	465,000.00
Balance at March 31, 2021	115,564,072	1,155,640.72
Balance at April 1, 2021	115,564,072	1,155,640.72
Issue of equity share capital	-	-
Balance at March 31, 2022	115,564,072	1,155,640.72

b) Other Equity	Reserves an	nd surplus	Other reserves	Total
	Securities premium	Retained earnings	Other reserves	Total
Balance as at April 1, 2020	20,000.00	(1,135,163.45)	146,317,18	(968,846.27)
Loss for the year		(161,244.82)	- -	(161,244.82)
Other comprehensive income (net of tax)	-	5,754.00	-	5,754.00
Expenses for issue of equity share capital	-	-	(3,600.00)	(3,600.00)
Total Comprehensive loss for the year	-	(155,490.82)	(3,600.00)	(159,090.82)
Balance as at March 31, 2021	20,000.00	(1,290,654.27)	142,717.18	(1,127,937.09)
Balance as at April 1, 2021	20,000.00	(1,290,654.27)	142,717.18	(1,127,937.09)
Loss for the year	-	(4,821.59)	-	(4,821.59)
Other comprehensive income (net of tax)	-	419.00	-	419.00
Total Comprehensive loss for the year	-	(4,402.59)	-	(4,402.59)
Balance as at March 31, 2022	20,000.00	(1,295,056.86)	142,717.18	(1,132,339.68)

The accompanying notes form an integral part of these financial statements. As per our report of even date.

For S.R. Batliboi & Associates LLP Chartered Accountants Firm Registration No: 101049W/E300004

Sanjay Bachchani Partner Membership No. 400419

Place: Gurugram Date: May 14, 2022 For and on behalf of the Board of Directors of NIIT Learning Systems Limited (Formerly Known as Mindchampion Learning Systems Limited)

P Rajendran Director DIN - 00042531 Vijay K Thadani Director DIN - 00042527

Sanjay Kumar Jain Chief Financial Officer

Place: Gurugram Date: May 14, 2022 Siddharth Nath Company Secretary



Statement of Cash Flow for the year ended March 31, 2022

(All amounts in Rs. thousands, unless stated otherwise)

	Year ended		
-	March 31, 2022	March 31, 2021	
A. Cash Flow From Operating Activities:			
Loss before exceptional items and tax	(4,255.57)	(118,704.94)	
Adjustments to reconcile loss before tax to net cash flows:			
Depreciation and amortisation	432.84	8,105.61	
Allowance for doubtful debts (net of reversal)	(7,814.70)	24,121.90	
Allowance for doubtful advances and deposits	49.59	27.20	
Provision / Other Liabilities written back	(2,424.10)	(5,710.89)	
Provision for slow/Non- moving Inventory (Net)	1,992.05	2,227.10	
Unrealised foreign exchange (gain)/ loss	(85.99)	246.57	
Finance cost	53.39	17,913.64	
Interest income	(2,105.07)	(5,591.63)	
Gain on termination of Leases (Net)	-	(18.61)	
Gain on sale of property, plant and equipment	(738.37)	(664.20)	
Net gain on Investment carried at fair value through profit and loss	(1,894.34)	(431.83)	
Operating loss before working capital changes	(16,790.27)	(78,480.08)	
Working Capital Adjustments:			
Decrease in trade payables	(3,521.33)	(84,785.49)	
Decrease in short term provisions	(3,149.20)	(1,514.59)	
Decrease in other current liabilities	(2,506.43)	(14,274.03)	
Decrease in other non-current financial liabilities	(_,	(100.00)	
Decrease in other non-current liabilities	(5.21)	(24.87)	
Decrease in other current financial liabilities	(2,927.56)	(14,660.51)	
Decrease in current trade receivables	32,017.03	59,191.45	
Decrease in non current trade receivables	68.75	966.47	
Decrease in inventories	9,784.73	6.882.95	
(Increase)/Decrease in other current financial assets	(62.50)	727.99	
Decrease in other Non- current financial assets	(02.50)	30.00	
Decrease in other non-current assets	<u>_</u>	37.32	
Decrease in other current assets	2,771.37	5,937.64	
Net Cash generated from / (used in) operations before tax	15 (50.20	(120.0(5.75)	
Direct Tax- (paid including TDS) / refund received (Net)	<b>15,679.38</b> (444.50)	(120,065.75) 22,289.26	
Net Cash flow generated from / (used in) operating activities (A)	15,234.88	(97,776.49)	
P. Cash Elec Francisco Astronomico Astronomico			
B. Cash Flow From Investing Activities:			
Purchase of property, plant and equipment (including capital work-in-	(0.20)	((0) (0)	
progress, internally generated intangibles and capital advances)	(9.38)	(686.60)	
Proceeds from sale of Property, Plant and Equipment	786.34	891.30	
Interest received	1,898.46	5,496.21	
Encashment of bank deposits (net of placement)	(12,780.11)	(7,000.00)	
Purchase of Mutual Funds	(66,496.69)	(55,497.22)	
Proceeds from sale of Mutual Funds	46,500.00	9,000.00	
Net cash flow used in investing activities (B)	(30,101.38)	(47,796.31)	



Statement of Cash Flow for the year ended March 31, 2022

(All amounts in Rs. thousands, unless stated otherwise)

	Year ende	Year ended		
	March 31, 2022	March 31, 2021		
C. Cash Flow From Financing Activities:				
Loan taken from Holding Company	-	50,000.00		
Repayments of borrowings	-	(350,000.00)		
Interest paid on cash credit, borrowings and others	(45.76)	(18,190.48)		
Payment of Lease Liabilities	(216.52)	(546.25)		
Issue of equity share capital	-	465,000.00		
Expense for issue of equity share capital	-	(3,600.00)		
Net Cash flow (used in) /generated from financing activities ( ${\bf C}$ )	(262.28)	142,663.27		
Net Decrease in Cash & Cash Equivalents (A) + (B) + (C )	(15,128.78)	(2,909.53)		
Cash and Cash Equivalents at the beginning of the financial year	16,451.26	19,360.79		
Cash and Cash Equivalents as at the end of the financial year	1,322.48	16,451.26		

## Reconciliation of cash and cash equivalents as per the cash flow statement

	As at		
Particulars	March 31, 2022	March 31, 2021	
Composition of Cash and cash equivalents included in the statement of			
cash flows comprise of the following balance sheet amounts:			
Current accounts	1,322.48	2,588.56	
Deposits with original maturity of less than 3 months	-	13,000.00	
Cheques and drafts on hand	-	862.70	
Total	1,322.48	16,451.26	

2 Figures in parenthesis indicate cash outflow.

3 The cash flow statement has been prepared using the indirect method as set out in Ind-AS 7.

The accompanying notes form an integral part of these financial statements. As per our report of even date.

## For S.R. Batliboi & Associates LLP

Chartered Accountants Firm Registration No: 101049W/E300004

## Sanjay Bachchani Partner Membership No. 400419

Place: Gurugram Date: May 14, 2022

## For and on behalf of the Board of Directors of NIIT Learning Systems Limited (Formerly Known as Mindchampion Learning Systems Limited)

**P Rajendran** Director DIN - 00042531

Sanjay Kumar Jain Chief Financial Officer

Place: Gurugram Date: May 14, 2022 Vijay K Thadani Director DIN - 00042527

Siddharth Nath Company Secretary



## NIIT LEARNING SYSTEMS LIMITED (Formerly Known as Mindchampion Learning Systems Limited) CIN: U72200HR2001PLC099478 Notes to the Financial Statements for the year ended March 31, 2022

## 1 Company Information

NIIT Learning Systems Limited (Formerly known as Mindchampion Learning Systems Limited), (' the Company') was set up in 2001 and was involved in the research and development activities for the purpose of discovering the extent to which poor children in rural and slum areas in India can access and learn from web based curriculum using a purpose built 'Internet Kiosk'. Pursuant to a Scheme of Arrangement, the School Business Undertaking (SLS) of NIIT Limited was transferred to the Company w.e.f. May 23, 2015 from appointed date of April 1, 2014. Presently, the Company is primarily in the business of providing education services and other related solutions to schools across India. The current registered place of business of the Company is Plot No. 85, Sector - 32, Institutional Area, Gurugram - 122001 (Haryana) India.

During the year, the Company's registered office has been shifted to Plot No. 85, Sector - 32, Institutional Area, Gurugram - 122001 (Haryana) India, w.e.f. November 5, 2021, pursuant to the approval of Regional Director, Northern Region, Ministry of Corporate Affairs, New Delhi.

During the year, the name of the Company has been changed from "Mindchampion Learning Systems Limited" to "NIIT Learning Systems Limited" w.e.f. January 18, 2022 vide certificate of incorporation issued by Ministry of Corporate Affairs, Government of India.

## 2 Significant Accounting Policies

This note provides a list of the significant accounting policies adopted in the preparation of these financial statements. These policies have been consistently applied to all the years presented, unless otherwise stated.

## a) Basis of preparation

## (i) Compliance with Ind AS

These financial statements ('financial statements') have been prepared in accordance with the Indian Accounting Standard ('Ind AS') notified under section 133 of the Companies Act, 2013, read with the Companies (Indian Accounting Standards) Rules as amended from time to time by the Ministry of Corporate Affairs ('MCA').

The financial statements are based on the classification provisions contained in Ind AS 1, 'Presentation of Financial Statements' and division II of schedule III of the Companies Act 2013. Further, for the purpose of clarity, various items are aggregated in the statement of profit and loss and balance sheet. Nonetheless, these items are dis-aggregated separately in the notes to the financial statements, where applicable or required. All the amounts included in the financial statements are reported in Indian Rupees ('Rupees' or 'Rs.') and are rounded to the nearest thousands, within two decimals, except per share data unless stated otherwise.

The net worth of the Company is Substantially eroded as at March 31, 2022. The holding company NIIT Limited has committed operational and financial support to the Company for it to be able to meet future liabilities. Accordingly Company's Financial Statements have been prepared on an going concern basis.

The financial statements were authorized for issue by the Board of Directors of the Company on May 14, 2022.

## (ii) Basis of measurement

- The financial statements have been prepared on a historical cost basis, except for the following:
- Financial assets and liabilities (including derivative instruments) that are measured at fair value or amortised cost
- · Defined benefit plans plan assets measured at fair value
- Share-based payments (ESOP's)

## b) Foreign currency translation

## i. Functional and presentation currency

Items included in the financial statements are measured using the currency of the primary economic environment in which the entity operates ('the functional currency'). The financial statements are presented in Indian rupee (Rs.), which is the Company's functional and presentation currency.

### ii. Transactions and balances

Foreign currency transactions are translated into the functional currency using the exchange rates at the dates of the transactions. Foreign exchange gains and losses resulting from the settlement of such transactions and from the translation of monetary assets and liabilities denominated in foreign currencies at year end exchange rates are generally recognised in the statement of profit and loss.



#### NIIT LEARNING SYSTEMS LIMITED

## (Formerly Known as Mindchampion Learning Systems Limited)

#### CIN: U72200HR2001PLC099478

#### Notes to the Financial Statements for the year ended March 31, 2022

#### c) Current - non-current classification

Assets and liabilities are classified into current and non-current as follows:

#### Assets

An asset is classified as current when it satisfies any of the following criteria:

- it is expected to be realised in, or is intended for sale or consumption in, the Company's normal operating cycle;
- it is held primarily for the purpose of being traded;
- · it is expected to be realised within 12 months after the reporting period; or

• it is cash or cash equivalent unless it is restricted from being exchanged or used to settle a liability for at least 12 months after the reporting period.

Current assets include the current portion of non-current financial assets. All other assets (including deferred tax assets) are classified as non-current.

## Liabilities

A liability is classified as current when it satisfies any of the following criteria:

- it is expected to be settled in the Company's normal operating cycle;
- · it is held primarily for the purpose of being traded;

• it is due to be settled within 12 months after the reporting period; or

• the Company does not have an unconditional right to defer settlement of the liability for at least 12 months after the

reporting period. Terms of a liability that could, at the option of the counterparty, result in its settlement by the issue of equity instruments do not affect its classification.

Current liabilities include the current portion of non-current financial liabilities. All other liabilities (including deferred tax liabilities) are classified as non-current.

## **Operating cycle**

The operating cycle is the time between the acquisition of assets for processing and their realisation in cash or cash equivalents. Based on the nature of operations and the time between the acquisition of assets for processing and their realisation in cash and cash equivalents, the Company has ascertained its operating cycle being a period of 12 months for the purpose of classification of assets and liabilities as current and non-current.

#### d) Revenue recognition

Revenue is measured at the fair value of the consideration received or receivable. Amounts disclosed as revenue are net of returns, trade allowances, rebates, discounts and taxes.

When two or more revenue generating activities or deliverables are provided under a single arrangement, each deliverable that is considered to be a separate deliverable is accounted separately. Where the contracts include multiple performance obligations, the transaction price is allocated to each performance obligation based on the standalone selling prices in accordance with the principles given in Ind AS 115. Where the standalone selling prices are not directly observable, these are estimated based on expected cost plus margin or residual method to allocate the total transaction price. In cases of residual method, the standalone selling price is estimated by reference to the total transaction price less the sum of the observable standalone selling prices of other goods or services promised in the contract.

Services are provided under time and material contracts and fixed price contracts. Revenue from providing services is recognised over a period of time in the accounting period in which services are rendered. The revenue from time and material contracts is recognised at the amount to which the Company has right to invoice.

In respect of fixed price contracts, revenue is recognised based on the technical evaluation of utilization of services as per the proportionate completion method when no significant uncertainty exists regarding the amount of consideration that will be determined from rendering the service. The customer pays the fixed amount based on a payment schedule. If the services rendered by the Company exceed the payment, a contract asset is recognised. If the payment exceed the services rendered, a contract liability is recognised. Revenue from training is recognised over the period of delivery. The foreseeable losses on completion of contract, if any, are provided for. (i) Revenue in respect of sale of courseware is recognised when the significant risks and rewards of ownership in it are transferred to the buyer as per the terms of the contracts.

Estimates of revenues, costs or extent of progress towards completion are revised if circumstances change. Any resulting increase or decrease in estimated revenues or costs are reflected in profit or loss in the period in which the circumstances that give rise to the revision become known to management.(ii) Revenue from the training services is recognised over the period of the course programs as the case may be. For fixed-price contracts, revenue is recognised based on the actual service provided to the end of the reporting period as a proportion of the total services to be provided (percentage of completion method). Revenue from time and material contracts is recognised as the related services are performed.

Revenue in respect of sale of courseware and other physical deliverables is recognised at a point in time when these are delivered, the legal title is passed and the customer has accepted the courseware and other physical deliverables.

In other cases, where courseware is not considered a separate component under a contract, revenue from the composite course is recognised over the period of the training or the contract period, depending upon the terms and conditions.



## NIIT LEARNING SYSTEMS LIMITED

#### (Formerly Known as Mindchampion Learning Systems Limited) CIN: U72200HR2001PLC099478

## Notes to the Financial Statements for the year ended March 31, 2022

#### e) Other Income

Interest income is recognised on a time proportion basis taking into account the amount outstanding and applicable rate of interest. Interest income from debt instruments is recognised using the effective interest rate method. The effective interest rate is the rate that exactly discounts estimated future cash receipts through the expected life of the financial asset to the gross carrying amount of a financial asset. When calculating the effective interest rate, the Company estimates the expected cash flows by considering all the contractual terms of the financial instrument (for example, prepayment, extension, call and similar options) but does not consider the expected credit losses.

#### f) Segment reporting

Operating segments are reported in a manner consistent with the internal reporting provided to the Chief Operating Decision Maker (CODM). The CEO & CFO of the Company are considered as chief operating decision makers who assesse the financial performance and position of the Company, and make strategic decisions.

#### g) Income taxes

Income tax expense comprises current tax expense and the net change in the deferred tax asset or liability during the year. Current and deferred taxes are recognised in statement of profit and loss, except when they relate to items that are recognised in other comprehensive income or directly in equity, in which case, the current and deferred tax are also recognised in other comprehensive income or directly in equity, respectively.

#### Current income taxes

The current income tax expense includes income taxes payable by the Company. The current tax payable by the Company in India is Indian income tax payable on worldwide income after taking credit for tax relief available.

Advance taxes and provisions for current income taxes are presented in the balance sheet after off-setting advance tax paid and income tax provision.

#### Deferred income taxes

Deferred tax assets and liabilities are offset when there is a legally enforceable right to offset current tax assets and liabilities and when the deferred tax balances relate to the same taxation authority. Current tax assets and tax liabilities are offset where the entity has a legally enforceable right to offset and intends either to settle on a net basis, or to realize the asset and settle the liability simultaneously.

Minimum Alternative Tax ('MAT') credit entitlement under the provisions of the Income-tax Act, 1961 is recognised as a deferred tax asset when it is probable that future economic benefit associated with it in the form of adjustment of future income tax liability, will flow to the Company and the asset can be measured reliably. MAT credit entitlement is set off to the extent allowed in the year in which the Company becomes liable to pay income taxes at the enacted tax rates. MAT credit entitlement is reviewed at each reporting date and is recognised to the extent that is probable that future taxable profits will be available against which they can be used. MAT credit entitlement has been presented as deferred tax asset in Balance Sheet. Significant management judgement is required to determine the probability of recognition of MAT credit entitlement and deferred tax.

#### h) Leases

A contract is, or contains, a lease if the contract conveys the right to control the use of an identified asset for a period of time in exchange for consideration.

#### (a) Company as a lessee

The Company accounts for each lease component within the contract as a lease separately from non-lease components of the contract and allocates the consideration in the contract to each lease component on the basis of the relative standalone price of the lease component and the aggregate standalone price of the non-lease components.

The Company recognises right-of-use asset representing its right to use the underlying asset for the lease term at the lease commencement date. The cost of the right-of-use asset measured at inception shall comprise of the amount of the initial measurement of the lease liability adjusted for any lease payments made at or before the commencement date less any lease incentives received, plus any initial direct costs incurred and an estimate of costs to be incurred by the lessee in dismantling and removing the underlying asset or restoring the underlying asset or site on which it is located. The right-of-use assets is subsequently measured at cost less any accumulated depreciation, accumulated impairment losses, if any and adjusted for any remeasurement of the lease liability. The right-of-use assets is depreciated using the straight-line method from the commencement date over the shorter of lease term or useful life of right-of-use assets are tested for impairment whenever there is any indication that their carrying amounts may not be recoverable. Impairment loss, if any, is recognised in the statement of profit and loss.

The Company has adopted the amendments to Ind AS 116 for the first time in the current year. The amendments provide practical relief to lessees in accounting for rent concessions occurring as a direct consequence of COVID-19, by introducing a practical expedient to Ind AS 116. The practical expedient permits a lessee to elect not to assess whether a COVID-19-related rent concession is a lease modification. A lessee that makes this election shall account for any change in lease payments resulting from the COVID-19-related rent concession the same way it would account for the change applying Ind AS 116 if the change were not a lease modification.

The practical expedient applies only to rent concessions occurring as a direct consequence of COVID-19 and only if all of the following conditions are met:

(a) The change in lease payments results in revised consideration for the lease that is substantially the same as, or less than, the consideration for the lease immediately preceding the change;

(b) Any reduction in lease payments affects only payments originally due on or before June 30, 2022 (a rent concession meets this condition if it results in reduced lease payments on or before June 30, 2022 and increased lease payments that extend beyond June 30, 2022); and

(c) There is no substantive change to other terms and conditions of the lease.



## Notes to the Financial Statements for the year ended March 31, 2022

## b) Comapny as a lessor

At the inception of the lease the Company classifies each of its leases as either an operating lease or a finance lease. The Company recognises lease payments received under operating leases as income on a straight-line basis over the lease term. In case of a finance lease, finance income is recognised over the lease term based on a pattern reflecting a constant periodic rate of return on the lessor's net investment in the lease. When the Company is an intermediate lessor it accounts for its interests in the head lease and the sub-lease separately. It assesses the lease classification of a sub-lease with reference to the right-of-use asset arising from the head lease, not with reference to the underlying asset. If a head lease is a short term lease to which the Company applies the exemption described above, then it classifies the sub-lease as an operating lease.

If an arrangement contains lease and non-lease components, the Company applies Ind AS 115 Revenue from contracts with customers to allocate the consideration in the contract.

## i) Investments and other financial assets

## i) Classification

The Company classifies its financial assets in the following measurement categories:

• those to be measured subsequently at fair value (either through other comprehensive income, or through profit or loss), and

• those measured at amortised cost.

The classification depends on the Company's business model for managing the financial assets and the contractual terms of the cash flows.

For assets measured at fair value, gains and losses will either be recorded in profit or loss or other comprehensive income.

## ii) Measurement

At initial recognition, the Company measures a financial asset at its fair value. Any subsequent change in the fair value is charged to profit and loss.

### iii) Impairment of financial assets

The Company recognises a loss allowance for expected credit losses on investments in debt instruments that are measured at amortised cost or at FVOCI, trade receivables and contract assets, financial guarantee contracts, and certain other financial assets measured at amortised cost such as deferred consideration receivable on disposal of subsidiaries. The amount of expected credit losses is updated at each reporting date to reflect changes in credit risk since initial recognition of the respective financial instrument.

The Company recognises lifetime expected credit losses (ECL) for trade receivables and contract assets. The expected credit losses on these financial assets are estimated using a provision matrix based on the Company's historical credit loss experience, adjusted for factors that are specific to the debtors, general economic conditions and an assessment of both the current as well as the forecast direction of conditions at the reporting date, including time value of money where appropriate.

For all other financial instruments, the Company recognises lifetime ECL when there has been a significant increase in credit risk since initial recognition. However, if the credit risk on the financial instrument has not increased significantly since initial recognition, the Company measures the loss allowance for that financial instrument at an amount equal to 12-month ECL.

Lifetime ECL represents the expected credit losses that will result from all possible default events over the expected life of a financial instrument. In contrast, 12-month ECL represents the portion of lifetime ECL that is expected to result from default events on a financial instrument that are possible within 12 months after the reporting date.

## j) Cash and cash equivalents

For the purpose of presentation in the statement of cash flows, cash and cash equivalents includes cash on hand, deposits held at call with financial institutions, other short-term, highly liquid investments with original maturities of three months or less that are readily convertible to known amounts of cash and which are subject to an insignificant risk of changes in value. Bank overdraft are shown as borrowings in current financial liabilities in the balance sheet.

## k) Trade receivables

Trade receivables are recognised initially at fair value and subsequently adjusted for expected credit loss using the effective interest method.

## l) Inventories: Traded goods

Traded goods are stated at the lower of cost or net realisable value. Cost of traded goods comprises cost of purchases and all other costs incurred in bringing the inventories to their present location and condition. Costs are assigned to individual items of inventory on the basis of weighted average method. Costs of purchased inventory are determined after deducting rebates and discounts. Net realisable value is the estimated selling price in the ordinary course of business less the estimated costs of completion and the estimated costs necessary to make the sale.



### NIIT LEARNING SYSTEMS LIMITED

(Formerly Known as Mindchampion Learning Systems Limited)

CIN: U72200HR2001PLC099478

Notes to the Financial Statements for the year ended March 31, 2022

## m) Property, plant and equipment

The Company had applied for the one-time transition exemption of considering the carrying cost on the transition date i.e. April 01, 2016 as the deemed cost under Ind AS, regarded thereafter as historical cost. Historical cost includes expenditure that is directly attributable to the acquisition of the items.

Subsequent costs are included in the asset's carrying amount or recognised as a separate asset, as appropriate, only when it is probable that future economic benefits associated with the item will flow to the Company and the cost of the item can be measured reliably. The carrying amount of any component accounted for as a separate asset is de-recognised when replaced. All other repairs and maintenance are charged to profit or loss during the reporting period in which they are incurred.

#### Depreciation methods, estimated useful lives and residual value

Depreciation is calculated using the straight-line method to allocate their cost, net of their residual values, over their estimated useful lives as follows:

Description of Assets	Useful life		
Plant and Equipment including:			
- Computers, Printers and related Accessories	3 Years		
- Computer Servers and Networks	5 Years		
- Electronic Equipments	8 years		
- Air Conditioners	10 years		
Office Equipments	5 years		
Furniture & Fixtures	7 years		
Leasehold Improvements	3-5 years or lease period, whichever is lower		
All other assets	Life prescribed under Schedule II to the Companies Act, 2013		

Depreciation is provided on pro-rata basis on the straight line method over the useful lifes of the assets. The depreciation charge for each period is recognised in the statement of profit and loss . The residual values is considered as nil.

The assets' residual values and useful lives are reviewed, and adjusted if appropriate, at the end of each reporting period.

An asset's carrying amount is written down immediately to its recoverable amount if the asset's carrying amount is greater than its estimated recoverable amount.

Gains and losses on disposals are determined by comparing proceeds with carrying amount. These are included in profit or loss within other income/ (expenses).

## n) Intangible assets

### Computer software, Educational content/products - Acquired

These Intangible assets are carried at cost less accumulated amortisation and accumulated impairment losses.

### Education content / products - Internally generated

Expenditure on research activities is recognised as an expense in the period in which it is incurred. Development costs that are directly attributable to the design, development and testing of identifiable and unique educational content / products controlled by the Company are recognised as intangible assets when the following criteria are met:

• it is technically feasible to complete the development so that it will be available for use;

- · management intends to complete the content / product and use;
- · there is an ability to use or sell the content / product;
- it can be demonstrated how the content / product will generate probable future economic benefits;

adequate technical, financial and other resources to complete the development and to use or sell the content / product are available, and
 the expenditure attributable to the content / product during its development can be reliably measured.

Directly attributable costs that are capitalised as part of the intangibles include employee costs and an appropriate portion of relevant overheads.

Capitalised development costs are recorded as intangible assets and amortised from the point at which the asset is available for use.

## Amortisation methods and periods

Intangible assets are amortised on a straight line basis over their estimated useful lives which are as follows:

Particulars	Useful lifes
Internally generated (Content and products)	
- School based non-IT content	10 years
- Others	3-5 years
Acquired (Software, content and products)	3-5 years



## Notes to the Financial Statements for the year ended March 31, 2022

## o) Impairment of assets

Assets are tested for impairment whenever events or changes in circumstances indicate that the carrying amount may not be recoverable. An impairment loss is recognised for the amount by which the asset's carrying amount exceeds its recoverable amount. The recoverable amount is the higher of an asset's fair value less costs of disposal and value in use. For the purposes of assessing impairment, assets are grouped at the lowest levels for which there are separately identifiable cash inflows which are largely independent of the cash inflows from other assets or Companys of assets (cash-generating units). Non-financial assets that suffered an impairment are reviewed for possible reversal of the impairment at the end of each reporting period.

An impairment loss is reversed if there has been a change in the estimates used to determine the recoverable amount. Such a reversal is made only to the extent that the asset's carrying amount does not exceed the carrying amount that would have been determined, net of depreciation or amortisation, if no impairment loss had been recognised.

## p) Trade and other payables

These amounts represent liabilities for goods and services provided to the Company prior to the end of financial year which are unpaid. Trade and other payables are presented as current liabilities unless payment is not due within 12 months after the reporting period. They are recognised initially at their fair value and subsequently measured at amortised cost using the effective interest method.

## q) Borrowings

Borrowings are initially recognised at fair value, net of transaction costs incurred. Borrowings are subsequently measured at amortised cost. Any difference between the proceeds (net of transaction costs) and the redemption amount is recognised in profit or loss over the period of the borrowings using the effective interest method. Fees paid on the establishment of loan facilities are recognised as transaction costs of the loan to the extent that it is probable that some or all of the facility will be drawn down. In this case, the fee is deferred until the draw down occurs. To the extent there is no evidence that it is probable that some or all of the facility will be drawn down, the fee is capitalised as a prepayment for liquidity services and amortised over the period of the facility to which it relates.

Borrowings are derecognised from the balance sheet when the obligation specified in the contract is discharged, cancelled or expired. The difference between the carrying amount of a financial liability that has been extinguished or transferred to another party and the consideration paid, including any non-cash assets transferred or liabilities assumed, is recognised in profit or loss as other gains/(losses).

Borrowings are classified as current liabilities unless the Company has an unconditional right to defer settlement of the liability for at least 12 months after the reporting period. Where there is a breach of a material provision of a long-term loan arrangement on or before the end of the reporting period with the effect that the liability becomes payable on demand on the reporting date, the entity does not classify the liability as current, if the lender agreed, after the reporting period and before the approval of the financial statements for issue, not to demand payment as a consequence of the breach.

### r) Provisions

Provisions are measured at the present value of management's best estimate of the expenditure required to settle the present obligation at the end of the reporting period. The discount rate used to determine the present value is a pre-tax rate that reflects current market assessments of the time value of money and the risks specific to the liability. The increase in the provision due to the passage of time is recognised as interest expense.

### s) Employee benefits

### i) Short-term obligations

Liabilities for wages and salaries, including non-monetary benefits that are expected to be settled wholly within 12 months after the end of the period in which the employees render the related service are recognised in respect of employees' services up to the end of the reporting period and are measured at the amounts expected to be paid when the liabilities are settled. The liabilities are presented as current employee benefit obligations in the balance sheet.

### ii) Other long-term employee benefit obligations

The liabilities for earned leave and sick leave are not expected to be settled wholly within 12 months after the end of the period in which the employees render the related service. They are therefore measured as the present value of expected future payments to be made in respect of services provided by employees up to the end of the reporting period using the projected unit credit method. The benefits are discounted using the market yields at the end of the reporting period that have terms approximating to the terms of the related obligation. Remeasurements as a result of experience adjustments and changes in actuarial assumptions are recognised in profit or loss.

The obligations are presented as current liabilities in the balance sheet if the entity does not have an unconditional right to defer settlement for at least twelve months after the reporting period, regardless of when the actual settlement is expected to occur.



## NIIT LEARNING SYSTEMS LIMITED

## (Formerly Known as Mindchampion Learning Systems Limited)

CIN: U72200HR2001PLC099478

### Notes to the Financial Statements for the year ended March 31, 2022

## iii) Post-employment obligations

The Company operates the following post-employment schemes:

- Defined benefit plans such as Gratuity and Compensated absence.

- Defined contribution plans such as Provident fund, Superannuation fund, Pension fund and National Pension system.

## Gratuity

The liability or asset recognised in the balance sheet in respect of defined benefit gratuity plans is the present value of the defined benefit obligation at the end of the reporting period less the fair value of plan assets. The defined benefit obligation is calculated annually by actuaries using the projected unit credit method.

The present value of the defined benefit obligation is determined by discounting the estimated future cash outflows by reference to market yields at the end of the reporting period on government bonds that have terms approximating to the terms of the related obligation.

The net interest cost is calculated by applying the discount rate to the net balance of the defined benefit obligation and the fair value of plan assets. This cost is included in employee benefit expense in the statement of profit and loss.

Remeasurement gains and losses arising from experience adjustments and changes in actuarial assumptions are recognised in the period in which they occur, directly in other comprehensive income. They are included in retained earnings in the statement of changes in equity and in the balance sheet.

Changes in the present value of the defined benefit obligation are recognised immediately in profit or loss as past service cost.

#### Compensated absences

Liability in respect of compensated absences is provided for both encashable leave and those expected to be availed. The Company has defined benefit plans for compensated absences for employees, the liability for which is determined on the basis of an actuarial valuation at the end of the year using projected unit credit method. Any gain or loss arising out of such valuation is recognised in the Statement of profit and loss as income or expense as the case may be.

Accumulated compensated absences, which are expected to be availed within twelve months from the end of the year are treated as short term employee benefits. The obligation towards the same is measured at the expected undiscounted cost of accumulated compensated absences expected to be availed based on the unutilized entitlement at the year end.

#### **Provident fund**

The Company makes contribution to the "NIIT LIMITED EMPLOYEES' PROVIDENT FUND TRUST" for certain entities in India, which is a defined benefit plan to the extent that the Company has an obligation to make good the shortfall, if any, between the return from the investments of the trust and the notified interest rate. The Company's obligation in this regard is actuarially determined using projected unit credit method and provided for if the circumstances indicate that the Trust may not be able to generate adequate returns to cover the interest rates notified by the Government.

The Company's contribution towards Provident Fund is charged to Statement of Profit and Loss.

#### Superannuation

The Company makes defined contribution, to the Trust established for the purpose by the company towards superannuation fund maintained with Life Insurance Corporation of India. The Company has no further obligations beyond its monthly contributions. Contribution made during the year is charged to Statement of Profit and Loss.

### **Pension Fund**

The Company makes defined contribution to a government administered pension fund towards it's pension plan on behalf of its employees. The Company has no further obligations beyond its monthly contributions. The contribution towards Employee Pension Scheme is charged to Statement of Profit and Loss.

## **National Pension System**

The Company makes defined contribution towards National Pension System for certain employees for which Company has no further obligation. Contributions made during the year are charged to Statement of Profit and Loss.



### NIIT LEARNING SYSTEMS LIMITED

## (Formerly Known as Mindchampion Learning Systems Limited) CIN: U72200HR2001PLC099478

#### Notes to the Financial Statements for the year ended March 31, 2022

## t) Share based payments

## Employee stock option plan (ESOP)

The fair value of options granted under the 'NIIT Employee Stock Option Plan 2005' is recognized as an employee benefits expense with a corresponding no increase in equity during the year/ previous year. The total amount to be expensed is determined by reference to the fair value of the options granted:

- including any market performance conditions (e.g., the entity's share price)

- excluding the impact of any service and non-market performance vesting conditions (e.g. profitability, sales growth targets and remaining an employee of the entity over a specified time period), and

- including the impact of any non-vesting conditions (e.g. the requirement for employees to save or holdings shares for a specific period of time).

The total expense is recognized over the vesting period, which is the period over which all of the specified vesting conditions are to be satisfied. At the end of each period, the entity revises its estimates of the number of options that are expected to vest based on the nonmarket vesting and service conditions. It recognizes the impact of the revision to original estimates, if any, in profit or loss, with a corresponding adjustment to equity.

#### u) Share capital

### Equity share capital

Issuance of ordinary shares are recognised as equity share capital in equity. Incremental costs directly attributable to the issuance of new equity shares are recognized as a deduction from equity, net of any tax effects.

## v) Earnings per share

#### i) Basic earnings per share

Basic earnings per share is calculated by dividing the profit attributable to owners of the Company by the weighted average number of equity shares outstanding during the financial year.

## ii) Diluted earnings per share

Diluted earnings per share adjusts the figures used in the determination of basic earnings per share to take into account:

• the after income tax effect of interest and other financing costs associated with dilutive potential equity shares, and

• the weighted average number of additional equity shares that would have been outstanding assuming the conversion of all dilutive potential equity shares.

### w) Fair value measurement

Fair value is the price that would be received to sell an asset or paid to transfer a liability in an orderly transaction between market participants at the measurement date. The fair value measurement is based on the presumption that the transaction to sell the asset or transfer the liability takes place either:

- In the principal market for the asset or liability, or

- In the absence of a principal market, In the most advantageous market for the asset or liability

The principal or the most advantageous market must be accessible to/ by the Company.

All assets and liabilities for which fair value is measured or disclosed in the financial statements are categorised within the fair value hierarchy, described as follows, based on the lowest level input that is significant to the fair value measurement as a whole:

Level 1: Level 1 hierarchy includes financial instruments measured using quoted prices. This includes listed equity instruments, traded bonds and mutual funds that have quoted price. The fair value of all equity instruments (including bonds) which are traded in the stock exchanges is valued using the closing price as at the reporting period. The mutual funds are valued using the closing net asset value.

Level 2: The fair value of financial instruments that are not traded in an active market (for example foreign exchange forward contracts) is determined using valuation techniques which maximize the use of observable market data and rely as little as possible on entity-specific estimates. If all significant inputs required to fair value an instrument are observable, the instrument is included in level 2.

Level 3: If one or more of the significant inputs is not based on observable market data, the instrument is included in level 3. This is the case for unlisted equity securities, contingent consideration and indemnification asset included in level 3.

For assets and liabilities that are recognised in the financial statements on a recurring basis, the Company determines whether transfers have occurred between levels in the hierarchy by reassessing categorisation (based on the lowest level input that is significant to the fair value measurement as a whole) at the end of each reporting period.

For the purpose of fair value disclosures, the Company has determined classes of assets and liabilities on the basis of the nature, characteristics and risks of the asset or liability and the level of the fair value hierarchy as explained above.

The Company measures financial instruments, such as, investments (other than investment in subsidiaries), at fair value at each reporting date.



## Notes to the Financial Statements for the year ended March 31, 2022

## x) Exceptional items

**Exceptional items** refer to items of income or expense within the income statement that are of such size, nature or incidence that their separate disclosure is considered necessary to explain the performance for the period.

Materiality threshold can be used to select items to be disclosed as exceptional on case to case basis. This threshold would be applied separately for standalone as well as consolidated financial statements. However, in case an item qualifies for disclosure in standalone financial statements but not in consolidated financial statements or vice versa, this would need to be evaluated on case to case basis.

Basis the above analysis, mainly following items would be evaluated for disclosure as exceptional items:

a) **Business Combination:** Impact of one-time accounting policy alignment / unusual write off / impairment of assets arising as a result of business combination, including transaction cost.

b) Fair valuation gains on business combination.

c) **Reassessment / Change in life of asset** (in case of re-evaluation of business/product, impact of all assets specific to that business/product to be considered for applying the threshold).

d) **Disputed regulatory** / tax levies including tax rate change having retrospective impact (other than impact on account of restatement of deferred tax asset / liability for tax rate change) – only impact for the past periods to be disclosed as exceptional.

e) Provision for other than temporary diminution in the value of non-current investment.

f) Shareholders' dispute settlement arising out of merger / acquisition transactions.

g) Write-downs of inventories to net realisable value or of property, plant and equipment to recoverable amount, as well as reversals of such write-downs.

In case of **other significant item** of income or expense, not covered above, the same would be **evaluated on a case to case** basis for disclosure under exceptional items.

## y) Critical accounting estimates and judgements

In preparing these financial statements, management has made judgements, estimates and assumptions that affect the application of accounting policies and the reported amounts of assets, liabilities, income and expenses. Actual results may differ from these estimates.

Estimates and underlying assumptions are reviewed on an ongoing basis. Revisions to accounting estimates are recognised prospectively. Information about significant areas of estimation/uncertainty and judgements in applying accounting policies that have the most significant effect on the financial statements are as follows:

Measurement of defined benefit obligations: key actuarial assumptions - refer note 2 (s).

Measurement of useful life and residual values of property, plant and equipment - refer note 2 (m) & 2 (n).

Fair value measurement of financial instruments - refer note 2 (v)

Judgement required to determine probability of recognition of deferred tax assets and MAT credit entitlement - refer note 2 (g).

There are no major assumptions and estimation that have a significant risk of resulting in a material adjustment within the next financial year.

(This space has been intentionally left blank)



#### NIIT LEARNING SYSTEMS LIMITED (Formerly Known as Mindchampion Learning Systems Limited) CIN: U72200HR2001PLC099478 Notes to the Financial Statements for the year ended March 31, 2022

(All amounts in Rs. thousands, unless stated otherwise)

Particulars	Plant & Equipments	Leasehold Improvements*	Furniture & Fixtures	Office Equipments	Total tangible assets
Year end March 31, 2021		-			
Gross carrying amount					
Gross carrying amount as on April 01, 2020	16,248.58	520.49	778.18	13.20	17,560.4
Additions	5.07	-	-	-	5.0
Disposals/Sale	10,423.68	272.41	520.86	13.20	11,230.1
Closing Gross Carrying Amount (A)	5,829.97	248.08	257.32	-	6,335.3
Accumulated Depreciation					
Accumulated depreciation as on April 01, 2020	14,972.44	370.96	736.79	13.18	16,093.3
ransfer	-	82.70	(82.70)	-	-
Depreciation charged during the year	826.42	66.82	30.25	-	923.4
Disposals/Sale	10,225.62	272.40	492.12	13.18	11,003.3
Closing accumulated depreciation (B)	5,573.24	248.08	192.22	-	6,013.
iet Carrying Amount (A-B)	256.73	0.00	65.10	-	321.
Assets with Book Value of Rs. 1/-					
Year end March 31, 2022					
Grossing Carrying amount					
Gross carrying amount as on April 01, 2021	5,829.97	248.08	257.32	-	6,335.3
Additions	9.38	-	-	-	9.3
Disposals/Sale	705.65	-	257.32	-	962.9
Closing Gross Carrying Amount (C)	5,133.70	248.08	-	-	5,381.7
Accumulated Depreciation					
Accumulated depreciation as on April 01, 2021	5,573.24	248.08	192.22	-	6,013.
Depreciation charged during the year	211.61	-	17.26	-	228.
Disposals/Sale	705.52	0.00	209.48	-	915.
Closing accumulated depreciation (D)	5,079.33	248.08	-	-	5,327.4
Net Carrying Amount (C-D)	54.37	-	-	-	54.

## 4 Intangible assets and intangible assets under development

Particulars	Internally Generated (footnote i)	Software acquired	Total Intangibles assets other than assets under Development	Intangible Assets under Development (footnote i)	Total intangible assets	
Year end March 31, 2021			-			
Gross carrying amount						
Gross carrying amount as on April 01, 2020	148,615.86	3,350.84	151,966.70	9,334.81	161,301.51	
Additions	10,016.33	-	10,016.33	681.52	10,697.85	
Transfer	-	-	-	(10,016.33)	(10,016.33	
Disposals	-	592.26	592.26	-	592.26	
Closing gross carrying amount (A)	158,632.19	2,758.58	161,390.77	-	161,390.77	
Accumulated Amortisation and Impairment						
Accumulated amortization as on April 01, 2020	128,596.51	3,350.56	131,947.07	-	131,947.07	
Amortisation charge for the year	6,673.31	-	6,673.31	-	6,673.31	
Disposals	-	591.99	591.99	-	591.99	
Amortisation charged in exceptional items (Refer note 22)	23,362.34	-	23,362.34	-	23,362.34	
Closing accumulated amortisation (B)	158,632.16	2,758.57	161,390.73	-	162,574.71	
Net carrying amount (A-B)	0.03	0.01	0.04	-	0.04	
Year end March 31, 2022						
Gross carrying amount						
Gross carrying amount as on April 01, 2021	158,632.19	2,758.58	161,390.77	-	161,391.77	
Additions	· -	-	-	-	-	
Transfer	-	-	-	-	-	
Disposals	-	-	-	-	-	
Closing gross carrying amount (C)	158,632.19	2,758.58	161,390.77	-	161,390.77	
Accumulated Amortisation and Impairment						
Accumulated amortization as on April 01, 2021	158,632.16	2,758.57	161,390.73	-	161,390.73	
Amortisation charge for the year	0.03	0.01	0.04	-	0.04	
Disposals	-	-	-	-	-	
Closing accumulated amortisation (D)	158,632.19	2,758.58	161,390.77	-	161,390.77	
Net carrying amount (C-D)		-	-	-	-	
Footnote:						

(i) Refer note 6 for cost incurred during the year on internally generated intangible assets.



## NIIT LEARNING SYSTEMS LIMITED

#### (Formerly Known as Mindchampion Learning Systems Limited) CIN: U72200HR2001PLC099478

Notes to the Financial Statements for the year ended March 31, 2022

(All amounts in Rs. thousands, unless stated otherwise)

5 Leases

#### (i) The following are the amounts recognised in the statement of profit and loss for short term leases:

The Company has entered into leases for office premises, employee accommodations, equipments which are cancelable at the option of the Company by giving the requisite notice. Aggregate payments during the year under short term leases are as shown hereunder:

 Particulars
 Year ended

 In respect of premises\*
 1.438.81
 6.255.65

 In respect of equipments\*\*
 38.23
 86.89

 Total
 1.478.81
 6.342.54

\*\* includes payment in respect of computers, printers and other equipments.

## (ii) The following are the carrying amount of right-of-use assets recognised and movement:-

Particulars	Vehicle	Tot	
As at April 1, 2020	515.20	515.20	
Additions	443.83	443.83	
Deletion	(272.69)	(272.69)	
Depreciation	(508.81)	(508.81)	
As at March 31, 2021	177.53	177.53	
Additions/Modification	343.17	343.17	
Depreciation	(203.93)	(203.93)	
As at March 31, 2022	316.77	316.77	

Particulars	Vehicle	Total
As at April 1, 2020	536.29	536.29
Additions	443.83	443.83
Deletion	(291.30)	(291.30)
Accretion of interest (Refer note 19)	41.12	41.12
Payments	(546.25)	(546.25)
As at March 31, 2021	183.69	183.69
Additions	343.17	343.17
Accretion of interest (Refer note 19)	7.63	7.63
Payments	(216.52)	(216.52)
As at March 31, 2022	317.97	317.97
The following is the break-up of current and non-current lease liabilities		
Particulars	March 31, 2022	March 31, 2021
Current Lease liabilities	317.97	183.69
Non-Current Lease liabilities	-	-
Total	317.97	183.69
The following are the amounts recognised in the statement of profit and loss:		
Particulars	March 31, 2022	March 31, 2021

203.93	508.81
7.63	41.12
-	(18.61)
211.56	531.32
	7.63

Particulars	March 31, 2022	March 31, 2021
Less than one year	317.97	183.69
One to Two years	-	-
More than Two years	-	-
Total	317.97	183.69

#### 6 Intangible assets under development

The Company internally develops software tools, platforms and content/courseware. The management estimates that this would result in enhanced productivity and offer more technology based learning products/ solutions to the customers in future. The Company is confident of its ability to generate future economic benefits out of the abovementioned assets. The costs incurred towards the intangible assets under development are as follows:

	Year ende	d
Description	March 31, 2022	March 31, 2021
Opening Intangible assets under development	-	9,334.81
Add:-Expenditure during the year		
Salary and other Employee Benefits	-	681.34
Other expenses	-	0.18
Less:-Intangible assets capitalised during the year	-	(10,016.33)
Closing Balance at the end of the year		-



## NIIT LEARNING SYSTEMS LIMITED (Formerly Known as Mindchampion Learning Systems Limited) CIN: U72200HR2001PLC099478

Notes to the Financial Statements for the year ended March 31, 2022

	Notes to the Financial Statements for the year ended	March 51, 2022			
7	Financial Assets		(All amounts in	Rs. thousands, unles	s stated otherwise)
7(i)	Current Investment carried at Fair Value through profit or loss			As	at
				March 31, 2022	March 31, 2021
	Investment [Quoted]				
	Mutual Funds			68,820.08	46,929.05
	Total			68,820.08	46,929.05
	Aggregate value of Quoted investments			68,820.08	46,929.05
	Market value of Quoted investments			68,820.08	46,929.05
7(ii)	Trade Receivables		As	at	
		March 31, 2022	March 31, 2021	March 31, 2022	March 31, 2021
		Non-C	urrent	Curr	ent
	Unsecured, considered good*				
	Trade Receivables	-	68.75	35,025.01	59,214.11
	Trade Receivables which have significant increase in credit Risk	-	-	193,381.85	201,196.55
	Less: Allowance for expected credit loss (Refer note 25)	-	-	(193,381.85)	(201,196.55)
	Total	-	68.75	35,025.01	59,214.11

Trade receivables are non-interest bearing and are generally on terms of 60 to 90 days. \* Trade Receivables includes receivables from Related Parties amounting to Rs. 9,464.38 thousands (Previous year Rs. 10,859.44 thousands)-(Refer note 28).

## Trade receivables Ageing Schedule As at March 31, 2022

Particulars	Netder	Outstanding for following periods from due date				t	Total
	Not due	Less than 6 Months	6 months – 1 year	1-2 years	2-3 years	More than 3 years	10(41
Undisputed Trade Receivables - Considered Good	8,280.00	8,720.00	640.00	1,700.00	490.00	15,195.01	35,025.01
Undisputed Trade Receivables - credit impaired	10.00	850.00	280.00	11,560.00	26,230.00	154,451.85	193,381.85
Total	8,290.00	9,570.00	920.00	13,260.00	26,720.00	169,646.86	228,406.86
Less: Allowance for expected credit loss	-	-	-	-	-	-	(193,381.85)
Total	8,290.00	9,570.00	920.00	13,260.00	26,720.00	169,646.86	35,025.01

#### As at March 31, 2021

		Outstanding for following periods from due date of payment					
Particulars	Not due	Less than 6					Total
		Months	6 months – 1 year	1-2 years	2-3 years	More than 3 years	
Undisputed Trade Receivables - Considered Good	8,568.75	18,020.00	7,590.00	11,400.00	1,420.00	12,284.11	59,282.86
Undisputed Trade Receivables - credit impaired	90.00	4,320.00	7,990.00	28,140.00	21,370.00	139,286.55	201,196.55
Total	8,658.75	22,340.00	15,580.00	39,540.00	22,790.00	151,570.66	260,479.41
Less: Allowance for expected credit loss	-	-	-	-	-	-	(201,196.55)
Total	8,658.75	22,340.00	15,580.00	39,540.00	22,790.00	151,570.66	59,282.86

			As at			
		-	March 31, 2022	March 31, 2021	March 31, 2022	March 31, 2021
			Non-Cu	irrent	Curr	ent
7(iii)	Other Financial Assets	-				
a)	Security Deposits					
	Unsecured, considered good		-	-	145.00	145.00
	Unsecured, considered doubtful		-	-	803.38	803.38
	Less: Allowance for doubtful deposits		-	-	(803.38)	(803.38)
		(A)	-	-	145.00	145.00
b)	Contract Assets					
	Unbilled Revenue (Refer note 31)		_	_	1.144.70	1,082.20
		(B)	-	-	1,144.70	1,082.20
c	Interest Accrued on bank deposits		311.65	-	-	105.04
		(C)	311.65	-	-	105.04
d)	Bank deposits					
	With remaining maturity of more than 12 months*		20.010.15	-	-	-
	With remaining maturity of less than 12 months**		· · ·	-	-	230.04
		(D)	20,010.15	-	-	230.04
		Total (A+B+C+D)	20,321.80	-	1,289.70	1,562.28

\*Deposit of Rs. 20,010.15 thousands (Previous year Rs. Nil) pledged as margin money with bank for issuance of bank guarantees.
\*\*Deposit of Rs. Nil (Previous year Rs. 230.04 thousands) pledged as margin money with bank for issuance of bank guarantees.

## Unbilled revenue Ageing Schedule As at March 31, 2022

	Outstanding for following periods from transactions date						
Particulars	Not due	Less than 6 Months	6 months – 1 year	1-2 years	2-3 years	More than 3 years	Total
Undisputed Unbilled revenue - Considered Good	-	281.24	863.46	-	-	-	1,144.70
Total	-	281.24	863.46	-	-	-	1,144.70

As at March 31, 2021

Outstanding for following periods from transactions date							
Particulars	Not due	Less than 6 Months	6 months – 1 year	1-2 years	2-3 years	More than 3 years	Total
Undisputed Unbilled revenue - Considered Good	-	249.85	832.35	-	-	-	1,082.20
Total	-	249.85	832.35	-	-	-	1,082.20



Notes to the Financial Statements for the year ended March 31, 2022

(All amounts in Rs. thousands, unless stated otherwise)

7(iv) Cash and Cash Equivalents	As at		
	March 31, 2022	March 31, 2021	
Balance with banks			
-Current accounts	1,322.48	2,588.56	
-Deposits with original maturity of less than 3 months*	-	13,000.00	
Cheques and drafts on hand	-	862.70	
Total	1,322.48	16,451.26	

\*Short term Deposits are made with banks for varying periods of up to three months depending on the immediate cash requirements of the Company and to earn interest at the respective short term deposit rates.

March 31, 2022March 31, 2021Bank deposits -With original maturity of more than 3 months and upto 12 months $-$ 7,000.00Total $-$ 7,000.008Income tax assets Advance Income TaxMarch 31, 2022March 31, 2021Less : Provision for Income Tax $27,209.50$ $27,036.02$ Less : Provision for Income Tax $(6,137.46)$ $(6,137.46)$ 9Inventories (Valued at lower of cost or net realisable value) As at the end of the year Traded Goods a) Education and Training Material $3,272.98$ $12,230.17$ b) Software $2,145.37$ $4,964.96$ $5,418.35$ $17,195.13$ Traded Goods a) Education and Training Materiala) Education and Training Material $12,230.17$ $36,117.62$ b) Software $4,964.96$ $5,139.44$ Traded Goods a) Education and Training Material $12,230.17$ $36,117.62$ b) Software $ (14,951.88)$ Provision for Inventory# $ (14,951.88)$ Decrease in Inventory# $11,776.78$ $9,1110.05$	7(v)	Bank balances other than above	As at	
With original maturity of more than 3 months and upto 12 months Total $ 7,000.00$ Solution $ 7,000.00$ 8Income tax assets Advance Income Tax Less : Provision for Income Tax $ 7,000.00$ 9Inventories (Valued at lower of cost or net realisable value) As at the end of the year Traded Goods a) Education and Training Material b) Software $ 7,000.00$ $   7,000.00$ $  7,000.00$ $   7,000.00$ $   7,000.00$ $   7,000.00$ $   -$ <th></th> <th></th> <th>March 31, 2022</th> <th>March 31, 2021</th>			March 31, 2022	March 31, 2021
Total- 7,000.00As at8Income tax assets Advance Income TaxMarch 31, 2021 $27, 209.50$ March 31, 2021 $27, 209.50$ 27, 209.50 $27, 036.02$ $(6, 137.46)$ (6, 137.46) $21, 072.04$ 20, 898.569Inventories (Valued at lower of cost or net realisable value) As at the end of the year Traded Goods a) Education and Training Material b) Software3, 272.98 $2, 145.37$ 12, 230.17 $2, 145.37$ 4,964.96 $5, 418.35$ 17, 195.13As at the beginning of the year Traded Goods a) Education and Training Material b) Software3, 272.98 $2, 145.37$ $4, 964.96$ $5, 418.35$ 17, 195.13As at the beginning of the year Traded Goods a) Education and Training Material b) Software12, 230.17 $36, 117.62$ $4, 964.96$ $5, 139.44$ Provision for Inventory#- (14, 951.88)		Bank deposits		
As atMarch 31, 2022 March 31, 2021 $27,036.02$ $(6,137.46)$ $(6,137.46)$ $(6,137.46)$ $(6,137.46)$ $(6,137.46)$ $(21,072.04)$ $20,898.56$ 9Inventories (Valued at lower of cost or net realisable value) As at the end of the year Traded Goods a) Education and Training Material b) SoftwareAs at $3,272.98$ $21,172.04$ As at the beginning of the year Traded Goods a) Education and Training Material b) Software $3,272.98$ $2,145.37$ $4,964.96$ $5,418.35$ $17,195.13$ As at the beginning of the year Traded Goods a) Education and Training Material b) Software $12,230.17$ $4,964.96$ $5,139.44$ Provision for Inventory# $ (14,951.88)$		-With original maturity of more than 3 months and upto 12 months		7,000.00
8         Income tax assets Advance Income Tax Less : Provision for Income Tax         March 31, 2022         March 31, 2021           27,209.50         27,036.02         (6,137.46)         (137.46)         (21,072.04         20,898.56           9         Inventories (Valued at lower of cost or net realisable value) As at the end of the year Traded Goods <ul> <li>a) Education and Training Material</li> <li>b) Software</li> <li>c,418.35</li> <li>17,195.13</li> </ul> 3,272.98     12,230.17     36,117.62     4,964.96     5,139.44     12,230.17     36,117.62     4,964.96     5,139.44     17,195.13     41,257.06     17,195.13     41,257.06     17,195.13     41,257.06     5,138.44     17,195.13     41,257.06     5,138.44     17,195.13     41,257.06     5,138.44     17,195.13     41,257.06     5,138.44     17,195.13     41,257.06     5,138.44     17,195.13     41,257.06     5,138.44     17,195.13     41,257.06     5,138.44     17,195.13     41,257.06     5,138.44     5     17,195.13     41,257.06     5     5     18,88     5     17,195.13     14,257.06     5     14,951.88     5     16,951.88     16,951.88     16,951.88     16,951.88     16,951.88     16,951.88     16,951.88     16,951.88     16,951.88     16,951.88     16,951.88     16,951.88		Total	-	7,000.00
Advance Income Tax $27,209.50$ $27,036.02$ Less : Provision for Income Tax $(6,137.46)$ $(6,137.46)$ <b>21,072.0420,898.569</b> Inventories (Valued at lower of cost or net realisable value) As at the end of the year Traded Goods a) Education and Training Material b) Software $3,272.98$ $12,230.17$ $2,145.37$ As at the beginning of the year Traded Goods a) Education and Training Material b) Software $3,272.98$ $12,230.17$ $2,145.37$ As at the beginning of the year Traded Goods a) Education and Training Material b) Software $12,230.17$ 			As at	
Less : Provision for Income Tax       (6,137.46)       (1,37.46)         21,072.04       20,898.56         9       Inventories (Valued at lower of cost or net realisable value)       March 31, 2022       March 31, 2021         As at the end of the year       Traded Goods       3,272.98       12,230.17         a) Education and Training Material       3,272.98       12,230.17         b) Software       2,145.37       4,964.96         5,418.35       17,195.13         As at the beginning of the year       12,230.17       36,117.62         b) Software       4,964.96       5,139.44         Provision for Inventory#       - (14,951.88)	8	Income tax assets	March 31, 2022	March 31, 2021
(1,072.04) $(20,898.56)$ 21,072.04 $(20,898.56)$ 21,072.04 $(20,898.56)$ <b>As at</b> March 31, 2021As at the end of the yearTraded Goodsa) Education and Training Material $3,272.98$ $12,230.17$ $2,145.37$ $4,964.96$ <b>5,418.35</b> $17,195.13$ As at the beginning of the yearTraded Goodsa) Education and Training Material $12,230.17$ $36,117.62$ $4,964.96$ $5,069.65$ Provision for Inventory#		Advance Income Tax	27,209.50	27,036.02
As at As at the end of the year Traded Goods <ul> <li>a) Education and Training Material</li> <li>b) Software</li> <li>b) Software</li> <li>c) As at the beginning of the year Traded Goods             <ul></ul></li></ul>		Less : Provision for Income Tax	(6,137.46)	(6,137.46)
9       Inventories (Valued at lower of cost or net realisable value)       March 31, 2022       March 31, 2021         As at the end of the year       Traded Goods       3,272.98       12,230.17         a) Education and Training Material       3,272.98       12,230.17         b) Software       2,145.37       4,964.96         5,418.35       17,195.13         As at the beginning of the year       12,230.17       36,117.62         b) Software       4,964.96       5,139.44         Provision for Inventory#       -       (14,951.88)			21,072.04	20,898.56
As at the end of the year         Traded Goods         a) Education and Training Material         b) Software         2,145.37         4,964.96         5,418.35         17,195.13         As at the beginning of the year         Traded Goods         a) Education and Training Material         b) Software         4,964.96         5,418.35         17,195.13         41,257.06         Provision for Inventory#			As at	
Traded Goods       3,272.98       12,230.17         a) Education and Training Material       2,145.37       4,964.96         b) Software       5,418.35       17,195.13         As at the beginning of the year         Traded Goods       12,230.17       36,117.62         a) Education and Training Material       12,230.17       36,117.62         b) Software       4,964.96       5,139.44         Provision for Inventory#       -       (14,951.88)	9	Inventories (Valued at lower of cost or net realisable value)	March 31, 2022	March 31, 2021
a) Education and Training Material       3,272.98       12,230.17         b) Software       2,145.37       4,964.96         5,418.35       17,195.13         As at the beginning of the year         Traded Goods       3) Education and Training Material       12,230.17       36,117.62         b) Software       4,964.96       5,139.44         Provision for Inventory#				
b) Software       2,145.37       4,964.96         5,418.35       17,195.13         As at the beginning of the year         Traded Goods       3) Education and Training Material       12,230.17       36,117.62         b) Software       4,964.96       5,139.44         Provision for Inventory#       -       (14,951.88)			3 272 08	12 220 17
5,418.35         17,195.13           As at the beginning of the year         12,230.17         36,117.62           Traded Goods         12,230.17         36,117.62           a) Education and Training Material         12,230.17         36,117.62           b) Software         4,964.96         5,139.44           Provision for Inventory#         -         (14,951.88)				
Traded Goods       12,230.17       36,117.62         a) Education and Training Material       12,230.17       36,117.62         b) Software       4,964.96       5,139.44         Provision for Inventory#       17,195.13       41,257.06		b) Software		
Traded Goods       12,230.17       36,117.62         a) Education and Training Material       12,230.17       36,117.62         b) Software       4,964.96       5,139.44         Provision for Inventory#       17,195.13       41,257.06		As at the beginning of the year		
b) Software <u>4,964.96</u> 5,139.44 <u>17,195.13</u> 41,257.06 Provision for Inventory# - (14,951.88)				
b) Software <u>4,964.96</u> 5,139.44 <u>17,195.13</u> 41,257.06 Provision for Inventory# - (14,951.88)		a) Education and Training Material	12,230.17	36,117.62
Provision for Inventory# 41,257.06 - (14,951.88)		b) Software	4,964.96	5,139.44
			17,195.13	
Decrease in Inventory* 11,776.78 9,110.05		Provision for Inventory#		(14,951.88)
		Decrease in Inventory*	11,776.78	9,110.05

\* Net of provision for non-moving inventories of Rs. 22,066.52 thousands (Previous year Rs. 20,074.47 thousands). # During the year, the Company has recognised inventory provision amounting to Rs. Nil (Previous year Rs. 14,951.88 thousands) as a exceptional item (Refer note 22).

			As at			
10	Other Assets		March 31, 2022	March 31, 2021		
			Current	t		
i)	Advances to Suppliers in cash or in kind					
	Unsecured, considered good		3,637.23	5,441.17		
		(A)	3,637.23	5,441.17		
ii)	Prepaid Expenses		1,219.71	1,442.52		
		(B)	1,219.71	1,442.52		
iii)	Other Advances recoverable in cash or in kind					
	Unsecured, considered good		2,553.76	3,347.97		
	Unsecured, considered doubtful		48.68	58.89		
	Less: Allowance for doubtful advances		(48.68)	(58.89)		
		(C)	2,553.76	3,347.97		
		Total other assets (A+B+C)	7,410.70	10,231.66		



#### NIIT LEARNING SYSTEMS LIMITED (Formerly Known as Mindchampion Learning Systems Limited) CIN: U72200HR2001PLC099478 Notes to the Financial Statements for the year ended March 31, 2022

# 11 Share capital

#### (All amounts in Rs. thousands, unless stated otherwise)

As at

a) Authorised share capital	Equity sha Rs. 10 e	Redeemable preference shares of Rs. 10 each		
Particulars	Number of shares	Amount	Number of shares	Amount
As at April 01, 2020	70,000,000	700,000.00	10,000,000	100,000
Increase during the year	40,000,000	400,000.00	-	-
Conversion during the year	10,000,000	100,000.00	(10,000,000)	(100,000)
As at March 31, 2021	120,000,000	1,200,000.00	-	-
Increase during the year		-	-	-
As at March 31, 2022	120.000.000	1,200,000,00	-	-

Note:

i) During the Previous year, the Authorised Equity Share Capital of the Company has been increased from Rs. 700,000.00 thousands (divided into 70,000,000 equity shares of Rs. 10 each) to Rs. 1,200,000.00 thousands (divided into 120,000,000 equity shares of Rs. 10 each) by converting existing 10,000,000 Preference Shares of Rs. 10 each into 10,000,000 Equity Shares of Rs. 10 each and by adding creation/addition of new Equity Shares of Rs. 10 each.

	Equity s	hares
Particulars	Number of	Amount
	shares	
As at April 01, 2020	69,064,072	690,640.72
Issued during the year	46,500,000	465,000.00
As at March 31, 2021	115,564,072	1,155,640.72
Issued during the year		-
As at March 31, 2022	115,564,072	1,155,640.72

#### c) Detail of class of Equity Shares held by the Holding Company

Particulars		March .	31, 2022	March 31, 2021					
	raruculars		No. of shares	Amount in Rs.	No. of shares	Amount in Rs.			
	NIIT Limited					115,564,072	1,155,640.72	115,564,072	1,155,640.72

#### d) Details of Shareholders holding more than 5% shares in the Company

	As at				
Particulars	March	31, 2022	March 31, 2021		
	No. of shares	% of Holding	No. of shares	% of Holding	
NIIT Limited	115,564,072	100%	115,564,072	100%	
Total	115,564,072	100%	115,564,072	100%	

Out of the above, 6 Equity Shares are registered in the names of individuals, the beneficial interest of which lies with the Holding Company.

#### e) Terms/ rights attached to equity shares

The Company has one class of equity shares having a par value of Rs. 10 per share. Each shareholder is eligible for one vote per share held. The dividend proposed by the Board of Directors is subject to the approval of the shareholders in the ensuing Annual General Meeting, except in case of interim dividend. In the event of liquidation, the equity shareholders are eligible to receive the remaining assets of the Company after distribution of all preferential amounts, in proportion to their shareholding.

# f) Other details of equity shares for a period of five years immediately preceding March 31, 2022

i) 50,000,000 equity shares of Rs. 10 each were allotted on August 4, 2017 to NIIT Limited by conversion of earlier issued Optionally Convertible Debentures.

#### g) Details of shares held by promoters As at March 31, 2022

As at march 51, 2022						
Particulars	Promoter name	No. of shares at the beginning of the year	Change during the	No. of shares at the end of the year	% of Total Shares	% change during the year
Equity shares of Rs. 10 each fully paid	NIIT Limited	115,564,072	-	115,564,072	100%	0%
Total		115,564,072	-	115,564,072	100%	0%

#### As at March 31, 2021

Particulars	Promoter	No. of shares at the beginning of the year	Change during the	No. of shares at the end of the year	% of Total Shares	% change during the year
Equity shares of Rs. 10 each fully paid	NIIT Limited	69,064,072	46,500,000	115,564,072	100%	67%
Total		69,064,072	46,500,000	115,564,072	100%	67%



Notes to the Financial Statements for the year ended March 31, 2022

(All amounts in Rs. thousands, unless stated otherwise)

		As at	
12	2 Other Equity	March 31, 2022	March 31, 2021
	Reserves and Surplus [Refer note 12(i)]		
	Securities Premium	20,000.00	20,000.00
	Retained Earnings	(1,295,056.86)	(1,290,654.27)
	Other Reserves [Refer note 12(ii)]	142,717.18	142,717.18
	Total reserves and surplus	(1,132,339.68)	(1,127,937.09)
		As at	
12(i)	Reserves and Surplus	March 31, 2022	March 31, 2021
a)	Securities Premium [Refer footnote (i)]		
	Balance at the beginning of the year	20,000.00	20,000.00
	Balance at the end of the year (A)	20,000.00	20,000.00
b)	Retained Earnings		
	Balance at the beginning of the year	(1,290,654.27)	(1,135,163.45)
	Loss for the year	(4,821.59)	(161,244.82)
	Other comprehensive income	419.00	5,754.00
	Balance at the end of the year (B)	(1,295,056.86)	(1,290,654.27)
	Total Reserves and Surplus ( C ) = (A+B)	(1,275,056.86)	(1,270,654.27)
12(ii)	Other Reserves	As at	
		March 31, 2022	March 31, 2021
a)	Other equity [Refer footnote (ii)]		
	Balance at the beginning of the year	142,717.18	146,317.18
	Expenses for issue of equity share capital	-	(3,600.00)
	Balance at the end of the year (D)	142,717.18	142,717.18
	Total Other Equity (C+D)	(1,132,339.68)	(1,127,937.09)

# Footnote :

(i) The amount represents the additional amount shareholders paid for their issued shares that was in excess of the par value of those shares. The same can be utilised for the items specified under section 52 of Companies Act, 2013.

(ii) It represents the equity instrument of compound financial instrument (OCDs) (net of expenses for issue of share capital).



(All amounts in Rs. thousands, unless stated otherwise)

### NIIT LEARNING SYSTEMS LIMITED

(Formerly Known as Mindchampion Learning Systems Limited)

CIN: U72200HR2001PLC099478

Notes to the Financial Statements for the year ended March 31, 2022

#### 13 Financial Liabilities

130	Ð.	Trade	Paval	bles

	As at	
(i) Trade Payables	March 31, 2022	March 31, 2021
Total outstanding dues of Creditors other than Micro enterprises & small enterprises	98,356.35	104,318.67
Total outstanding dues of micro enterprises and small enterprises	87.64	-
Trade payables to related parties (Refer note 28)	6,839.55	4,263.96
Total trade payables	105,283.54	108,582.63

Trade payables are non-interest bearing and are normally settled on 45 days term.

Parties covered under Micro, Small and Medium-Enterprises Development Act, 2006 (MSMED Act) for the year ended March 31, 2022 have been identified on the basis of information available with the Company. Disclosures as per Section 22 of the Micro, Small and Medium Enterprises Development (MSMED) Act, 2006 are as follows:

Particulars	March 31, 2022	March 31, 2021
a) the principal amount and the interest due thereon remaining unpaid to any supplier		
i) Principal amount	87.64	-
ii) Interest thereon	-	-
b) the amount of payment made to the supplier beyond the appointed day and the interest thereon, during an accounting year		
i) Principal amount	12.39	520.71
ii) Interest thereon	0.02	3.00
c) the amount of interest due and payable for the year of delay in making payment (which have been paid but beyond the appointed day during the year)		
but without adding the interest specified under this Act	-	-
d) the amount of interest accrued and remaining unpaid at the end of each accounting year	-	-
e) amount of further interest remaining due and payable even in the succeeding years, until such date when the interest dues above are actually paid to the		
small investor	-	-

#### Trade payables Ageing Schedule As at March 31, 2022

115 Ht 1914 CH 51, 2022						
		Outstand	Outstanding for following periods from due date of payment			
Particulars	Not due	Less than 1 year	1-2 years	2-3 years	More than 3 years	Total
Undisputed outstanding dues of micro enterprises and small enterprises	87.64	-	-	-	-	87.64
Undisputed outstanding dues of creditors other than micro enterprises and small enterprises	11,512.42	636.16	289.46	15.59	14,822.06	27,275.69
Total	11,600.06	636.16	289.46	15.59	14,822.06	27,363.33
Add: Unbilled dues						77,920.21
Total trade payables						105,283.54

#### As at March 31, 2021

		Outstanding for following periods from due date of payment				
Particulars	Not due	Less than 1 year	1-2 years	2-3 years	More than 3 years	Total
Undisputed outstanding dues of micro enterprises and small		_				_
enterprises	-	-	-	-	-	-
Undisputed outstanding dues of creditors other than micro	7,350.96	5,761,23	1.082.89		14.822.06	29.017.15
enterprises and small enterprises	7,550.90	5,701.25	1,062.69	-	14,622.00	29,017.15
Total	7,350.96	5,761.23	1,082.89	-	14,822.06	29,017.15
Add: Unbilled dues						79,565.48
Total trade payables						108,582.63

	As at	
13(ii) Other Financial Liabilities	March 31, 2022 March 31, 20	21
	Current	
Other Payables *	8,696.75 11,624.	31
Total other financial liabilities	8,696.75 11,624.	31

\* Includes Payable to Employees amounting to Rs. 8,399.83 thousands (Previous year Rs. 11,043.52 thousands) out of which Payables to Key Managerial Person amounting to Rs. 37.00 thousands (Previous year Rs. 153.21 thousands).

				As at	
14	Provisions			March 31, 2022	March 31, 2021
	Provision for Employee Benefits :				
	Provision for Gratuity (Refer note 26)			3,772.51	6,948.71
	Provision for Compensated Absences			2,795.00	3,187.00
	Total Provision			6,567.51	10,135.71
			-		
			А	s at	
15	Other Liabilities	March 31, 2022	March 31, 2021	March 31, 2022	March 31, 2021
		Non-cu	irrent	Curren	ıt
	Contract Liabilities (Refer note 31)				
	-Deferred Revenue	-	5.21	1,769.40	3,744.18
	-Advances from Customers	-	-	5,888.55	9,546.41
	Statutory Dues*	-	-	9,226.54	8,524.43
	Total other liabilities	-	5.21	16,884.49	21,815.02

\* Statutory Dues mainly includes withholding tax, Goods and service tax and Contribution to Provident fund etc.



# NIIT LEARNING SYSTEMS LIMITED (Formerly Known as Mindchampion Learning Systems Limited) CIN: U72200HR2001PLC099478 Notes to the Financial Statements for the year ended March 31, 2022

(All amounts in Rs. thousands, unless stated otherwise)

	Year ended		
16 Revenue From Operations (Refer note 31)	March 31, 2022	March 31, 2021	
Sale of Products :			
-Courseware and Training Material	26,628.79	42,678.07	
-Hardware & Accessories	1,592.87	6,802.63	
Sale of Services	62,900.19	80,764.67	
	91,121.85	130,245.37	

	Year ended		
17 Other Income	March 31, 2022	March 31, 2021	
Interest Income on Bank Deposits carried at amortized cost	993.12	181.16	
Interest income on income tax refund received	1,111.95	5,410.47	
Net gain on Investment carried at fair value through profit or loss	1,894.34	431.83	
Gain on sale / disposal of Property, Plant and Equipment and Intangible assets (Net)	738.37	664.20	
Gain on foreign currency translation and transaction (net)	142.35	-	
Gain on termination of Leases (Net) (Refer note5(ii))	-	18.61	
Provision for Doubtful debts written back (Refer note 25)	7,814.70	-	
Provision / Other Liabilities written back	2,424.10	5,710.89	
Other Non-Operating Income	820.81	3,147.45	
-	15,939.74	15,564.61	

	Year ended		
18 Employee Benefits Expenses#	March 31, 2022	March 31, 2021	
Salary,Wages and Bonus	58,574.54	134,500.65	
Contribution to Provident and other Funds (Refer note 26)**	3,553.98	9,102.94	
Share Based Payments (Refer note 28)*	3,199.93	273.72	
Staff Welfare expense	619.75	1,589.89	
	65,948.20	145,467.20	

# Net of Rs. Nil (Previous year Rs. 681.34 thousands) capitalized in intangible assets (Refer note 6).\*Share Based Payments Expenses are payable to the Holding Company.

\*\* There are numerous interpretative issues relating to the Supreme Court (SC) judgement on Provident fund dated February 28, 2019. As a matter of caution, the Company has implemented the provisions on a prospective basis from the date of the SC order. The Company will assess its position, on receiving further clarity on the subject.

19 Finance Costs	Year ende	ed
	March 31, 2022	March 31, 2021
Interest Expense*	45.76	17,721.84
Interest on lease liabilities [Refer note 5(ii)]	7.63	41.12
Other Borrowing Costs (Refer note 28)	-	150.68
	53,39	17,913.64

\* Includes interest paid to Holding company (Refer note 28).



Notes to the Financial Statements for the year ended March 31, 2022

	(A	Il amounts in Rs. thou	isands, unless stated otherwise
		Ye	ear ended
0 Other Expenses*		March 31, 2022	March 31, 202
Equipment Hiring [Refer note 5(i)]	_	38.23	86.89
Freight and Cartage		2,909.39	3,631.50
Rent [Refer note 5(i)]		1,438.81	6,255.65
Rates and Taxes		-	65.1
Power & Fuel		124.98	698.15
Communication		514.02	1,678.10
Legal and Professional (Refer note 21)		4,206.20	10,228.4
Management Cost Recovery by Holding Company		2,843.31	4,670.4
Travelling and Conveyance		386.99	1,492.9
Allowance for Doubtful Debts (Refer note 25)		-	24,121.9
Allowance for Doubtful Advances and Deposits		49.59	27.2
Advances written off	29.79		278.03
Less:- Provision for advances written back	(29.79)	-	(278.03) -
Insurance		1.96	5.0
Repairs and Maintenance			
- Plant and Machinery		394.03	855.3
- Buildings		10.11	47.1
- Others		179.66	1,077.1
Consumables		201.27	199.3
Loss on Foreign Currency Translation and Transaction (net)		-	193.5
Security and Administration Services		134.29	894.3
Bank Charges		243.46	64.9
Marketing & Advertising Expenses		302.94	175.9
Sundry Expenses		171.06	392.03
		14,150.30	56,861.20

\* Net of Rs. Nil (Previous year Rs. 0.18 thousands) capitalized in intangible assets (Refer note 6).

	Year en	ded
21 Payment To Auditors (included in legal and professional fees and exceptional)	March 31, 2022	March 31, 2021
As Auditor		
- Audit Fee	523.80	523.80
- Certification Fee (Includes GST)	295.00	-
- Reimbursement of expenses	40.33	40.33
	859.13	564.13
	Year en	ded

	rearen	aea
22 Exceptional Items	March 31, 2022	March 31, 2021
Provision for Impairment on Intangible assets [Refer note-(i) below]	-	(23,362.34)
Provision for Doubtful debts [Refer note-(i) below]	-	(3,450.72)
Provision for Inventory [Refer note-(i) below]	-	(14,951.88)
Legal and professional cost towards scheme of arrangement [Refer note-(ii) below]	(295.00)	-
Total	(295.00)	(41,764.94)

 During the previous year, the Company has assessed the possible effects that may result from COVID-19 on the carrying value of assets and created an additional provision for doubtful debts, inventories and intangible assets.

(ii) Expenses related to the Composite Scheme of Arrangement under section 230 to 232 and other applicable provisions of the Companies Act 2013 between NIIT Limited (Transferor Company)and NIIT Learning Systems Limited (Formerly known as Mindchampion Learning Systems Limited) (Transferee Company) have been recognised as an exceptional item (Refer note 33(ix)).

# 23 Income tax expense

	Year ei	nded
(a) Income tax expense	March 31, 2022	March 31, 2021
Current tax		
Write off Foreign tax credit	271.02	774.94
Total current tax expense	271.02	774.94
Income tax expense	271.02	774.94

During the year, there is loss as per Income tax act 1961, therefore no tax is payable.

Due to continuing business losses and lack of future taxable profits the Company has not recognized deferred tax asset.

### (b) Reconciliation of tax expense and the accounting profit multiplied by India's tax rate:

(b) Reconcination of tax expense and the accounting profit multiplied by findia's tax rate.	Year en	ided
	March 31, 2022	March 31, 2021
Loss before Tax	(4,550.57)	(160,469.88)
Write off Foreign tax credit	271.02	774.94
Total tax expenses	271.02	774.94



Notes to the Financial Statements for the year ended March 31, 2022

(All amounts in Rs. thousands, unless stated otherwise)

# 24 Fair value measurements

# (i) Fair value hierarchy

To provide indication about the reliability of the inputs used in determining fair value, the Company has classified its financial instruments into the three levels prescribed under the accounting standard explained below:

Level 1: Level 1 hierarchy includes financial instruments measured using quoted prices. This includes listed equity instruments, traded bonds and mutual funds that have quoted price. The fair value of all equity instruments (including bonds) which are traded in the stock exchanges is valued using the closing price as at the reporting period. The mutual funds are valued using the closing net asset value.

Level 2: The fair value of financial instruments that are not traded in an active market (for example foreign exchange forward contracts) is determined using valuation techniques which maximize the use of observable market data and rely as little as possible on entity-specific estimates. If all significant inputs required to fair value an instrument are observable, the instrument is included in level 2.

Level 3: If one or more of the significant inputs is not based on observable market data, the instrument is included in level 3. This is the case for unlisted equity securities, contingent consideration and indemnification asset included in level 3.

The Company's policy is to recognize transfers into and transfers out of fair value hierarchy levels at the end of reporting period.

# (ii) Valuation technique used to determine fair value

Specific valuation techniques used to value financial instruments include:

- The use of quoted market prices for similar instruments.

- The fair value of forward foreign exchange contracts is determined using Mark to Market Valuation by the respective bank at the balance sheet date.

- The fair value of the remaining financial instruments is determined using discounted cash flow analysis.

# Financial instruments by category and hierarchy of measurement

	As at			
	March 3	1, 2022	March 31, 20	21
	FVTPL	Amortised cost	FVTPL	Amortised cost
Financial assets				
Investments	68,820.08	-	46,929.05	-
Trade receivables	-	35,025.01	-	59,282.86
Cash and bank balances	-	1,322.48	-	16,451.26
Bank balances other than above	-	-	-	7,000.00
Other financial assets	-	21,611.50	-	1,562.28
Total financial assets	68,820.08	57,958.99	46,929.05	84,296.40
Financial liabilities				
Lease liabilities	-	317.97	-	183.69
Trade payables	-	105,283.54	-	108,582.63
Other financial liabilities	-	8,696.75	-	11,624.31
Total financial liabilities	-	114,298.26	-	120,390.63

.....

As of March 31, 2022 and March 31, 2021, the fair value of cash and bank balances, trade receivables, other financial assets and liabilities, trade payables approximate their carrying amount largely due to nature of these instruments.



NIIT LEARNING SYSTEMS LIMITED (Formerly Known as Mindchampion Learning Systems Limited) CIN: U72200HR2001PLC009478 Notes to the Financial Statements for the year ended March 31, 2022

(All amounts in Rs. thousands, unless stated otherwise)

#### 25 Financial risk management

The Company's principal financial liabilities, other than derivatives, comprise loans and borrowings, trade and other payables. The main purpose of these financial liabilities is to finance the Company's operations and to provide guarantees to support its operations. The Company's principal financial assets include, trade and other receivables, and cash and short-term deposits that derive directly from its operations.

The Company is exposed to market risk, credit risk and liquidity risk. The Company's senior management overses the management of these risks. The Company's senior management is supported by a financial risk committee that advises on financial risk and the appropriate financial risk governance framework for the Company. The financial risk committee provides assurance to the Company's senior management that the Company's famical risk activities are governed by appropriate policies and procedures and the financial risk are identified, measured and managed in accordance with the Company's policies and risk objectives. It is the Company's policy that no trading in derivatives for speculative purposes may be undertaken. The Board of Directors review and agrees policies for managing each of these risks, which are summarised below:

#### (A) Credit risk

Credit risk refers to the risk of default on its obligation by the counter party resulting in a financial loss. The maximum exposure to the credit risk at the reporting date is primarily from trade receivables amounting thes. 35,025.01 thousands and Rs. 59,282.86 thousands as of March 31, 2021, respectively. Tade receivables and March 31, 2021, respectively. Tade receivables and unbilled revenue at popularly unserved and are drived prime revenue earned through government customers and other corporate customers. The Company has used the expected credit loss model to assess the impairment loss or gain on trade receivables and unbilled revenue, and hard it wherever appropriate. The following table gives the movement in allowance for expected credit loss.

#### Reconciliation of loss allowance provision - Trade receivables

Particulars	Amount in Rs.
Loss allowance as on April 01, 2020	173,623.93
Add: Provision for Expected credit loss (Refer note 20)	24,121.90
Add: Additional provisional created through exceptional (Refer note 22)	3,450.72
Loss allowance as on March 31, 2021	201,196.55
Less: Reversal of provision for Expected credit loss (Refer note 17)	(7,814.70)
Loss allowance as on March 31, 2022	193,381.85

#### (B) Liquidity risk

The Company's principal sources of liquidity are eash and eash equivalents and the eash flow that is generated from operations. The Company has no outstanding borrowings except and working capital limits from banks. Working capital limit is secured by a first charge on the book debts of the Company and by a second charge on movable assets of the Company. However, the Company believes that the working capital is sufficient to meet its current requirements. Accordingly, no liquidity risk is perceived.

#### (i) Maturities of financial liabilities

The table below provides details regarding the contractual maturities of significant financial liabilities as at March 31, 2022:

Particulars	Less than 1 year	Between 1 and 2 years	Between 2 and 5 years	Total
Lease liabilities	317.97	-	-	317.97
Trade payables	105,283.54	-	-	105,283.54
Other financial liabilities	8,696.75	-	-	8,696.75
Total non-derivative liabilities	114,298.26	-	-	114,298.26

The table below provides details regarding the contractual maturities of significant financial liabilities as at March 31, 2021:

Particulars	Less than 1 year	Between 1 and 2 years	Between 2 and 5 years	Total
Lease liabilities	183.69	-	-	183.69
Trade payables	108,582.63	-	-	108,582.63
Other financial liabilities	11,624.31	-		11,624.31
Total non-derivative liabilities	120,390.63	-	-	120,390.63

#### (C) Market risk

Market risk is the risk that the fair value of future eash flows of a financial instrument will fluctuate because of changes in market prices. Market risk comprises three types of risk: interest rate risk, currency risk and other price risk, such as equity price risk and commodity risk. Financial instruments affected by market risk include loans and borrowings, deposits, investments measured at FVTPL and derivative financial instruments.

#### (i) Interest rate risk

Interest rate risk is the risk that the fair value or future cash flows of a financial instrument will fluctuate because of changes in market interest rates. There are no significant borrowings on the financial statements. Hence, there is no significant concentration of interest rate risk.

#### (ii) Foreign currency risk

The Company operates internationally and is exposed to foreign exchange risk arising from foreign currency transactions, primarily with respect to the USD. Foreign exchange risk arises from future commercial transactions and recognised assets and liabilities denominated in a currency that is not the Company's functional currency (INR). The Company evaluates its exchange rate exposure arising from these transactions and enters into foreign exchange forward contracts to hedge forecasted cash hows denominated in foreign currency and entersore.

The Company's exposure to foreign currency risk at the end of the reporting year expressed in INR, are as follows

	As at March 31, 2022 USD	As at March 31, 2021 USD
Financial assets Trade receivables	1,057.38	1,320.70

#### Sensitivity

The sensitivity of profit or loss to changes in the exchange rates arises mainly from foreign currency denominated financial instruments.

	Impact on Profit and Loss		Impact on Profit and Loss	
Particulars	Gain / (Loss) on	Gain / (Loss) on	Gain / (Loss) on	Gain / (Loss) on
	Appreciation Depreciation		Appreciation	Depreciation
1% appreciation / depreciation in Indian Rupees against following foreign currencies *:				
USD	10.57	(10.57)	13.21	(13.21)
	10.57	(10.57)	13.21	(13.21)

\* Holding all other variables constant

USD: United States Dollar



(Formerly Known as Mindchampion Learning Systems Limited)

CIN: U72200HR2001PLC099478

Notes to the Financial Statements for the year ended March 31, 2022

(All amounts in Rs. thousands, unless stated otherwise)

Year ended

March 31, 2021

2,262.00

682.41

2,944.41

March 31, 2022

983.00

307.66

1.290.66

# 26 Employee Benefits

# A) Defined Contribution Plans

The Company makes contribution towards Superannuation Fund and Pension Scheme to the defined contribution plans for eligible employees.

The Company has charged the following costs in Contribution to Superannuation and Other Funds in the Statement of Profit and Loss:-

Particulars	Year ended	
	March 31, 2022	March 31, 2021
Employers' Contribution to Superannuation Fund	298.38	573.25
Employers' Contribution to Employees Pension Scheme	885.03	2,954.88
Employers' Contribution to Employee National Pension System	100.54	175.51
Total	1,283.95	3,703.64

The Company has charged the following costs in Contribution to Superannuation and Other Funds in the Statement of Profit and Loss for Key Management Personnel:

	Year ended	
	March 31, 2022	March 31, 2021
Employers' Contribution to Superannuation Fund	234.05	274.53
Employers' Contribution to Employees Pension Scheme	23.75	30.00
Employers' Contribution to Employee National Pension System	93.70	138.45
Total	351.50	442.98

# **B)** Defined Benefit Plans

# 1. Provident Fund

The Company makes contributions to the "NIIT LIMITED EMPLOYEES' PROVIDENT FUND TRUST" ("the Trust"), in respect of employees deputed from the Holding Company. The plan has been classified as a Defined Benefit plan in accordance with Ind AS-19 'Employee Benefits'. During the year the Company contributed Rs. 979.36 thousands (Previous year Rs. 2,454.90 thousands) to the Trust. The Company has an obligation to make good the shortfall, if any, between the return from the investments of the Trust and the notified interest rate. The Company's obligation in this regard is actuarially determined and provided for if the circumstances indicate that the Trust may not be able to generate adequate returns to cover the interest rates notified by the Government. Based on actuarial valuation carried out, there is no shortfall to be provided by the Company.

2. Gratuity Fund - Funded		As	at
Particulars		March 31, 2022	March 31, 2021
i) Change in Present value of Obligation:-			
Present value of obligation as at beginning of the year		7,586.41	12,371.00
Interest cost		444.66	747.41
Current service cost		983.00	2,262.00
Acquisition (credit) / cost		(223.00)	(313.00)
Benefits paid from plan assets		(927.00)	(1,724.00)
Actuarial gain - experience		(1,906.00)	(6,438.00)
Actuarial loss - financial assumptions		1,457.00	681.00
Present value of obligation as at the year end		7,415.07	7,586.41
		As	at
		March 31, 2022	March 31, 2021
ii) Change in value of Plan Assets			
Fair value of Plan Assets as at the beginning of the year		637.70	1,112.70
Acquisition adjustment		(223.00)	(313.00)
Expected return on Plan Assets		137.00	65.00
Contributions		4,047.86	1,500.00
Benefits Paid		(927.00)	(1,724.00)
Return on plan assets greater than discount rate		(30.00)	(3.00)
Fair value of Plan Assets as at the end of the year		3,642.56	637.70
iii) Amount of Asset/ (Liability) recognised in the Balance Sheet:-	Fair value of Plan Assets as at the end of	Present value of obligation as at the end of the year	Liability recognised in Balance Sheet
	the year		
As at March 31, 2022	3,642.56	· · · · · ·	(3,772.51)
As at March 31, 2021	637.70	7,586.41	(6,948.71)

iv) Gratuity Cost recognised in the Statement of Profit and Loss:-Particulars Current service cost Interest cost

Expense recognised in the Statement of Profit and Loss

Estimated contributions for the year ended on March 31, 2023 is Rs. 3,772.51 thousands (Previous year Rs. 6,948.71 thousands).



# NIIT LEARNING SYSTEMS LIMITED

# (Formerly Known as Mindchampion Learning Systems Limited)

## CIN: U72200HR2001PLC099478

# Notes to the Financial Statements for the year ended March 31, 2022

(All amounts in Rs. thousands, unless stated otherwise)

v) Remeasurement (gain)/loss recognised through Other Comprehensive Income:-	Year e	ended
Particulars	March 31, 2022	March 31, 2021
Actuarial loss - experience	(1,906.00)	(6,438.00)
Actuarial loss - financial assumptions	1,457.00	681.00
Return on plan assets (greater) / less than discount rate	30.00	3.00
Gain recognised through other comprehensive Income	(419.00)	(5,754.00)
	As	at
vi) Assumptions used in accounting for gratuity plan:-	As March 31, 2022	at March 31, 2021
vi) Assumptions used in accounting for gratuity plan:- Discount Rate (Per Annum)		
Discount Rate (Per Annum)	March 31, 2022 6.75% 16% for FY 2022-23 & FY	March 31, 2021 6.25% 12% for FY 2021-22 & FY
	<b>March 31, 2022</b> 6.75%	March 31, 2021 6.25%

Estimates of future salary increase considered in actuarial valuation, takes into account inflation, seniority, promotion and other relevant factors such as supply and demand in the employment market.

# vii) Investment details of Plan Assets:-

The plan assets are maintained with Life Insurance Corporation of India Gratuity Scheme. The details of investment maintained by Life Insurance Corporation are not available with the Company and have not been disclosed.

The expected return on plan assets is determined considering several applicable factors mainly the compensation of plan assets held, assessed risk of asset management, historical result of the return on plan assets.

### viii) Sensitivity analysis

The sensitivity of the defined benefit obligation to changes in the weighted principal assumptions is:

	Im	pact on defined benefit oblig	gation
	Change in assumption	Increase in assumption	Decrease in assumption
	March 31, 2022	March 31, 2022	March 31, 2022
Discount rate	0.50%	(387.00)	417.00
Salary growth rate	0.50%	399.00	(374.00)
Withdrawal rate	5.00%	(711.00)	702.00
	Im	pact on defined benefit oblig	gation
	Change in assumption	Increase in assumption	Decrease in assumption
	March 31, 2021	March 31, 2021	March 31, 2021
Discount rate	0.50%	(380.00)	411.00
Salary growth rate	0.50%	400.00	(374.00)
Withdrawal rate	5.00%	(459.00)	472.00

The above sensitivity analyses are based on a change in an assumption while holding all other assumptions constant. In practice, this is unlikely to occur, and changes in some of the assumptions may be correlated. When calculating the sensitivity of the defined benefit obligation to significant actuarial assumptions the same method (present value of the defined benefit obligation calculated with the projected unit credit method at the end of the reporting period) has been applied as and when calculating the defined benefit liability recognised in the balance sheet.

# ix) The major categories of plan assets are as follows:

	March 31, 2022	March 31, 2021
Scheme of insurance - conventional products	100%	100%

#### **Risk exposure**

Through its defined benefit plans, the Company is exposed to a number of risks, the most significant of which are market volatility, changes in inflation, changes in interest rates, rising longevity, changing economic environment, regulatory changes etc. The Company ensures that the investment positions are managed within an asset and liability matching framework that has been developed to achieve investments which are in line with the obligations under the employee benefit plans. Within this framework, the Company's asset-liability matching objective is to match assets to the obligations by investing in securities to match the benefit payments as they fall due.

The Company actively monitors how the duration and the expected yield of the investments are matching the expected cash outflows arising from employee benefit obligations. The Company has not changed the processes used to manage its risks from previous periods. Investments are well diversified, such that failure of any single investment should not have a material impact on the overall level of assets.



n - the second - second - the second - the second

# NIIT LEARNING SYSTEMS LIMITED (Formerly Known as Mindchampion Learning Systems Limited) CIN: U72200HR2001PLC099478

Notes to the Financial Statements for the year ended March 31, 2022

	(All amounts in Ks. thousands, unle	ss stated otherwise)	
Loss Per Share	Year en	ded	
	March 31, 2022	March 31, 2021	
Loss attributable to Equity Shareholders (A)	(4,821.59)	(161,244.82)	
Weighted average number of Equity Shares outstanding during the year (Nos.) - (B)	115,564,072	93,540,784	
Nominal Value of Equity Shares (Rs.)	10	10	
Basic loss per Share (Rs.) (A/B)	(0.04)	(1.72)	
Diluted loss per Share (Rs.) (A/B)	(0.04)	(1.72)	
*As there are no dilutive securities at the year end, the basic and diluted earnings per share are	same.		

#### **Related Party Transactions** 28

27

A. Related party relationship where control exists:

Holding Company - NIIT Limited

#### B. Fellow Subsidiaries

- NIIT Institute of Finance Banking and Insurance Training Limited
- NIIT Institute of Process Excellence Limited (Under Voluntary Liquidation w.e.f. February 19, 2020)
- NIIT Yuva Jyoti Limited (Liquidated on February 25, 2022)
- NIIT USA Inc, USA
- Stackroute Learning Inc, USA (subsidiary of entity at serial no. 4) 5
- NIIT Limited, UK
- NIIT Malaysia Sdn. Bhd, Malaysia
- NIIT West Africa Limited
- NIIT GC Limited, Mauritius
- 10 NIIT (Ireland) Limited
- 11 NIIT Learning Solutions (Canada) Limited (subsidiary of entity at serial no. 10)
- 12 Eagle international Institute Inc. USA (subsidiary of entity at serial no. 4 till June 30, 2021, merged with NIIT (USA) Inc, USA w.e.f. July 01, 2021)
- 13 Eagle Training Spain, S.L.U (subsidiary of entity at serial no. 12 till June 30, 2021, Subsidiary of Entity at Serial no. 4 w.e.f. July 01, 2021)
- 14 PT NIIT Indonesia, Indonesia (under liquidation)
- 15 NIIT China (Shanghai) Limited, Shanghai (subsidiary of entity at serial no. 9)
- 16 NIIT Wuxi Service Outsourcing Training School, China (Deregistered on June 24, 2020) (subsidiary of entity at serial no. 15)
- Wuxi NIIT Information Technology Consulting Limited, China (entity closed on October 30, 2020) (subsidiary of entity at serial no. 15)
- 18 Su Zhou NIIT Information Technology Consulting Limited, China (subsidiary of entity at serial no. 17, ceases to exist as step-down subsidiary of the Company w.e.f. October 30, 2020)
- 19 Changzhou NIIT Information Technology Consulting Limited, China (subsidiary of entity at serial no. 17, ceases to exist as step-down subsidiary of the Company subsidiary w.e.f. October 30, 2020)
- 20 Chengmai NIIT Information Technology Company Limited, China (Under process of closing) (subsidiary of entity at serial no. 15)
- Chongqing An Dao Education Consulting Limited, China (subsidiary of entity at serial no. 15)
- 22 Chongqing NIIT Education Consulting Limited, China (Closed on January 20, 2021) (subsidiary of entity at serial no. 15)
- 23 NingXia NIIT Education Technology Company Limited, China (subsidiary of entity at serial no. 15)
- 24 Guizhou NIIT information technology consulting Co., Limited, China (subsidiary of entity at serial no. 15)
- 25 NIIT (Guizhou) Education Technology Co., Limited, China (subsidiary of entity at serial no. 15)
- 26 RPS Consulting Private Limited (w.e.f. October 01, 2021)

### C. Other related parties with whom the Company has transacted

#### Key Management Personnel

- Mr. Umesh Kumar Gola (Chief Financial Officer) (till September 30, 2021)
- Ms. Leena Khokha (Manager)
- Mr. Vijay K Thadani (Non Executive Director)
- 4 Mr. P Rajendran (Chairman & Non Executive Director)
- Mr. Sapnesh Kumar Lalla (Non Executive Director)
- 6 Mr. Amit Roy (Non Executive Director) (resigned w.e.f. March 31, 2021)
- Mr. Anand Sudarshan (Non Executive Independent Director) (tenure completed on March 13, 2021)
- Mr. Sanjay Kumar Jain (Chief Financial Officer) (w.e.f. March 01, 2022)
- 9 Ms. Lata Vaidyanathan (Non Executive Independent Director-) (tenure completed on May 08, 2021)
- 10 Ms. Mita Brahma (Non Executive Director) (w.e.f. August 05, 2021)
- b) Parties in which the Key Managerial Personnel are interested
- NIIT Foundation

# D. Key Management Personnel compensation

Key Management Personnel compensation	Year end	led
	March 31, 2022	March 31, 2021
Short-term employee benefits	7,566.10	7,101.11
Post-employment benefits	1,962.74	2,680.65
Share based payments	=	1,499.81
Sitting Fees paid to Non Executive Directors	-	400.00
Total compensation	9,528.84	11,681.57

#### E. Terms and conditions

Transactions with related parties during the year were based on terms that would be available to third parties. All transactions were made on normal commercial terms and conditions and at market rates.

All outstanding balances are unsecured and are repayable in cash



Notes to the Financial Statements for the year ended March 31, 2022

# 28 Related Party Transactions ( Contd.)

F. Details of significant transactions with the Related Parties carried out in ordinary course of business:-(All amounts in Rs. thousands, unless stated otherwise)

		(1 in anotants in res. thousands, amos	stated other wise)
Nature of Transactions	Holding Company	Parties in which Key Management Personnel of the Company are interested*	Total
Sale of Goods- Revenue	-		_
	(140.89)	(2,085.56)	(2,226.45)
Sale of services- Revenue	30,979.23		30,979.23
	(28,407.49)	-	(28,407.49)
Sale of fixed assets	401.86	-	401.86
	(720.25)	-	(720.25)
Recovery of Expenses From	46.15	-	46.15
	-	-	-
Purchase of Services-Professional Technical & Outsourcing	7,500.59	-	7,500.59
expenses and others	(1,732.13)	-	(1,732.13)
Management Cost Recovery- Other Expenses	2,843.31	-	2,843.31
	(4,670.45)	-	(4,670.45)
Corporate Guarantee Charges- Other Borrowing Costs	-	-	-
	(150.68)	-	(150.68)
Recovery of Share Based Payments by	3,199.93	-	3,199.93
	(273.72)	-	(273.72)
Recovery of Expenses By	1,523.49	-	1,523.49
	(8,406.38)	-	(8,406.38)
Interest Expense- Finance Cost	-	-	-
	(17,718.22)	-	(17,718.22)
Issuance of Equity share capital	-	-	_
	(465,000.00)	-	(465,000.00)
Loan Taken	-	-	-
	(50,000.00)	-	(50,000.00)
Loan Repaid	-	-	-
	(350,000.00)	-	(350,000.00)

\*During the year the Company has donated certain Intellectual Property Rights (Trademark/Copyrights/ Patent/Design etc. including software) ["IPR"] to NIIT Foundation (NF) a not-for-profit education society (NGO). These IPRs have Nil carrying value in the books of the Company. Fair value of these IPRs is Rs. 460 thousands as per report of independent valuer.

# G. Details of outstanding balances with related parties:

Particulars	Holding Company	Parties in which Key Management Personnel are interested	Key Management Personnel	Total
i) Trade Payables				
March 31, 2022	6,839.55	-	-	6,839.55
March 31, 2021	(4,263.96)	-	-	(4,263.96)
ii) Trade Receivables				
March 31, 2022	9,464.38	-	-	9,464.38
March 31, 2021	(9,649.53)	(1,209.91)	-	(10,859.44)
iii) Other Payables				
March 31, 2022	-	-	37.00	37.00
March 31, 2021	-	-	(153.21)	(153.21)

Previous year figures are given in parenthesis.



# (Formerly Known as Mindchampion Learning Systems Limited)

CIN: U72200HR2001PLC099478

Notes to the Financial Statements for the year ended March 31, 2022

(All amounts in Rs. thousands, unless stated otherwise)

# 29 Contingent Liabilities and Commitments

#### A. Contingent Liabilities

As at		
March 31, 2022	March 31, 2021	
589.32	-	
19,422.73	-	
20,012.05	-	
	March 31, 2022 589.32 19,422.73	

# b) Guarantees

Bank Guarantees issued by Bankers outstanding at the end of the year Rs. 20,010.15 thousands (Previous year Rs. 230.04 thousands).

### B. Capital and other commitments - Nil (Previous year Nil)

#### 30 Segment Information

The Company is engaged in providing Education & Training Services in a single geography. Based on "Management Approach", as defined in Ind AS 108 – Operating Segments, the Chief Operating Decision Maker (CODM) evaluates the performance and allocates resources based on the analysis of performance of the Company as a whole. Its operations are, therefore, considered to constitute a single segment in the context of Ind AS 108 – Operating Segments.

The Company operates in a single geography (India) and accordingly, secondary segment reporting is not applicable.

# 31 Disclosure under Ind AS - 115 (Revenue from contracts with customers)

		Year e	Year ended		
a.	Disaggregated revenue information	March 31, 2022	March 31, 2021		
	Type of Services				
	Sale of Courseware and Training Material	26,628.79	42,678.07		
	Sale of Hardware & Accessories	1,592.87	6,802.63		
	Sale of Services	62,900.19	80,764.67		
		91,121.85	130,245.37		
	Timing of Revenue Recognition				
	Goods (Courseware, Training Material, Hardware & Accessories) transferred				
	at a point in time	28,221.66	49,480.70		
	Services transferred over time (Training Services)	62,900.19	80,764.67		
		91,121.85	130,245.37		
b.	Trade receivables and Contract Balances				
	Trade Receivables [Refer note 7(ii)]	35,025.01	59,282.86		
	Contract Assets [Refer note 7(iii)]	1,144.70	1,082.20		
	Contract Liabilities [Refer note 15]	(7,657.95)	(13,295.80)		
		28,511.76	47,069.26		

Trade receivables are non-interest bearing and are generally on terms of 60 - 90 days. A sum of Rs (7,814.70 thousands) (Previous year Rs. 27,572.62 thousands) is recognised as (reversal)/provision for expected credit losses on trade receivables during the year.

The Company classifies the right to consideration in exchange for deliverables as either a receivable or as unbilled revenue. A receivables is right to consideration that is unconditional upon passage of time. Revenue for ongoing services at the reporting date yet to be invoiced is recorded as unbilled revenue.

# c. Reconciliation of revenue recognised in the statement of profit and loss with the contracted price

	Year er	Year ended		
	March 31, 2022	March 31, 2021		
Revenue as per contracted price	90,951.59	126,942.06		
Adjustments				
(Reversal of sales return)(net)	(170.26)	(3,303.31)		
	91,121.85	130,245.37		

#### d. Performance obligation and remaining performance obligation

The remaining performance obligation disclosure provides the aggregate amount of the transaction price yet to be recognized as at the end of the reporting period and an explanation as to when the Company expects to recognize these amounts in revenue. As on March 31, 2022, there were no remaining performance obligation as the same is satisfied upon delivery of goods/services.



Notes to the Financial Statements for the year ended March 31, 2022

(All amounts in Rs. thousands, unless stated otherwise)

# 32 Capital Management

The primary objective of the management of the Company's capital structure is to maintain an efficient mix of debt and equity in order to achieve a low cost of capital, while taking into account the desirability of retaining financial flexibility to pursue business opportunities and adequate access to liquidity to mitigate the effect of unforeseen events on cash flows. To maximise the shareholder value the management also monitors the return on equity.

There is no borrowings outstanding as at March 31, 2022.

Particulars	March 31, 2022	March 31, 2021
Lease liabilities	317.97	183.69
Total Debt (A)	317.97	183.69
Equity Share Capital (Refer note 11)	1,155,640.72	1,155,640.72
Other Equity (Refer note 12)	(1,132,339.68)	(1,127,937.09)
Total Equity (B)	23,301.04	27,703.63
Profit after Tax (C)	(4,821.59)	(161,244.82)
Opening equity	27,703.63	21,794.46
Closing equity	23,301.04	27,703.63
Average Shareholder's equity (D)	25,502.34	24,749.04
Debt equity ratio (A/B)	0.01	0.01
Return on equity Ratio (%) (C/D)	(18.91)%	(651.52)%

(This space has been intentionally left blank)



# (Formerly Known as Mindchampion Learning Systems Limited)

### CIN: U72200HR2001PLC099478

# Notes to the Financial Statements for the year ended March 31, 2022

(All amounts in Rs. thousands, unless stated otherwise)

# 33 Additional Regulatory Information

- i) There is no immovable property included in Property Plant and Equipment and Right of use assets, held by the Company.
- ii) The Company has not revalued its Property, Plant and Equipment (including Right of use assets) and intangible assets during the year ended March 31, 2022.
- iii) The Company does not have any Benami property, where any proceeding has been initiated or pending against the Company for holding any Benami property under the Benami Transactions (Prohibition) Act, 1988 and rules made thereunder.
- iv) The Company has not been declared wilful defaulter by any bank or financial institution or government or any government authority, as per the available information
- v) Relationship with Struck off Companies

· · · · · · · · · · · · · · · · · · ·	transactions with	0	Balance outstanding as on	Relationship with the struck off company, if any, to be disclosed
North East Info Services Pvt. Ltd.	Trade payables	-	899.15	N.A.
Assam Computer Services Pvt. Ltd.	Trade payables	51.96	51.96	N.A.
Vijaya Lakshmi Softtech Private Limited	Trade Receivable	12.08	12.08	N.A.

- vi) The Company does not have any such transaction which is not recorded in the books of accounts that has been surrendered or disclosed as income during the year in the tax assessments under the Income Tax Act, 1961.
- vii) The Company has not traded or invested in cryptocurrency transactions / balances during the financial year.

(This space has been intentionally left blank)





#### NIIT LEARNING SYSTEMS LIMITED (Formerly Known as Mindchampion Learning Systems Limited) CIN: U72200HR2001PLC099478 Notes to the Financial Statements for the year ended March 31, 2022

# viii) Ratio Analysis and its elements

(All amounts in Rs. thousands, unless stated otherwise)

Ratios	Numerator	Denominator	March 31, 2022	March 31, 2021	% Change	Reasons for variance
Current Ratio	Current Assets	Current Liabilities	0.87	1.04	-16%	
Debt- Equity Ratio	Total Debt	Shareholder's Equity	0.01	0.01	0%	
Debt Service Coverage ratio	Earnings available for debt service	Debt Service	-	-	0%	The Company is into cash losses. Therefore this ratio is capped at zero.
Return on Equity ratio	Net Profits after taxes	Average Shareholder's Equity	-18.91%	-651.52%	-97%	Decrease in losses has resulted in the improvement in the ratio
Inventory Turnover ratio	Cost of goods sold	Average Inventory	1.1	1.1	6%	
Trade Receivable Turnover Ratio	Total sales	Trade receivables	2.6	2.2	18%	
Trade Payable Turnover Ratio	Total purchases	Trade creditors	0.3	0.6	-42%	Purchases are decreased due to lower business as against same level of Trade Creditors. This resulted in negative movement in the ratio.
Net Capital Turnover Ratio	Net Sales	Working Capital	(14.9)	(5.4)	176%	Decreases in turnover on account of lower of business and decrease in average working capital in different proportion has resulted negative movement in the ratio
Net Profit ratio	Net Profit	Net Sales	(0.1)	(1.2)		Decrease in loss vis a vis the turnover has resulted in the improvement in the ratio
Return on Capital Employed	Earnings before interest and taxes	Capital Employed	(0.2)	(5.1)	-96%	Decrease in loss has resulted in the improvement in the ratio
Return on Investment	Finance income	Average Investment	0.04	0.03	330/	Higher return on investment in mutual fund due to longer holding period has resulted in the improvement in the ratio as against investment in fixed deposits for shorter duration in last year

(This space has been intentionally left blank)

# NIIT Learning Systems Limited



### NIIT LEARNING SYSTEMS LIMITED (Formerly Known as Mindchampion Learning Systems Limited) CIN: U72200HR2001PLC099478 Notes to the Financial Statements for the year ended March 31, 2022

ix) The Board of Directors of the Company, in its meeting held on January 28, 2022 has approved a Composite Scheme of Arrangement under section 230 to 232 and other applicable provisions of the Companies Act 2013 between NIIT Limited (Transferor Company) (Holding Company) and NIIT Learning Systems Limited (Formerly known as Mindchampion Learning Systems Limited) (Transferee Company) and their respective shareholders and creditors ("Scheme"). The Scheme inter-alia provides for, (i) Transfere and Vesting of CLG Business Undertaking by the Transferor Company, (ii) Reduction and cancellation of Share Capital of Transfere of CLG Business undertaking, Company, (iii) Issuance and allotment of shares by the Transferee Company to the shareholders of Transferor Company in consideration of transfer of CLG Business undertaking.

The Appointed Date for the Scheme is April 1, 2022 or such other date as directed by the Hon'ble Chandigarh Bench of the National Company Law Tribunal ("NCLT"). The Scheme is subject to receipt of regulatory and other approvals inter-alia approval from BSE Limited, National Stock Exchange of India Limited, SEBI, shareholders, creditors, NCLT and others, as may be applicable.

Expenses related to the Scheme have been recognised as an exceptional item in the statement of Profit and loss.

x) The Company has not advanced or loaned or invested funds to any other person(s) or entity(ies), including foreign entities (Intermediaries) with the understanding that the Intermediary shall:

(a) Directly or indirectly lend or invest in other persons or entities identified in any manner whatsoever by or on behalf of the company (Ultimate Beneficiaries) or (b) Provide any guarantee, security or the like to or on behalf of the Ultimate Beneficiaries

- xi) The Company has not received any fund from any person(s) or entity(ies), including foreign entities (Funding Party) with the understanding (whether recorded in writing or otherwise) that the Company shall:
   (a) Directly or indirectly lend or invest in other persons or entities identified in any manner whatsoever by or on behalf of the Funding Party (Ultimate Beneficiaries) or
   (b) Provide any guarantee, security or the like on behalf of the Ultimate Beneficiaries
- 35 The Code on Social Security, 2020 ('Code') relating to employee benefits during employment and post-employment benefits received Presidential assent in September 2020. However, the date on which the Code will come into effect has not been notified. The Company will assess the impact of the Code when it comes into effect and will record any related impact in the period when the Code becomes effective.
- 36 Previous year figures have been regrouped / reclassified to conform the current year classification.

Signatures to Notes '1' to '36' of these Financial Statements.

For S.R. Batliboi & Associates LLP Chartered Accountants Firm Registration No: 101049W/E300004 For and on behalf of the Board of Directors of NIIT Learning Systems Limited (Formerly Known as Mindchampion Learning Systems Limited)

Sanjay Bachchani Partner Membership No. 400419 P Rajendran Director DIN - 00042531

Sanjay Kumar Jain Chief Financial Officer

Place: Gurugram Date: May 14, 2022 Siddharth Nath Company Secretary

Vijay K Thadani

DIN - 00042527

Director

Place: Gurugram Date: May 14, 2022

265



Unaudited Provisional Balance Sheet as at June 30, 2022

		(All amounts in Rs. thousands	s, unless stated other wise)
	<b>N</b> T . 4	As at	N. 1 21 2022
	Notes	June 30, 2022 (Unaudited)	March 31, 2022 (Audited)
ASSETS		(0.00000)	(********
Non-current assets			
Property, plant and equipment	1	22.26	54.37
Intangible assets	2		-
Right-of-use assets	- 3(ii)	237.58	316.77
Financial assets	0(1)		
Other financial assets	4(iii)	20,611.09	20,321.80
Income Tax Assets (net)	5	21,980.49	21,072.04
Total non-current assets		42,851.42	41,764.98
Current assets			
Inventories	6	2,921.56	5,418.35
Financial assets			
Investments	4(i)	65,517.79	68,820.08
Trade receivables	4(ii)	22,533.09	35,025.01
Cash and cash equivalents	4(iv)	8,088.57	1,322.48
Bank balances other than above	4(v)	2,000.00	-
Other financial assets	4(iii)	7,806.40	1,289.70
Other current assets	7	6,878.30	7,410.70
Total current assets		115,745.71	119,286.32
TOTAL ASSETS		158,597.13	161,051.30
EQUITY AND LIABILITIES			
EQUITY	8	1 155 640 72	1 155 640 72
Equity share capital	o	1,155,640.72	1,155,640.72
Other equity	0(1)	(1.270.015.5()	(1 275 05( 90
Reserves and surplus	9(i) 9(ii)	(1,270,015.56)	(1,275,056.86)
Other reserves TOTAL EQUITY	9(ii)	142,717.18 28,342.34	142,717.18 23,301.04
LIABILITIES		28,542.54	23,301.04
Current liabilities			
Financial liabilities			
Lease Liabilities	3(ii)	241.20	317.97
Trade payables	10(i)		
(a) Total outstanding dues of micro enterprises and small enterprises	(-)	32.04	87.64
(b) Total outstanding dues of Creditors other than Micro enterprises & small enterprises		93,668.52	105,195.90
Other financial liabilities	10(ii)	13,415.25	8,696.75
Provisions	11	7,482.68	6,567.51
Other current liabilities	12	15,415.10	16,884.49
Total current liabilities		130,254.79	137,750.26
TOTAL LIABILITIES		130,254.79	137,750.26
TOTAL EQUITY AND LIABILITIES		158,597.13	161,051.30



# (Formerly Known as Mindchampion Learning Systems Limited) CIN: U72200HR2001PLC099478

# Unaudited provisional Statement of Profit and Loss for the period ended June 30, 2022

	(All amour	nts in Rs. thousands, unle	ess stated otherwise)
		Period ended	Year ended
	Notes	June 30, 2022	March 31, 2022
		(Unaudited)	(Audited)
Income			
Revenue from operations	13	29,597.69	91,121.85
Other income	14	2,311.94	15,939.74
Total Income	_	31,909.63	107,061.59
Expenses			
Purchase of stock-in-trade		471.78	1,093.89
Changes in inventories of stock-in-trade	6	2,496.79	11,776.78
Professional & technical outsourcing expenses		4,329.91	17,861.76
Employee benefits expenses	15	16,423.44	65,948.20
Finance costs	16	6.76	53.39
Depreciation and amortisation expense	1, 2 & 3 (ii)	111.30	432.84
Other expenses	17	2,956.19	14,150.30
Total Expenses	_	26,796.17	111,317.16
Profit /(Loss) before exceptional items and tax	—	5,113.46	(4,255.57)
Exceptional items (net)	18	-	(295.00)
Profit /(Loss) before Tax	_	5,113.46	(4,550.57)
Income tax expense:	19		
Current tax		72.16	271.02
Total Tax Expenses		72.16	271.02
Profit /(Loss) for the period	_	5,041.30	(4,821.59)
Other comprehensive income			
Items that will not be reclassified subsequently to profit or loss			
a) Remeasurement of the defined benefit obligation		-	419.00
b) Income tax effect		-	-
Total other comprehensive income for the period, net of tax	_	-	419.00
Total comprehensive income /(loss) for the period	_	5,041.30	(4,402.59)
Earning /(Loss) per equity share	_		
(Face Value Rs. 10/- each):			
-Basic		0.04	(0.04)
-Diluted		0.04	(0.04)



Unaudited Provisional Statement of changes in equity for the period ended June 30, 2022

(All amounts in Rs. thousands, unless stated otherwise)

a) Equity Share Capital Particulars	Numbers	Amount
Equity share of Rs. 10 each issued, subscribed and fully paid		
Balance at April 1, 2021 Issue of equity share capital	115,564,072	1,155,640.72
Balance at March 31, 2022	115,564,072	1,155,640.72
Balance at April 1, 2022	115,564,072	1,155,640.72
Issue of equity share capital	-	-
Balance at June 30, 2022	115,564,072	1,155,640.72

b) Other Equity	Reserves an	Reserves and surplus		Total
	Securities premium	Retained earnings	Other reserves	Total
Balance as at April 1, 2021	20.000.00	(1,290,654,27)	142,717.18	(1,127,937.09)
Loss for the year	-	(4,821.59)	-	(4,821.59)
Other comprehensive income (net of tax)	-	419.00	-	419.00
Total Comprehensive loss for the year	-	(4,402.59)	-	(4,402.59)
Balance as at March 31, 2022	20,000.00	(1,295,056.86)	142,717.18	(1,132,339.68)
Balance as at April 1, 2022	20,000.00	(1,295,056.86)	142,717.18	(1,132,339.68)
Loss for the year	-	5,041.30	-	5,041.30
Total Comprehensive income for the period	-	5,041.30	-	5,041.30
Balance as at June 30, 2022	20,000.00	(1,290,015.56)	142,717.18	(1,127,298.38)



# Unaudited provisional Statement of Cash Flow for the period ended June 30, 2022

(All amounts in Rs. thousands, unless stated otherwise)

	Period ended	Year ended
-	June 30, 2022	March 31, 2022
A. Cash Flow From Operating Activities:		
Profit/(Loss) before exceptional items and tax	5,113.46	(4,255.57)
Adjustments to reconcile loss before tax to net cash flows:	3,113.40	(4,235.57)
Depreciation and amortisation	111.30	432.84
Allowance for doubtful debts (net of reversal)	(793.80)	(7,814.70)
Allowance for doubtful advances and deposits	(795.80)	49.59
Provision / Other Liabilities written back	-	(2,424.10)
Provision for slow/Non- moving Inventory (Net)	(510.62)	1,992.05
Unrealised foreign exchange (gain)/ loss	2.33	(85.99)
Finance cost	2.33 6.76	53.39
Interest income		
	(292.83)	(2,105.07)
Gain on sale of property, plant and equipment	-	(738.37)
Net gain on Investment carried at fair value through profit and loss	(697.97)	(1,894.34)
Operating profit/ (loss) before working capital changes	2,938.63	(16,790.27)
Working Capital Adjustments:		
Decrease in trade payables	(11,609.09)	(3,521.33)
Decrease in short term provisions	915.17	(3,149.20)
Decrease in other current liabilities	(1,469.39)	(2,506.43)
Decrease in other non-current liabilities	-	(5.21)
Decrease in other current financial liabilities	4,718.50	(2,927.56)
Decrease in current trade receivables	13,309.50	32,017.03
Decrease in non current trade receivables	, _	68.75
Decrease in inventories	3,007.41	9,784.73
(Increase)/Decrease in other current financial assets	(6,513.16)	(62.50)
Decrease in other current assets	532.40	2,771.37
Net Cash generated from operations before tax	5,829.97	15,679.38
Direct Tax- (paid including TDS) / refund received (Net)	(980.61)	(444.50)
Net Cash flow generated from operating activities (A)	4,849.36	15,234.88
B. Cash Flow From Investing Activities:		
Purchase of property, plant and equipment (including capital work-in-progress,		
internally generated intangibles and capital advances)	_	(9.38)
Proceeds from sale of Property, Plant and Equipment	-	786.34
Interest received	-	1,898.46
Encashment of bank deposits (net of placement)	(2,000.00)	(12,780.11)
Purchase of Mutual Funds	(4,999.74)	(66,496.69)
Proceeds from sale of Mutual Funds	9,000.00	46,500.00
Net cash flow generated from/ (used in) investing activities (B)	2,000.26	(30,101.38)
-	2,000.20	(30,101.38)



# (Formerly Known as Mindchampion Learning Systems Limited) CIN: U72200HR2001PLC099478

# Unaudited provisional Statement of Cash Flow for the period ended June 30, 2022

(All amounts in Rs. thousands, unless stated otherwise)

		Period ended	Year ended
		June 30, 2022	March 31, 2022
C.	Cash Flow From Financing Activities:		
	Interest paid on cash credit, borrowings and others	-	(45.76)
	Payment of Lease Liabilities	(83.53)	(216.52)
	Net Cash flow used in financing activities (C)	(83.53)	(262.28)
	Net Increase /(Decrease) in Cash & Cash Equivalents (A) + (B) + (C )	6,766.09	(15,128.78)
	Cash and Cash Equivalents at the beginning of the financial year	1,322.48	16,451.26
	Cash and Cash Equivalents as at the end of the period	8,088.57	1,322.48

# Reconciliation of cash and cash equivalents as per the cash flow statement

As at	
June 30, 2022	March 31, 2022
8,088.57	1,322.48
8,088.57	1,322.48
	8,088.57

2 Figures in parenthesis indicate cash outflow.

3 The cash flow statement has been prepared using the indirect method as set out in Ind-AS 7.



Notes to the Unaudited Provisional Financial Statements for the period ended June 30, 2022

(All amounts in Rs. thousands, unless stated otherwise)

Particulars	Plant & Equipments	Leasehold Improvements	Furniture & Fixtures	Total tangible assets
Year end March 31, 2022				
Gross carrying amount				
Gross carrying amount as on April 01, 2021	5,829.97	248.08	257.32	6,335.3
Additions	9.38	-	-	9.3
Disposals/Sale	705.65	-	257.32	962.9
Closing Gross Carrying Amount (A)	5,133.70	248.08	-	5,381.
Accumulated Depreciation				
Accumulated depreciation as on April 01, 2021	5,573.24	248.08	192.22	6,013.
Depreciation charged during the year	211.61	-	17.26	228.
Disposals/Sale	705.52	0.00	209.48	915.
Closing accumulated depreciation (B)	5,079.33	248.08	-	5,327.
Net Carrying Amount (A-B)	54.37	-	-	54.
Period end June 30, 2022				
Grossing Carrying amount				
Gross carrying amount as on April 01, 2022	5,133.70	248.08	-	5,381.
Additions	-	-	-	
Disposals/Sale	_	-	-	_
Closing Gross Carrying Amount (C)	5,133.70	248.08	-	5,381.
Accumulated Depreciation				
Accumulated depreciation as on April 01, 2022	5,079.33	248.08	-	5,327.
Depreciation charged during the year	32.11	-	-	32.
Disposals/Sale	-	-	-	-
Closing accumulated depreciation (D)	5,111.44	248.08	-	5,359.
Net Carrying Amount (C-D)	22.26	-	-	22.

# 2 Intangible assets and intangible assets under development

Particulars	Internally Generated	Software acquired	Total intangible assets
Year end March 31, 2022			
Gross carrying amount			
Gross carrying amount as on April 01, 2021	158,632.19	2,758.58	161,390.77
Additions	-	-	-
Disposals	-	-	-
Closing gross carrying amount (A)	158,632.19	2,758.58	161,390.77
Accumulated Amortisation and Impairment			
Accumulated amortization as on April 01, 2021	158,632.16	2,758.57	161,390.73
Amortisation charge for the year	0.03	0.01	0.04
Disposals		-	-
Closing accumulated amortisation (B)	158,632.19	2,758.58	161,390.77
Net carrying amount (A-B)	-	-	-
Period end June 30, 2022			
Gross carrying amount			
Gross carrying amount as on April 01, 2022	158,632.19	2,758.58	161,390.77
Additions	-	-	-
Disposals	-	-	-
Closing gross carrying amount (C)	158,632.19	2,758.58	161,390.77
Accumulated Amortisation and Impairment			
Accumulated amortization as on April 01, 2022	158,632.19	2,758.58	161,390.77
Amortisation charge for the year	-	-	-
Disposals		-	-
Closing accumulated amortisation (D)	158,632.19	2,758.58	161,390.77
Net carrying amount (C-D)	-	-	-



# (Formerly Known as Mindchampion Learning Systems Limited)

# CIN: U72200HR2001PLC099478

Notes to the Unaudited Provisional Financial Statements for the period ended June 30, 2022

(All amounts in Rs. thousands, unless stated otherwise)

# 3 Leases

# (i) The following are the amounts recognised in the statement of profit and loss for short term leases:

The Company has entered into leases for office premises, employee accommodations, equipments which are cancelable at the option of the Company by giving the requisite notice. Aggregate payments during the period under short term leases are as shown hereunder:

Particulars	Period ended	Year ended
	June 30, 2022	March 31, 2022
In respect of premises*	177.14	1,438.81
In respect of equipments**	-	38.23
Total	177.14	1,477.04
* includes payment in respect of premises for office and employee accommodation		

\* includes payment in respesct of premises for office and employee accommodation.

\*\* includes payment in respect of computers, printers and other equipments.

# (ii) The following are the carrying amount of right-of-use assets recognised and movement:-

Particulars	Vehicle	Total
As at April 1, 2021	177.53	177.53
Additions	343.17	343.17
Depreciation	(203.93)	(203.93)
As at March 31, 2022	316.77	316.77
Depreciation	(79.19)	(79.19)
As at June 30, 2022	237.58	237.58

### The following are the carrying amount of Lease liabilities and movement:-

Particulars	Vehicle	Total
As at April 1, 2021	183.69	183.69
Additions	343.17	343.17
Accretion of interest (Refer note 16)	7.63	7.63
Payments	(216.52)	(216.52)
As at March 31, 2022	317.97	317.97
Accretion of interest (Refer note 16)	6.76	6.76
Payments	(83.53)	(83.53)
As at June 30, 2022	241.20	241.20

# The following is the break-up of current and non-current lease liabilities

Particulars	June 30, 2022	March 31, 2022
Current Lease liabilities	241.20	317.97
Non-Current Lease liabilities	-	-
Total	241.20	317.97

# The following are the amounts recognised in the statement of profit and loss:ParticularsJune 30, 2022March 31, 2022Depreciation expense of right of use assets79.19203.93Interest expense on Lease liabilities (Refer note 16)6.767.63Total85.95211.56

Particulars	June 30, 2022	March 31, 2022
Less than one year	241.20	317.97
One to Two years	-	-
More than Two years	-	-
Total	241.20	317.97

# NIIT Learning Systems Limited



### NIIT LEARNING SYSTEMS LIMITED (Formerly Known as Mindchampion Learning Systems Limited) CIN: U72200HR2001PLC099478

Notes to the Unaudited Provisional Financial Statements for the period ended June 30, 2022

	Notes to the Onaudited Provisional Phraneira Statements for the period en	ucu sunc 50,			
4	Financial Assets		(All amounts in I	Rs. thousands, unles	s stated otherwise)
4(i)	Current Investment carried at Fair Value through profit or loss			As a	
				June 30, 2022	March 31, 2022
	Investment [Quoted]				
	Mutual Funds			65,517.79	68,820.08
	Total			65,517.79	68,820.08
	Aggregate value of Quoted investments			65,517.79	68,820.08
	Market value of Quoted investments		_	65,517.79	68,820.08
4(ii)	) Trade Receivables		As at		
				June 30, 2022	March 31, 2022
				Curr	ent
	Unsecured, considered good				
	Trade Receivables			22,533.09	35,025.01
	Trade Receivables which have significant increase in credit Risk			192,588.04	193,381.85
	Less: Allowance for expected credit loss			(192,588.04)	(193,381.85)
	Total			22,533.09	35,025.01
	Trade receivables are non-interest bearing and are generally on terms of 60 to 90 days.				
			As at		
	Jui	ne 30, 2022	March 31, 2022	June 30, 2022	March 31, 2022
		Non-Cu	rent	Curr	ent
4(iii					
a					
	Unsecured, considered good	-	-	145.00	145.00
	Unsecured, considered doubtful	-	-	803.38	803.38
	Less: Allowance for doubtful deposits	-	-	(803.38)	(803.38)
	(A)	-	-	145.00	145.00

<li>b) Contract Assets</li>					
Unbilled Revenue		-	-	7,653.66	1,144.70
	(B)	-	-	7,653.66	1,144.70
<ul> <li>c) Interest Accrued on bank deposits</li> </ul>		600.94	311.65	3.54	-
	(C)	600.94	311.65	3.54	-
d) Bank deposits					
With remaining maturity of more than 12 months		20,010.15	20,010.15	-	-
	(D)	20,010.15	20,010.15	-	-
	Total (A+B+C+D)	20.611.09	20.321.80	7.806.40	1.289.70



# Notes to the Unaudited Provisional Financial Statements for the period ended June 30, 2022

(All amounts in Rs. thousands, unless stated otherwise)

4(iv)	Cash and Cash Equivalents	As at	
		June 30, 2022	March 31, 2022
	Balance with banks		
	-Current accounts	8,088.57	1,322.48
	Total	8,088.57	1,322.48
4(v)	Bank balances other than above	As at	
		June 30, 2022	March 31, 2022
	Bank deposits		
	-With original maturity of more than 3 months and upto 12 months	2,000.00	-
	Total	2,000.00	-
		As at	
5	Income tax assets	June 30, 2022	March 31, 2022
	Advance Income Tax	28,117.95	27,209.50
	Less : Provision for Income Tax	(6,137.46)	(6,137.46)
		21,980.49	21,072.04
		As at	
6	Inventories (Valued at lower of cost or net realisable value)	June 30, 2022	March 31, 2022
	As at the end of the period	· · · · · · · · · · · · · · · · · · ·	
	Traded Goods		
	a) Education and Training Material	1,079.24	3,272.98
	b) Software	1,842.32	2,145.37
		2,921.56	5,418.35
	As at the beginning of the year		
	Traded Goods		
	a) Education and Training Material	3,272.98	12,230.17
	b) Software	2,145.37	4,964.96
		5,418.35	17,195.13
	Decrease in Inventory*	2,496.79	11,776.78

\* Net of provision for non-moving inventories of Rs. 21,555.90 thousands (Previous year Rs. 22,066.52 thousands).

			As at	
7	Other Assets		June 30, 2022	March 31, 2022
			Current	t
i)	Advances to Suppliers in cash or in kind			
	Unsecured, considered good		3,839.77	3,637.23
		(A)	3,839.77	3,637.23
ii)	Prepaid Expenses		590.45	1,219.71
		(B)	590.45	1,219.71
iii)	Other Advances recoverable in cash or in kind			
	Unsecured, considered good		2,448.08	2,553.76
	Unsecured, considered doubtful		48.68	48.68
	Less: Allowance for doubtful advances		(48.68)	(48.68)
		(C)	2,448.08	2,553.76
		Total other assets (A+B+C)	6,878.30	7,410.70

8 Share capital



# NIIT LEARNING SYSTEMS LIMITED (Formerly Known as Mindchampion Learning Systems Limited) CIN: U72200HR2001PLC099478

Notes to the Unaudited Provisional Financial Statements for the period ended June 30, 2022

(All amounts in Rs. thousands, unless stated otherwise)

a) Authorised share capital Particulars	Equity sha Rs. 10 ea	
rarucuars	Number of shares	Amount
As at April 01, 2021	120,000,000	1,200,000.00
Increase during the year		-
As at March 31, 2022	120,000,000	1,200,000.00
Increase during the period	<u> </u>	-
As at June 30, 2022	120,000,000	1,200,000.00
b) Movement in equity share capital		
	Equity sh	ares
Particulars	Number of	Amount
	shares	
As at April 01, 2021	115,564,072	1,155,640.72
Issued during the year	-	-
As at March 31, 2022	115,564,072	1,155,640.72
Issued during the period	<u> </u>	-

c) Detail of class of Equity Shares held by the Holding Company	As at			
Particulars	June 30, 2022 March 31, 2022		31, 2022	
Farticulars	No. of shares	Amount in Rs.	No. of shares	Amount in Rs.
NIIT Limited	115,564,072	1,155,640.72	115,564,072	1,155,640.72

#### d) Details of Shareholders holding more than 5% shares in the Company

a) because of characteris notanig more than ever characteria and company		As at		
Particulars	June 3	0, 2022	March 31, 2022	
rarticulars	No. of shares	% of Holding	No. of shares	% of Holding
NIIT Limited	115,564,072	100%	115,564,072	100%
Total	115,564,072	100%	115,564,072	100%

Out of the above, 6 Equity Shares are registered in the names of individuals, the beneficial interest of which lies with the Holding Company.

## e) Terms/ rights attached to equity shares

The Company has one class of equity shares having a par value of Rs. 10 per share. Each shareholder is eligible for one vote per share held. The dividend proposed by the Board of Directors is subject to the approval of the shareholders in the ensuing Annual General Meeting, except in case of interim dividend. In the event of liquidation, the equity shareholders are eligible to receive the remaining assets of the Company after distribution of all preferential amounts, in proportion to their shareholding.

# f) Other details of equity shares for a period of five years immediately preceding June 30, 2022

i) 50,000,000 equity shares of Rs. 10 each were allotted on August 4, 2017 to NIIT Limited by conversion of earlier issued Optionally Convertible Debentures.

#### g) Details of shares held by promoters As at June 30, 2022

	rticulars	Promoter name	No. of shares at the beginning of the year		No. of shares at the end of the year	% of Total Shares	% change during the year
Eq	uity shares of Rs. 10 each fully paid	NIIT Limited	115,564,072	-	115,564,072	100%	0%
To	tal		115,564,072	-	115,564,072	100%	0%

# As at March 31, 2022

Particulars	Promoter name	No. of shares at the beginning of the year	Change during the	No. of shares at the end of the year	% of Total Shares	% change during the year
Equity shares of Rs. 10 each fully paid	NIIT Limited	115,564,072	-	115,564,072	100%	0%
Total		115,564,072	-	115,564,072	100%	0%

# NIIT Learning Systems Limited



# NIIT LEARNING SYSTEMS LIMITED

# (Formerly Known as Mindchampion Learning Systems Limited)

# CIN: U72200HR2001PLC099478

# Notes to the Unaudited Provisional Financial Statements for the period ended June 30, 2022

(All amounts in Rs. thousands, unless stated otherwise)

	As at	
9 Other Equity	June 30, 2022	March 31, 2022
Reserves and Surplus [Refer note 9(i)]		
Securities Premium	20,000.00	20,000.00
Retained Earnings	(1,290,015.56)	(1,295,056.86)
Other Reserves [Refer note 9(ii)]	142,717.18	142,717.18
Total reserves and surplus	(1,127,298.38)	(1,132,339.68)
	As at	
9(i) Reserves and Surplus	June 30, 2022	March 31, 2022
a) Securities Premium [Refer footnote (i)]		
Balance at the beginning of the period	20,000.00	20,000.00
Balance at the end of the period (A)	20,000.00	20,000.00
b) Retained Earnings		
Balance at the beginning of the period	(1,295,056.86)	(1,290,654.27)
Loss for the year	5,041.30	(4,821.59)
Other comprehensive income		419.00
Balance at the end of the period (B)	(1,290,015.56)	(1,295,056.86)
Total Reserves and Surplus ( C ) = (A+B)	(1,270,015.56)	(1,275,056.86)
9(ii) Other Reserves	As at	
	June 30, 2022	March 31, 2022
a) Other equity [Refer footnote (ii)]		
Balance at the beginning of the period	142,717.18	142,717.18
Balance at the end of the period (D)	142,717.18	142,717.18
Total Other Equity (C+D)	(1,127,298.38)	(1,132,339.68)

# Footnote :

(i) The amount represents the additional amount shareholders paid for their issued shares that was in excess of the par value of those shares. The same can be utilised for the items specified under section 52 of Companies Act, 2013.

(ii) It represents the equity instrument of compound financial instrument (OCDs) (net of expenses for issue of share capital).



# (Formerly Known as Mindchampion Learning Systems Limited)

# CIN: U72200HR2001PLC099478

# Notes to the Unaudited Provisional Financial Statements for the period ended June 30, 2022

(All amounts in Rs. thousands.	unless stated otherwise)
--------------------------------	--------------------------

10	Financial Liabilities		
		As at	
10(i)	Trade Payables	June 30, 2022	March 31, 2022
	Total outstanding dues of Creditors other than Micro enterprises & small enterprises	91,781.07	98,356.35
	Total outstanding dues of micro enterprises and small enterprises	32.04	87.64
	Trade payables to related parties	1,887.45	6,839.55
	Total trade payables	93,700.56	105,283.54
		As at	
10(ii)	Other Financial Liabilities	June 30, 2022	March 31, 2022
		Curren	t
	Other Payables	13,415.25	8,696.75
	Total other financial liabilities	13,415.25	8,696.75
		As at	
11	Provisions	June 30, 2022	March 31, 2022
	Provision for Employee Benefits :		
	Provision for Gratuity	4,731.68	3,772.51
	Provision for Compensated Absences	2,751.00	2,795.00
	Total Provision	7,482.68	6,567.51
		As at	
12	Other Liabilities	June 30, 2022	March 31, 2022
		Curren	t
	Contract Liabilities		
	-Deferred Revenue	2,632.71	1,769.40
	-Advances from Customers	5,046.15	5,888.55
	Statutory Dues*	7,736.24	9,226.54
	Total other liabilities	15,415.10	16,884.49
*	Statute in Dura mainly in the description ten. Goods and coming ten and Contribution to Duraidout found at		

\* Statutory Dues mainly includes withholding tax, Goods and service tax and Contribution to Provident fund etc.



# NIIT LEARNING SYSTEMS LIMITED (Formerly Known as Mindchampion Learning Systems Limited) CIN: U72200HR2001PLC099478 Notes to the Unaudited Provisional Financial Statements for the period ended June 30, 2022

(All amounts in Rs. thousands, unless stated otherwise)

	Period ended	Year ended
13 Revenue From Operations	June 30, 2022	March 31, 2022
Sale of Products :		
-Courseware and Training Material	8,396.70	26,628.79
-Hardware & Accessories	2,064.67	1,592.87
Sale of Services	19,136.32	62,900.19
	29,597.69	91,121.85

	Period ended	Year ended
14 Other Income	June 30, 2022	March 31, 2022
Interest Income on Bank Deposits carried at amortized cost	292.83	993.12
Interest income on income tax refund received	-	1,111.95
Net gain on Investment carried at fair value through profit or loss	697.97	1,894.34
Gain on sale / disposal of Property, Plant and Equipment and Intangible assets (Net)	-	738.37
Gain on foreign currency translation and transaction (net)	79.70	142.35
Provision for Doubtful debts written back	793.80	7,814.70
Provision / Other Liabilities written back	-	2,424.10
Other Non-Operating Income	447.64	820.81
	2,311.94	15,939.74

	Period ended	Year ended
15 Employee Benefits Expenses	June 30, 2022	March 31, 2022
Salary,Wages and Bonus	12,724.37	58,574.54
Contribution to Provident and other Funds	1,538.41	3,553.98
Share Based Payments	1,983.62	3,199.93
Staff Welfare expense	177.04	619.75
	16,423.44	65,948.20

\*\* There are numerous interpretative issues relating to the Supreme Court (SC) judgement on Provident fund dated February 28, 2019. As a matter of caution, the Company has implemented the provisions on a prospective basis from the date of the SC order. The Company will assess its position, on receiving further clarity on the subject.

		Period ended	Year ended
16	Finance Costs	June 30, 2022	March 31, 2022
	Interest Expense	-	45.76
	Interest on lease liabilities [Refer note 3(ii)]	6.76	7.63
		6.76	53.39



# (Formerly Known as Mindchampion Learning Systems Limited) CIN: U72200HR2001PLC099478

Notes to the Unaudited Provisional Financial Statements for the period ended June 30, 2022

(All amounts in Rs. thousands, unless stated otherwise)

	Period ended	Year ended
17 Other Expenses	June 30, 2022	March 31, 2022
Equipment Hiring [Refer note 3(i)]	-	38.23
Freight and Cartage	723.95	2,909.39
Rent [Refer note 3(i)]	177.14	1,438.81
Power & Fuel	50.96	124.98
Communication	175.44	514.02
Legal and Professional	466.39	4,206.20
Management Cost Recovery by Holding Company	958.88	2,843.31
Travelling and Conveyance	165.74	386.99
Allowance for Doubtful Advances and Deposits	_	49.59
Advances written off	-	29.79
Less:- Provision for advances written back		(29.79) -
Insurance	0.24	1.96
Repairs and Maintenance		
- Plant and Machinery	92.98	394.03
- Buildings	-	10.11
- Others	53.69	179.66
Consumables	23.17	201.27
Security and Administration Services	31.46	134.29
Bank Charges	11.99	243.46
Marketing & Advertising Expenses	8.19	302.94
Sundry Expenses	15.97	171.06
	2,956.19	14,150.30
	Period ended	Year ended
18 Exceptional Items	June 30, 2022	March 31, 2022
Legal and professional cost towards scheme of arrangement [Refer note-(i) below]		(295.00)
Total	-	(295.00)

(i) Expenses related to the Composite Scheme of Arrangement under section 230 to 232 and other applicable provisions of the Companies Act 2013 between NIIT Limited (Transferor Company) and NIIT Learning Systems Limited (Formerly known as Mindchampion Learning Systems Limited) (Transferee Company) have been recognised as an exceptional item.

### 19 Income tax expense

	Period ended	Year ended
(a) Income tax expense	June 30, 2022	March 31, 2022
Current tax		
Write off Foreign tax credit	72.16	271.02
Total current tax expense	72.16	271.02
Income tax expense	72.16	271.02

# NIIT Learning Systems Limited Annexure-6



# REPORT ON

# RECOMMENDATION OF SHARE ENTITLEMENT RATIO

# FOR THE PROPOSED TRANSFER OF

# CORPORATE LEARNING GROUP(CLG) BUSINESS UNDERTAKING

OF

# NHT LIMITED

# INTO

# NHT LEARNING SYSTEMS LIMITED

# UNDER THE PROPOSED COMPOSITE SCHEME OF ARRANGEMENT

Drushti R. Desai Bansi S. Mehta & Co. Chartered Accountants Metro House, 3<sup>rd</sup> Floor M. G. Road, Dhobi Talao, Mumbai – 400 020.

# NIIT Learning Systems Limited

÷.



Drushti R. Desai

Report on Allotment of Shares

# CONTENTS

1.	Glossary
2.	Introduction
3.	Data obtained
4.	Consideration of Factors for Determination of Share Entitlement Ratio7
5.	Conclusion
6.	Limitations and Disclaimers
7.	Gratitude
App	endix A: Broad Summary Of Data Obtained
App	endix B: Information required pursuant to SEBI Master Circular



•



# Drushti R. Desai

# 1. Glossary

Report on Allotment of Shares

Abbreviation	Definition
NIIT	NIIT Limited
Transferor Company	NIIT Limited
NLSL	NIIT Learning Systems Limited
Transferee Company	NIIT Learning Systems Limited
IVS	ICAI Valuation Standards
ICAI	Institute of Chartered Accountants of India
CLG	Corporate Learning Group
the Company	NIIT Limited
the Management	Management of NIIT and NLSL
SEBI Master Circular	SEBI Circular No. SEBI/HO/CFD/DIL1/CIR/P/2021/000000065 dated November 23, 2021
SNC	Skills and Career Group
Scheme	Draft Composite Scheme of Arrangement between NIIT, NLSL and their respective shareholders and creditors under Section 230-232 of Companies Act, 2013, including rules and regulations made thereunder





Report on Allotment of Shares

# Drushti R. Desai

# 2. Introduction

.

- 2.1 There is a proposal before the Boards of Directors of NIIT Limited ("NIIT" or "the Transferor Company") and NIIT Learning Systems Limited formerly known as Mindchampion Learning Systems Limited ("NLSL" or "the Transferee Company") to consider, inter alia, the following restructuring proposal pursuant to the composite scheme of arrangement under section 230-232 of Companies Act, 2013, including rules and regulations made thereunder (hereinafter referred to as "the Scheme"):
  - Reduction of the existing equity share capital and the securities premium against the
    accumulated losses of the Transferee Company in terms of Section 66 of the Companies Act,
    2013.
  - Transfer of the Corporate Learning Group ("CLG") Business Undertaking (as defined in detail in the Scheme) of the Transferor Company into the Transferee Company on going concern basis. Upon the said transfer, equity shares of the Transferee Company would be issued to the shareholders of the Transferor Company. This step is hereinafter referred to as the Proposed Transfer. It is understood that this is a demerger in accordance with Section 2(19AA) of the Income Tax Act, 1961.
- 2.2 In light of the above, I have been engaged by Management of NIIT ("the Management") vide engagement letter dated December 30, 2021 to recommend, the fair ratio of allotment to the shareholders of the Transferor Company on the Proposed Transfer. This report ("Report") sets out the findings of my exercise.
- 2.3 Brief Profile of the Companies:

# 2.3.1 Profile of NIIT Limited

NIIT is a public company incorporated under the Companies Act, 1956 on December 2, 1981. The registered office of the Transferor Company is situated at Plot No.85, Sector-32, Institutional Area, Gurugram 122001 (Haryana).

The Transferor Company is a leading global talent development corporation that is engaged in building skilled human capital and enhancing workforce talent worldwide. With a footprint in over 30 countries, the Transferor Company offers training and development solutions to enterprises and individuals through its two businesses – Corporate Learning Group ("CLG") and Skills & Careers Group ("SNC"). A brief on the activities being carried out by the two businesses is provided hereunder:

a) CLG: This business offers Managed Training Services (MTS) which includes outsourcing of Learning & Development (L&D) and Talent Transformation Services to market-leading companies and institutions in North America, Europe, Asia, and Oceania. The comprehensive suite of MTS includes custom curriculum design and content development, learning administration, learning delivery, strategic sourcing, learning technology, and advisory services. L&D Transformation Services include augmented reality/ virtual reality based learning solutions, curriculum transformation, and portfolio optimization. With a team of some of the world's finest learning professionals, CLG helps customers run training like a business by improving the efficiency and effectiveness of their L&D and Talent Management functions.



Ç.

b) <u>SNC</u>: This business offers a diverse range of training programs, certifications and solutions to career seekers and working professionals. Its offerings include software and product engineering, data sciences & analytics, cloud computing, cybersecurity, banking, insurance & finance, digital marketing, content design, UI/UX, project/product/program management, sales & service excellence, professional life skills, business process

3



4

Drushti R. Desai

Report on Allotment of Shares

excellence, and multi-sectoral vocational & professional skills. SNC offers these programs predominantly in India and emerging economies. The programs are delivered through robust digital and hybrid learning models which connect corporate and individual learners seamlessly. With its comprehensive set of offerings, SNC helps in building multi-skilled full stack professionals at scale.

# 2.3.2 Profile of Corporate Learning Group (CLG) Business Undertaking of NIIT

As mentioned above, this business offers Managed Training Services (MTS") which includes outsourcing of Learning & Development ("L&D") and Talent Transformation Services to market-leading companies and institutions in North America, Europe, Asia, and Oceania. The comprehensive suite of MTS includes custom curriculum design and content development, learning administration, learning delivery, strategic sourcing, learning technology, and advisory services. L&D Transformation Services include augmented reality/ virtual reality based learning solutions, curriculum transformation, and portfolio optimization. With a team of some of the world's finest learning professionals, CLG helps customers run training like a business by improving the efficiency and effectiveness of their L&D and Talent Management functions.

# 2.3.3 Profile of NIIT Learning Systems Limited

NIIT Learning Systems Limited (hereinafter referred to as "Transferee Company") is a public company incorporated under the Companies Act, 1956 on July 16, 2001. The registered office of the Transferee Company is situated at Plot No.85, Sector-32, Institutional Area, Gurugram - 122001 (Haryana).

The Transferee Company is engaged in providing managed training solutions which predominantly include technology-based solutions for learning and education management to improve efficiency and effectiveness to customers in the education sector in India and international markets. The Transferee Company also offers a comprehensive suite of solutions including content, learning delivery, assessments and technology for students and teachers, as well as solutions for institution administration and management.

NIIT Learning Systems Limited is a wholly owned subsidiary of NIIT Limited.

# 2.3.4 Shareholding pattern of the companies

# NIIT

The Authorised, issued, subscribed and paid-up share capital of NIIT as at the Report Date is as follows:

SHARE CAPITAL	AMOUNT (Rs. in lakhs)
Authorised:	
41,10,00,000 Equity Shares of Rs.2 each	8220.00
25,00,000 redeemable preference shares of INR. 100/-	2500.00
35,00,00,000 cumulative redeemable preference shares of	3500.00
INR. 1/-	
Total	14220.00
Issued, Subscribed and fully paid up:	
13,37,39,381 Equity Shares of Rs. 2 each	2,674.79

.\*



Source: Management



Drushti R. Desai

Report on Allotment of Shares

The foregoing share capital was held as follows:

Particulars	Number of Shares Held	Percentage of Shareholding
Promoter & Group	4,68,93,777	35.06 %
Public	8,68,45,604	64.94 %
Total	13,37,39,381	100.00%

# NIIT Learning Systems Limited

The Authorised, issued, subscribed and paid-up share capital of NIT Learning Systems Limited as at the Valuation Date based on the information provided by the Management is as follows.

SHARE CAPITAL	AMOUNT (Rs. in lakhs)
Authorised: 12,00,00,000 Equity Shares of INR 10 each	12,000.00
Issued, Subscribed and fully paid up: 11,55,64,072 Equity Shares of INR 10 each	11,556.41

After the proposed cancellation of the equity share capital pursuant to the Scheme, the Authorised share capital of the Company shall be reclassified to 60,00,00,000 Equity Shares of INR 2 each.

The foregoing share capital is held as follows:

Particulars	Number of Shares Held	Percentage of Shareholding
NIIT Limited*	11,55,64,072	100%

\* including its nominees



۰,



Drushti R. Desai

### 3. Data obtained

Report on Allotment of Shares

- 3.1 I have called for and obtained such data, information, etc. as were necessary for the purpose of this assignment, which have been, as far as possible, made available to me by the Management. Appendix A hereto broadly summarizes the data obtained.
- 3.2 For the purpose of this assignment, I have relied on such data summarized in the said Appendix and other related information and explanations provided to me in this regard.





NIIT Nguru Solutions for Schools

Report on Allotment of Shares

### 4. Consideration of Factors for Determination of Share Entitlement Ratio

For the purpose of arriving at a fair ratio of entitlement for the Proposed Transfer, I have examined, considered and placed reliance on various details, data, documents, accounts, statements furnished and explanations and information given to me and have proceeded to find out the ratio on a consideration of the following factors :

- 4.1 The assets and liabilities identified as pertaining to or in relation to the CLG Business Undertaking would be transferred to the Transferee Company at values as appearing in the books of the Transferor Company as on the day immediately preceding the Appointed Date, pursuant to the Scheme.
- 4.2 As can be observed from the shareholding pattern of the Transferor Company and the Transferee Company, Transferee Company is a wholly owned subsidiary of Transferor Company. It is further understood that upon the scheme being effective, the entire existing share capital of NLSL (currently held by NIIT and its nominees) shall stand cancelled and new shares shall be allotted to the shareholders of NIIT holding shares therein on the record date as defined in the Scheme. Therefore, only the shareholders of NIIT shall hold shares of NLSL. Thus, effectively the shareholding in NLSL would continue to mirror the shareholding of NIIT.
- 4.3 Further, I have also given due consideration to the twin factors of the level of paid-up Equity Share Capital that is considered reasonable for servicing the CLG Business Undertaking proposed to be transferred in to NLSL and of avoiding fraction and disturbance in the holdings of shareholders.
- 4.4 From the foregoing, it is evident that the question or aspect of adjusting the equities between two or more disparate groups of shareholders (which is ordinarily at the root of fixing such ratio of entitlement) is not relevant in this case due to mirroring of the shareholding in case of NIIT and NLSL.
- 4.5 It may be noted that the Institute of Chartered Accountants of India (ICAI) on June 10, 2018 has issued the ICAI Valuation Standards ("IVS") effective for all the valuation reports issued on or after July 1, 2018. The IVS is mandatory for the valuation done under the Companies Act, 2013, and recommendatory for valuation carried out under other statutes/ requirements. However, as the current exercise does not entail valuation, the question of following the Valuation Standards does not arise.



t.

۰,



Report on Allotment of Shares

Drushti R. Desai

### 5. Conclusion

Based on the foregoing data, considerations and steps followed, in my opinion the fair ratio of entitlement for equity shares would be as follows:

For every 1 (One) Equity share of face and paid-up value of Rs 2/- (Two) held in the Transferor Company, 1 (One) Equity share of face and paid-up value of Rs. 2/- (Two) in the Transferee Company to be issued to the equity shareholders of the Transferor Company.

### Specific Consideration:

The SEBI Master Circular requires the valuation report for a scheme of arrangement to provide certain requisite information in a specified format. The current transaction does not trigger the requirement for valuation under SEBI Master Circular, since there is no change in shareholding. However, I have given in Appendix B the disclosure required under the specified format.





Report on Allotment of Shares

# 6. Limitations and Disclaimers

- 6.1 This Report is subject to the scope of limitations detailed hereinafter. As such the Report is to be read in totality and not in parts.
- 6.2 My conclusion is based on the information furnished to me being complete and accurate in all material respects.
- 6.3 This Report is meant for the specific purpose mentioned herein and should not be used for any purpose other than the purpose mentioned herein. The Report should not be copied or reproduced without obtaining prior written approval for any purpose other than the purpose for which it is prepared.
- 6.4 Any person/ party intending to provide finance / deal in the shares / business of the Company shall do so after seeking their own professional advice and after carrying out their own due diligence procedures to ensure that they are making an informed decision.
- 6.5 I have no obligation to update this Report because of events or transactions occurring subsequent to the date of this Report.





Drushti R. Desai

Report on Allotment of Shares

### 7. Gratitude

I am grateful to the Management for making information and particulars available to me, often at a short notice, without which this assignment would not have been concluded in a time-bound manner.



peperai

DRUSHTI R. DESAI Registered Valuer Registration Number: IBBI/RV/06/2019/10666

•

Place: Mumbai Date: January 28, 2022 UDIN: 22102062ARAAAK9679



Report on Allotment of Shares

### Appendix A: Broad Summary Of Data Obtained

### From the Management:

- 1. Audited financial results of NIIT and NLSL for year ended March 31, 2021.
- 2. Provisional financials of NLSL for the period ended September 30, 2021.
- 3. Limited reviewed financials of NIIT for the period ended September 30, 2021.
- Carved out financials of CLG Business Undertaking of NIIT for the six months period ended September 30, 2021.
- 5. Provisional Balance Sheet of NIIT and NLSL for the period ended December 31, 2021.
- 6. Draft Composite Scheme of Arrangement between NIIT and NLSL and their shareholders.
- 7. Other relevant information.
- 8. Answers to specific questions and issues raised by me after examining the foregoing data.





Report on Allotment of Shares

### Appendix B: Information required pursuant to SEBI Master Circular

As mentioned earlier, upon implementation of the Scheme, all the shareholders of NIIT would become shareholders of NLSL resulting in a mirror image shareholding of NIIT and NLSL. Therefore, there is no change in shareholding as illustrated in Para 4(d) SEBI Circular No. SEBI/HO/CFD/DIL1/CIR/P/2021/000000065 dated November 23, 2021. Therefore, I have not carried out a valuation of these entities under the generally accepted principles of valuation.

Valuation Approach	CLG Business Undertaking of NIIT(A)		NLSL (B)	
	Value per Share of NIIT for CLG Business Undertaking (INR)	Weight	Value per Share of NLSL (INR)	Weight
Market Price method	NA	NA	NA	NA
Earnings based Method	NA	NA	NA	NA
Cost based approach	NA	NA	NA	NA
Relative Value per Share	NA		NA	
Share Entitlement Ratio (A/B) (Rounded)			NA	

NA stands for Not Applicable / Not Adopted





Registered Valuer

Address:

Bansi S. Mehta & Co 3rd Floor, Metro House, Dhobi Talao, M.G. Road, Marine Lines, Mumbai-400020

September 21, 2022

To,

To,	To,
NIIT Limited,	NIIT Learning Systems Limited
Plot No. 85,	8, Balaji Estate, First Floor,
Institutional area,	Guru Ravi Das Marg,
Sector 32,	Kalkaji,
Gurgaon.	New Delhi - 110019.
Harvana - 122001	

Dear Sir/ Madam,

SUB: Reaffirmation of Report on Recommendation of Share Entitlement Ratio dated January 28, 2022 ("Report") for the proposed transfer of Corporate Learning Group (CLG) Business Undertaking of NIIT Limited ("NIIT or the Company or Transferor Company") into NIIT Learning Systems Limited ("NLSL or Transferee Company") in a Composite Scheme of Arrangement under section 230-232 of Companies Act, 2013 including rules and regulations made thereunder, basis the latest unaudited financial statements of the companies' as on June 30, 2022

This letter is in response to your email dated September 15, 2022 requesting me to reply to the observation received by you from the stock exchanges (BSE vide letter dated May 30, 2022 and NSE vide letter dated May 31, 2022) on the Report. The requirement of the stock exchanges is as under:

"Company shall ensure that the financials in the scheme including financials considered for valuation report are not for period more than 6 months old."

In this regard, I wish to state as below:

I understand that pursuant to the Scheme (as mentioned in para 2.1 of the Report) it is proposed to reorganize and reconstruct the companies as follows:

 Step 1: Reduction of the existing equity share capital and the securities premium against the accumulated losses of the Transferee Company in terms of Section 66 of the Companies Act, 2013.



Step 2: Transfer of the Corporate Learning Group ("CLG") Business Undertaking of Transferor Company into Transferee Company on going concern basis. Upon the said transfer, equity shares of Transferee Company would be issued to the shareholders of Transferor Company. It is understood that this is a demerger in accordance with section 2(19AA) of Income Tax Act, 1961.

<sup>1</sup> NIIT and NLSL are collectively referred to as "the companies".



Further, I would like to draw your attention to the following paragraphs of the Report (para 4.1 to para 4.5) explaining the rationale for arriving at the share exchange ratio:

- 4.1 "The assets and liabilities identified as pertaining to or in relation to the CLG Business Undertaking would be transferred to the Transferee Company at values as appearing in the books of the Transferor Company as on the day immediately preceding the Appointed Date, pursuant to the Scheme.
- 4.2 As can be observed from the shareholding pattern of the Transferor Company and the Transferee Company, Transferee Company is a wholly owned subsidiary of Transferor Company. It is further understood that upon the scheme being effective, the entire existing share capital of NLSL (currently held by NIIT and its nominees) shall stand cancelled and new shares shall be allotted to the shareholders of NIIT holding shares therein on the record date as defined in the Scheme. Therefore, only the shareholders of NIIT shall hold shares of NLSL. Thus, effectively the shareholding in NLSL would continue to mirror the shareholding of NIIT.
- 4.3 Further, I have also given due consideration to the twin factors of the level of paid-up Equity Share Capital that is considered reasonable for servicing the CLG Business Undertaking proposed to be transferred in to NLSL and of avoiding fraction and disturbance in the holdings of shareholders.
- 4.4 From the foregoing, it is evident that the question or aspect of adjusting the equities between two or more disparate groups of shareholders (which is ordinarily at the root of fixing such ratio of entitlement) is not relevant in this case due to mirroring of the shareholding in case of NIIT and NLSL.
- 4.5 It may be noted that the Institute of Chartered Accountants of India (ICAI) on June 10, 2018 has issued the ICAI Valuation Standards ("IVS") effective for all the valuation reports issued on or after July 1, 2018. The IVS is mandatory for the valuation done under the Companies Act, 2013, and recommendatory for valuation carried out under other statutes/ requirements. However, as the current exercise does not entail valuation, the question of following the Valuation Standards does not arise."

Thus, upon demerger, as mentioned in Appendix B of the Report, all the shareholders of NIIT would become shareholders of NLSL, resulting in a mirror image shareholding of NIIT and NLSL. Therefore, there is no change in shareholding and hence the current transaction does not trigger the requirement of valuation under SEBI Circular No. SEBI/HO/CFD/DIL1/CIR/P/2021/000000065 dated November 23, 2021.

In the light of the foregoing, I had issued a Share Entitlement Ratio Report dated January 28, 2022 wherein I had recommended the fair ratio of entitlement for equity shares in para 5 as below:

#### For the Proposed Demerger

For every 1 (One) Equity share of face and paid-up value of Rs 2/- (Two) held in Transferor Company, 1 (One) Equity share of face and paid-up value of Rs. 2/- (Two) in Transferee Company to be issued to the equity shareholders of Transferor Company.

For the abovementioned reasons, I have not carried out a fair valuation of these entities based on the financials of the companies.



213



Based on the foregoing, I confirm that there will not be any change to the share entitlement ratio as provided under the Report, even after considering the unaudited financial statements of the companies for the quarter ended June 30, 2022.

It may be noted that for the purpose of this letter I have received the unaudited financial statements of NLSL, NIIT and CLG business undertaking of NIIT for the quarter ended June 30, 2022.

Terms not defined in this letter should take its meaning from the Report.

This letter should be read along with my Report and the limitations mentioned therein.

RADIO



DRUSHTI R. DESAI Registered Valuer Registration Number: IBBI/RV/06/2019/10666 Place: Mumbai Date: September 21, 2022



# FAIRNESS OPINION REPORT

ON THE SHARE ENTITLEMENT RATIO

FOR THE PROPOSED TRANSFER OF

## CORPORATE LEARNING GROUP(CLG) BUSINESS UNDERTAKING

OF

NIIT LIMITED (TRANSFEROR COMPANY)

INTO

NIIT LEARNING SYSTEMS LIMITED (TRANSFEREE COMPANY)

UNDER THE PROPOSED COMPOSITE SCHEME OF ARRANGEMENT UNDER SECTION 230 - 232 OF THE COMPANIES ACT, 2013

# Corporate Professionals

28<sup>th</sup> January, 2022 Strictly Private & Confidential



Corporate Professionals

Strictly Private and Confidential

Ref. No: CPC/MB/141/2021-22 SEBI Reg. No: INM000011435

To The Board of Directors NIIT Limited Plot No. 85, Sector-32, Institutional Area Gurgaon 122001 Haryana

SUB: FAIRNESS OPINION ON REPORT ON RECOMMENDATION OF SHARE ENTITLEMENT RATIO FOR THE PROPOSED TRANSFER OF CORPORATE LEARNING GROUP (CLG) BUSINESS UNDERTAKING OF NIIT LIMITED INTO NIIT LEARNING SYSTEMS LIMITED

Dear Sir,

There is a proposal before the Boards of Directors of NIIT Limited ("NIIT" or "the Transferor Company") and NIIT Learning Systems Limited (formerly known as Mindchampion Learning Systems Limited), wholly owned subsidiary of NIIT ("NLSL" or "the Transferee Company") to consider restructuring proposal pursuant to the composite scheme of arrangement under section 230-232 of Companies Act, 2013, including rules and regulations made thereunder (hereinafter referred to as "the Scheme").

We refer to our discussion wherein management of NIIT Limited has appointed Corporate Professionals Capital Private Limited (SEBI registered category I Merchant Banker) to provide a Fairness Opinion on the share exchange ratio by Ms. Drushti R. Desai, Bansi S. Mehta & Co. (Independent Registered Valuer) in connection with the transfer of the Corporate Learning Group ("CLG") Business Undertaking of NIIT Limited into the NIIT Learning Systems Limited through a Composite Scheme of Arrangement (hereinafter referred to as "Proposed Scheme/Scheme/Scheme of Arrangement").

In terms of our engagement, we are enclosing our opinion along with this letter. All comments as contained herein must be read in conjunction with the caveats to this opinion. The opinion is confidential and has been made in accordance with SEBI (Listing Obligations and Disclosure Requirements) Regulations, 2015 (hereinafter referred to as "Listing Regulations") read with SEBI Master Circular no. SEBI/HO/CFD/DIL1/CIR/P/2021/000000665 dated November 23, 2021 for the purpose of Proposed Scheme and should not be used, reproduced or circulated to any other person, in whole or in part, without the prior consent of Corporate Professionals Capital Private Limited for any other purpose, such consent will only be given after full consideration of the circumstances at the time which shall not be unreasonably withheld. We are however aware that the conclusion in this report may be used for the purpose of disclosure to be made to the stock exchanges, Hon'ble National company Law Tribunal ("NCLT") and notices to be dispatched to the shareholders and creditors for convening the meeting pursuant to the directions of Hon'ble NCLT, or to any other authority as may be required for the purpose of the Scheme and we provide consent for the same

Please feel free to contact us in case you require any additional information or clarifications.

Yours Faithfully,

For Corporate Professionals Capital Private Limited







Corporate Professionals	Strictly Private and Confidential
CONTENTS	-
Context and Background	3
<b>Brief about Companies</b>	4
Share Exchange Ratio	6
<b>Conclusion &amp; Opinion</b>	8
Caveats	10







**Strictly Private and Confidential** 

### **Context and Background**

We understand that there is a proposal before the Boards of Directors of NIIT Limited ("NIIT" or "the Transferor Company") and NIIT Learning Systems Limited ("NLSL" or "the Transferee Company") to consider, inter alia, the following restructuring proposal pursuant to the composite scheme of arrangement under section 230-232 of Companies Act, 2013, including rules and regulations made thereunder (hereinafter referred to as "the Scheme"):

The Scheme provides for:

- Reduction of the existing paid up share capital and the securities premium against the accumulated losses of the Transferee Company without any further act and deed, with the approval of the NCLT in terms of Section 66 of the Act as elaborated in Part III of the Scheme;
- the transfer and vesting of the CLG Business Undertaking of the Transferor Company to the Transferee Company and the consequent issue of equity shares by the Transferee Company to the shareholders of the Transferor Company pursuant to Sections 230 to 232 and other relevant provisions of the Act in the manner provided for in the Scheme and in compliance with Section 2(19AA) of IT Act as elaborated in Part IV of the Scheme;
- re-organization of the authorized share capital of the Transferee Company as elaborated in Part V of the Scheme; and
- listing of the share capital of the Transferee Company, consisting of the fully paid-up equity shares of the Transferee Company issued as consideration in terms of Clause 7 of the Scheme to the shareholders of the Transferor Company, on the National Stock Exchange of India Limited and the BSE Limited (Stock Exchanges) after the effectiveness of the Scheme in accordance with the provisions of the SEBI Circular, as elaborated in Part VI of the Scheme; and
- various other matters consequential or otherwise integrally connected therewith.







**Strictly Private and Confidential** 

### BRIEF ABOUT COMPANIES

 NIIT Limited (hereinafter referred to as "NIIT" or "Transferor Company") is a public company incorporated under the Companies Act, 1956 on December 2, 1981. The registered office of the Transferor Company is at Plot no.85, Sector-32, Institutional Area, Gurugram 122001 (Haryana). The shares of the Transferor Company are, at present, listed on National Stock Exchange of India Limited and BSE Limited.

The Transferor Company is a leading global talent development corporation that is engaged in building skilled human capital and enhancing workforce talent worldwide. The Transferor Company which helped the nascent IT industry overcome its human resource challenges, today ranks among the world's leading training companies. With a footprint in over 30 countries, the Transferor Company offers training and development solutions to enterprises and individuals through its two businesses – Corporate Learning Group ("CLG") and Skills & Careers Group ("SNC"). Through this Composite scheme of arrangement, it is proposed to transfer the CLG Business Undertaking of the Transferor Company (all business, activities and operations pertaining to the CLG Business, and all the assets and liabilities thereto, as described in the Scheme) to the Transferee Company.

#### Profile of Corporate Learning Group (CLG) Business of NIIT

The Corporate Learning Group (CLG) business of NIIT (hereinafter referred to as "CLG Business") offers Managed Training Services ("MTS") which includes outsourcing of Learning & Development ("L&D") and Talent Transformation Services to market-leading companies and institutions in North America, Europe, Asia, and Oceania. The comprehensive suite of MTS includes custom curriculum design and content development, learning administration, learning delivery, strategic sourcing, learning technology, and advisory services. L&D Transformation Services include augmented reality/ virtual reality based learning solutions, curriculum transformation, and portfolio optimization. With a team of some of the world's finest learning professionals, CLG helps customers run training like a business by improving the efficiency and effectiveness of their L&D and Talent Management functions. This is further explained in the Scheme.

The Authorized, issued, subscribed and paid-up share capital of NIIT as at the date of the Report based on the publicly available information is as follows:

Particulars	Amount (INR Lakhs	
Authorised:		
41,10,00,000 Equity Shares of Rs.2 each	82,20.00	
25,00,000 redeemable preference shares of INR. 100/-	25,00.00	
35,00,00,000 cumulative redeemable preference shares of INR. 1/-	35,00.00	
Total	142,20.00	
Issued, Subscribed and Paid-up Share Capital		
13,37,39,381 equity shares of INR.2/- each	26,74.79	
Total	26,74.79	





### Corporate Professionals

**Strictly Private and Confidential** 

The foregoing share capital is held as follows

Particulars	Number of Shares Held	Percentage of Shareholding		
Promoter & Group	4,68,93,777	35.06%		
Public	8,68,45,604	64.94%		
Total	13,37,39,381 100.00%			

2. NIIT Learning Systems Limited (hereinafter referred to as "Transferee Company" or "NLSL") is a public company incorporated under the Companies Act, 1956 on July 16, 2001. The registered office of the Transferee Company is at Plot No.85, Sector-32, Institutional Area, Gurugram - 122001 (Haryana). The Transferee Company is engaged in providing managed training solutions which predominantly include technology-based solutions for learning and education management to improve efficiency and effectiveness to customers in the education sector in India and international markets. The Transferee Company also offers a comprehensive suite of solutions including content, learning delivery, assessments and technology for students and teachers, as well as solutions for institution administration and management. This is further explained in the Scheme.

The Transferee Company is a wholly owned subsidiary of Transferor Company.

The Authorized, issued, subscribed and paid-up share capital of NIIT Learning Systems Limited as at the date of this Report based on the information provided by the Management is as follows.

Particulars	Amount (INR Lakhs)		
Authorized Share Capital	and the second second		
12,00,00,000 equity shares of INR. 10/-	120,00.00		
Issued, Subscribed and Paid-up Share Capital			
11,55,64,072 equity shares of INR. 10/-	115,56.41		
Total	115,56.41		

After the proposed cancellation of the equity share capital pursuant to the Scheme, the Authorised share capital of the Transferee Company shall be reclassified to 60,00,000.000 Equity Shares of INR 2 each.

The foregoing share capital is held as follows:

Particulars	Number of Shares Held	Percentage of Shareholding		
NIIT Limited*	11,55,64,072	100%		

\* including its nominees







**Strictly Private and Confidential** 

### SHARE ENTITLEMENT RATIO

The assets and liabilities identified as pertaining to or in relation to the CLG Business Undertaking would be transferred to the Transferee Company at values as appearing in the books of the Transferor Company as on the day immediately preceding the Appointed Date, pursuant to the Composite Scheme of Arrangement between the Transferor Company and the Transferee Company.

As can be observed from the shareholding pattern of the Transferor Company and the Transferee Company mentioned earlier, that the Transferee Company is a wholly owined subsidiary of the Transferor Company. It is further understood that upon the scheme being effective, the entire existing issued share capital of the Transferee Company (currently held by the Transferor Company) shall stand cancelled and new equity shares shall be issued and allotted to the shareholders of the Transferor Company holding shares therein on the record date as defined in the Para 7 of Part VI of the Scheme. Therefore, only the shareholders of the Transferee Company shall hold shares of the Transferee Company. Thus, effectively the shareholding in the Transferee Company would be a mirror image of the shareholding of the Transferor Company.

From the foregoing, it is evident that the question or aspect of adjusting the equities between two or more disparate groups of shareholders (which is ordinarily at the root of fixing such ratio of entitlement) is not relevant in this case due to mirroring of the shareholding in case of the Transferor Company and the Transferee Company.

The Share entitlement ratio for Transfer of CLG Business Undertaking of the Transferor Company into the Transferee Company is as follows:

For every 1 (One) Equity share of face and paid-up value of Rs 2/- (Two) held in the Transferor Company, 1 (One) Equity share of face and paid-up value of Rs. 2/- (Two) in the Transferee Company to be issued to the equity shareholders of the Transferor Company.

Based on above and after considering that the Transferee Company involved in the Scheme of Arrangement is wholly owned subsidiary of Transferor Company and the shareholding pattern of the companies shall be same and mirroring each other, we certify the share entitlement ratio is reasonable and fair.

Further, BSE Circular No. LIST/COMP/02/2017-18 dated May 29, 2017 (referred to as "Stock Exchange Circular") require the valuation report for a scheme of arrangement to provide certain requisite information in a specified format. The current transaction does not trigger the requirement for valuation under SEBI Circular No. SEBI/HO/CFD/DIL1/CIR/P/2021/000000065 dated November 23, 2021, since there is no change in shareholding. The disclosure required under the circular issued by SEBI and stock exchanges is provided in Appendix B.

Hence, as stated above, no relative valuation of these companies is required to be undertaken. Accordingly, we have not carried out valuation of these companies under generally accepted valuation principle of valuation.





### Corporate Professionals

**Strictly Private and Confidential** 

The disclosure required under "Stock Exchange Circulars" is given below:

- Valuation Approach	CLG Business Undertaking of Transferor Company (A)		Transferee Company (B)	
	Value per Share of NIIT for CLG Business Undertaking (INR)	Weight	Value per Share of NLSL (INR)	Weight
Market Price method	NA	NA	NA	NA
Earnings based Method	NA	. NA	NA	NA
Cost based approach	NA	NA	NA	NA
Relative Value per Share	NA		NA	
Share Entitlement Ratio (A/B) (Rounded)	NA			

NA - Not adopted/ Not Applicable







**Strictly Private and Confidential** 

### **CONCLUSION & OPINION**

We as a Merchant Banker hereby certify that pursuant to SEBI Circular No. SEBI/HO/CFD/DIL1/CIR/P/2021/000000065 dated November 23, 2021, we have reviewed the proposed Scheme of Arrangement for Transfer and the Share Entitlement Report.

Based on the foregoing data, and subject to caveats herein below, in our opinion the ratio of entitlement for equity shares as below is fair and reasonable:

"For every 1 (One) Equity share of face and paid-up value of Rs 2/- (Two) held in the Transferor Company, 1 (One) Equity share of face and paid-up value of Rs. 2/- (Two) in the Transferee Company to be issued to the equity shareholders of the Transferor Company.







**Strictly Private and Confidential** 

### DISCLAIMER

We, Corporate Professionals Capital Private Limited ("CPCPL"), SEBI Registered Category -I, Merchant Banker have been engaged to provide fairness opinion on share exchange ratio report by Ms. Drushti R. Desai, Bansi S. Mehta & Co. (Independent Registered Valuer) in connection with the Transfer of the CLG business undertaking by NIIT Limited ("NIIT") into the NIIT Learning Systems Limited through a Composite Scheme of Arrangement.

Ms. Drushti R. Desai, Bansi S. Mehta & Co. (Independent Registered Valuer) has provided the report on share entitlement ratio Arrangement vide their report dated January 28, 2022.

In terms of SEBI Master Circular dated November 23, 2021 ("SEBI Circular") a valuation report is to be issued by registered valuer and a fairness opinion is to be issued by SEBI Registered, Merchant Banker on valuation report issued by the Independent Registered Valuer.

In the capacity of merchant banker, we have issued a fairness opinion on report issued by independent registered valuer in compliance of SEBI Circular.

We confirm that there is no conflict of interest between companies involved in the Proposed Scheme and Corporate Professionals Capital Private Limited, a SEBI Registered Category-I Merchant Banker for issuing fairness opinion on the Report on the Share Entitlement Ratio issued by the Registered Valuer. We also confirm that Ms. Drushti R. Desai, Bansi S. Mehta & Co. (Independent Registered Valuer) is acting in an independent capacity and therefore is no conflict of interest between NIIT and Drushti R. Desai, Bansi S. Mehta & Co.

We also confirm that there is no conflict of interest between Ms. Drushti R. Desai, Bansi S. Mehta & Co. (Independent Registered Valuer) who is entrusted with the responsibility of issuing report on share entitlement and Corporate Professionals Capital Private Limited ("CPCPL"), SEBI Registered Category -I, Merchant Banker who has issued a fairness opinion on valuation report issued by the Independent Registered Valuer.





Corporate Professionals

**Strictly Private and Confidential** 

### CAVEATS

- We wish to emphasize that, we have relied on explanations and information provided by the respective management and other publicly available information. Although, we have reviewed such data for consistency and reasonableness, we have not independently investigated or otherwise verified the data provided.
- We have not made an appraisal or independent valuation of any of the assets or liabilities of the companies and have not conducted an audit or due diligence or reviewed / validated the financial data except what is provided to us by the Transferor Company & Transferee Company.
- The scope of our work has been limited both in terms of the areas of the business and operations which we have reviewed and the extent to which we have reviewed them. There may be matters, other than those noted in the Scheme, which might be relevant in the context of the transaction and which a wider scope might uncover.
- We have no present or planned future interest in the Transferor Company & Transferee Company and the fee payable for this opinion is not contingent upon the opinion reported herein.
- Our Fairness Opinion should not be construed as investment advice; specifically, we do not express any opinion on the suitability or otherwise of entering into the proposed transaction.
- The Opinion contained herein is not intended to represent at any time other than the date that is specifically stated in this Fairness Opinion Report. This opinion is issued on the understanding that the Management of the Restructured Companies under the Scheme have drawn our attention to all matters of which they are aware, which may have an impact on our opinion up to the date of signature. We have no responsibility to update this report for events and circumstances occurring after the date of this Fairness Opinion.



4





#### **NIIT** Limited

Registered Office Piot No 85, Sector 32, Institutional Area, Garugnam 122 001, (Haryana) India Teit +91 (124) 4280000 Fax +91 (124) 4280333 Email aidoffait com

CIN L74899DL1981PLC015865

www.nait.com

#### REPORT ADOPTED BY THE BOARD OF DIRECTORS OF NIIT LIMITED ("TRANSFEROR COMPANY/COMPANY") IN ACCORDANCE WITH SECTION 232(2)(C) OF THE COMPANIES ACT, 2013, AT ITS MEETING HELD ON JANUARY 28, 2022

- The Board of Directors ("Board") of the Company at their meeting held on January 28, 2022 1. approved a draft Composite Scheme of Arrangement under Section 230 to 232 and other applicable provisions, if any, of the Companies Act, 2013, ("the Act") including rules made thereunder, relevant provisions of the Income Tax Act, 1961, the Securities and Exchange Board of India (Listing Obligations and Disclosure Requirements) Regulations, 2015, ("Listing Regulations"), circular number SEBI/HO/CFD/DIL1/CIR/P/2021/000000665 dated November 23, 2021 issued by the Securities and Exchange Board of India ("SEBI") (the "SEBI Circular") and any other applicable laws, rules, circulars and regulations (including in each case any amendment(s), statutory modification(s) or re-enactment(s) for the time being in force), between NIIT Limited ('the Transferor Company' or 'NIIT' or 'the Company') and NIIT Learning Systems Limited (formerly known as Mindchampion Learning Systems Limited), a wholly owned subsidiary of the Company ("NLSL" or "Transferee Company") and their respective shareholders/creditors ("the Scheme"). Words and expressions, used in capitalized form but not defined in this report, shall have the meaning ascribed to them in the Scheme.
- The Scheme, inter-alia provides for the following:
  - (i) Reduction of the existing paid up share capital and the securities premium against the accumulated losses of the Transferee Company without any further act and deed, with the approval of the NCLT in terms of Section 66 of the Act as elaborated in Part III of the Scheme;
  - (ii) the transfer and vesting of the CLG Business Undertaking of the Transferor Company to the Transferee Company and the consequent issue of equity shares by the Transferee Company to the shareholders of the Transferor Company pursuant to Sections 230 to 232 and other relevant provisions of the Act in the manner provided for in the Scheme and in compliance with Section 2(19AA) of IT Act as elaborated in Part IV of the Scheme;
  - (iii) re-organization of the authorized share capital of the Transferee Company as elaborated in Part V of the Scheme; and







- (iv) listing of the share capital of the Transferee Company, consisting of the fully paidup equity shares of the Transferee Company issued as consideration in terms of Clause 7 of the Scheme to the shareholders of the Transferor Company, on the National Stock Exchange of India Limited and the BSE Limited (Stock Exchanges) after the Scheme becomes effective post approval by NCLT and filing with the RoC [Registrar of Companies], in accordance with the provisions of the SEBI Circular, as elaborated in Part VI of the Scheme; and
- (v) various other matters consequential or otherwise integrally connected therewith.
- The Scheme was recommended by the Audit Committee and Committee of Independent Directors of the Company at its meeting held on January 28, 2022.
- 4. As per Section 232(2)(c) of the Act a report is required to be adopted by the Board explaining effect of the Scheme on equity shareholders including promoter/non-promoter shareholders, key managerial personnel and laying out in particular the share exchange ratio including special valuation difficulties, if any ("Report"). This Report is accordingly being made pursuant to the requirements of Section 232(2)(c) of the Act.
- 5. The following were placed before the Board for the purpose of preparation of this Report :-
  - Draft Composite Scheme, duly initialled by the Chairperson for the purpose of identification;
  - (ii) The Valuation Report containing the Share Entitlement Ratio dated January 28, 2022 issued by Ms. Drushti R. Desai, Bansi S. Mehta & Co, Registered Valuer having Registration Number: IBBI/RV/06/2019/10666, describing, inter alia, the methodology adopted by them in arriving at the share entitlement ratio and setting out the computation of said share entitlement ratio for the proposed Scheme ("Valuation Report");
  - (iii) The Fairness Opinion Report dated January 28, 2022 issued by Corporate Professionals Capital Private Limited, a SEBI Registered Merchant Banker, providing its opinion on the fairness of the share entitlement ratio as recommended in the Valuation Report ("Fairness Opinion Report");
  - (iv) The Certificate dated January 28, 2022 issued by Ms/ S.R. Batliboi & Associates LLP, Chartered Accountants (Firm Registration No. 101049W/E300004), the Statutory Auditors of the Company ("Statutory Auditor"), as required under Section 232(3) of the Act certifying that the accounting treatment in the Scheme is in accordance with the accounting standards and applicable law;
  - Audit Committee Report dated January 28, 2022 in terms of the requirements of the Securities Exchange Board of India ('SEBI') circular no. SEBI/HO/CFD/DIL1/CIR/P/2021/000000665 dated November 23, 2021 ("SEBI Circular");
  - Report of the Committee of Independent Directors dated January 28, 2022 in terms of the requirement of SEBI Circular, and
  - (vii) The Certificate dated January 28, 2022 from Ms/ S.R. Batliboi & Associates LLP, Chartered Accountants (Firm Registration No. 101049W/E300004), Statutory







Auditor, certifying the non-applicability of clause 10(b) read with clause 10(a) of SEBI Circular.

- (viii) All other relevant documents, undertakings, reports, etc. as placed before the board of directors of the Company ("Board").
- Basis the review of the aforesaid documents, following is the Report of the Board of the Company:

### (i) Rationale of the Scheme:

- a) The transfer and vesting of the CLG Business Undertaking into the Transferee Company pursuant to this Scheme shall be in the interest of all concerned stakeholders including shareholders, customers, creditors, employees and general public, in the following ways:
  - (i) The CLG Business and the Residual Business (all undertakings, businesses, activities and operations of the Transferor Company other than the CLG Business Undertaking, including but not limited to the SNC Business) address different market segments with unique opportunities and dynamics in terms of business strategy, customer set, geographic focus, competition, capabilities set, talent needs and distinct capital requirements. The transfer of the CLG Business Undertaking into the Transferee Company will enable each business to sharpen their focus and organize their activities and resources to improve their offerings to their respective customers. This would help to improve their competitiveness, operational efficiency, agility and strengthen their position in relevant markets resulting in more sustainable growth and competitive advantage.
  - (ii) Both businesses have attained a significant size, scale and have a large headroom for growth in their respective markets. As both these businesses are entering the next phase of growth, the transfer and vesting of the CLG Business Undertaking into the Transferee Company pursuant to this Scheme would result in focused management attention and efficient administration to maximize their respective potential.
  - (iii) Further, as the two businesses have separate growth trajectories, risk profile and capital requirement, the segregation of the CLG Business Undertaking and the Residual Business will enable independent value discovery and lead to unlocking of value for each business.
  - (iv) The Transferee Company is the existing wholly owned subsidiary of Transferor Company that provides managed training solutions which predominantly include technology-based solutions to customers. Housing the CLG Business Undertaking in the Transferee Company is expected to be synergistic and will leverage the experience and expertise available in the Transferee Company of providing IP driven solutions including content, tools and platforms to customers in the education sector.







- b) As on January 28, 2022, the Transferee Company has an existing paid up equity share capital of INR. 115,56,40,720 (Rupees One hundred and Fifteen Crore Fifty Six Lakh Forty Thousand Seven Hundred and Twenty only). However, ongoing and accumulated losses have substantially wiped off the value represented by the paid up equity share capital. Accordingly, the restructuring of the equity share capital and securities premium of the Transferee Company by way of reduction of paid up equity share capital and securities premium will rationalise its capital structure.
- Valuation Report containing the Share Entitlement Ratio and confirmation on Accounting Treatment :
  - (a) For the purpose of arriving at the share entitlement ratio, a Valuation Report was obtained which provided the following :

"For every 1 (one) equity share of the Transferor Company of face value of INR 2 each held in the Transferor Company, every equity shareholder of the Transferor Company, shall without any application, act or deed, be entitled to receive 1 (one) equity share of face value INR 2 each of the Transferee Company, credited as fully paid up on the same terms and conditions of issue as prevalent in the Transferor Company".

- (b) The Fairness Opinion Report confirmed that the share entitlement ratio as set out in the Valuation report is fair to the Company and their respective shareholders.
- (c) Ms. Drushti R. Desai, Bansi S. Mehta & Co, Registered Valuer having Registration Number: IBBI/RV/06/2019/10666 appointed to determine the share entitlement ratio as set out in Valuation Report has not expressed any difficulty while determining the said share entitlement ratio. Further, the Fairness Opinion Report issued by Corporate Professionals Capital Private Limited also does not indicate any special valuation difficulties.
- (d) The recommendation of the share entitlement ratio as set out in Valuation Report has been considered as being fair and approved by the Board of the Company, as recommended by Audit Committee and Committee of Independent Directors of the Company.

#### (iii) Salient Features of the Scheme

The Board considered and took note of the salient features of Scheme, which interalia are as under:

- a) The proposed Appointed Date of the Scheme will be April 01, 2022.
- b) "Effective Date" means the date on which the Scheme shall become effective pursuant to Clause 12 of the Scheme. Any references in the Scheme to "upon this Scheme becoming effective" or "effectiveness of this Scheme" or "after this Scheme becomes effective" means and refers to the Effective Date;
- c) The Scheme shall be deemed to be effective from the Appointed Date but shall be operative only from the Effective Date;



0.<sub>14</sub>





- d) The coming into effect of the Scheme is conditional upon and subject to:
  - The approval by the requisite majorities of the classes of persons, including shareholders, creditors of the Transferor Company and the Transferee Company as may be directed by the NCLT under Sections 230- 232 of the Act;
  - The sanctioning of this Scheme by the NCLT, whether with any modifications or amendments as NCLT may deem fit or otherwise;
  - The filing of the certified copies of the orders of the NCLT with the concerned Registrar of Companies, by the Transferor Company and the Transferee Company, as the case may be;
  - Any other sanctions and orders as may be directed by the NCLT in respect of the Scheme; and
  - Any other condition as mentioned in the Scheme.
  - e) Upon effectiveness of the Scheme:
    - The Transferee Company shall issue and allot fully paid equity shares to the shareholders of the Transferor Company as per the Share Entitlement Ratio as specified in the Scheme;
    - (ii) The equity shares of the Transferee Company issued in terms of the Scheme will be listed and/ or admitted to trading on the Stock Exchanges where the shares of the Transferor Company are listed on the Effective Date; and;
    - (iii) The Transferee Company shall apply to all the Stock Exchanges (where the shares of the Transferor Company are listed) and SEBI for listing and admission to trading of all its equity shares issued to the shareholders of the Transferor Company pursuant to the Scheme in terms of the SEBI Circular read with any other applicable laws

### (iv) Effect of Scheme on stakeholders

#### (a) Shareholders (including Promoter & Non- Promoter Shareholders)

- (i) There is only one class of shareholders, i.e., equity shareholders, which includes the promoter as well as non-promoter shareholders of the Company.
- (ii) Upon the Scheme becoming effective, the existing paid up equity share capital of the Transferee Company comprising of 11,55,64, 072 equity shares of INR. 10/- each aggregating to INR. 115,56,40,720 (Indian Rupees One Hundred Fifteen Crores Fifty-Six Lac Forty Thousand Seven Hundred and Twenty) and securities premium amounting to INR. 2,00,00,000 (Indian Rupees Two Crores) shall stand reduced and cancelled pursuant to Section 66 and other applicable provisions of the Act.
- (iii) Upon the upon the Scheme becoming effective, and in consideration of the transfer and vesting of the CLG Business Undertaking from the Transferor Company into the Transferee Company pursuant to Part IV







of the Scheme, the Transferee Company shall, without any further act or deed and without any further payment, on the basis of the Valuation Report, issue and allot equity shares to the shareholders of the Transferor Company (whose name is recorded in the register of members of the Transferor Company as holding equity shares on the Record Date) in the following manner:

"For every 1 (one) equity share of the Transferor Company of face value of INR 2 each held in the Transferor Company, every equity shareholder of the Transferor Company, shall without any application, act or deed, be entitled to receive 1 (one) equity share of face value INR 2 each of the Transferee Company, credited as fully paid up on the same terms and conditions of issue as prevalent in the Transferor Company".

- (iv) The equity shares of Transferee Company so issued and allotted as provided above shall be listed on the Stock Exchanges.
- (v) The entire shareholding held by the Company (directly and/ or through nominees) in the transferee Company, will stand cancelled.
- (vi) The Scheme is likely to have several benefits for the Company, as indicated in the rationale of the Scheme set out in the Scheme, and is expected to be in the best interests of the shareholders of the Company.
- (b) Key Managerial Personnel ("KMPs"): The KMPs of the Company, and their relatives, do not have any concern or interest, financially or otherwise, in the Scheme except as shareholders in general. Therefore, the Scheme will have no effect on them, except to the extent of their respective shareholding and effect thereon as explained in point 6. (iv)(a) above.

#### 7. Adoption of the Report by the Directors

The directors of the Company have adopted this Report after noting and considering the information set forth in this Report. The Board or any person/committee duly authorised by the Board may make relevant modifications to this Report, if required, and such modifications or amendments shall be deemed to form part of this Report.

For and on behalf of the Board of Directors of NIIT Limited Limi Rajendra Gurugran Chairman Date : 28.01.2022 **Place : Gurugram** 





#### REPORT ADOPTED BY THE BOARD OF DIRECTORS OF NIIT LEARNING SYSTEMS LIMITED (FORMERLY MINDCHAMPION LEARNING SYSTEMS LIMITED) ("TRANSFEREE COMPANY/COMPANY") IN ACCORDANCE WITH SECTION 232(2)(C) OF THE COMPANIES ACT, 2013, AT ITS MEETING HELD ON JANUARY 28, 2022

- 1. The Board of Directors ("Board") of the Company at their meeting held on January 28, 2022 approved a draft Composite Scheme of Arrangement under Section 230 to 232 and other applicable provisions, if any, of the Companies Act, 2013, ("the Act") including rules made thereunder, relevant provisions of the Income Tax Act, 1961 and any other applicable laws, rules, circulars and regulations (including in each case any amendment(s), statutory modification(s) or re-enactment(s) for the time being in force) between NIIT Limited, the holding company ("the Transferor Company" or "NIIT") and NIIT Learning Systems Limited (formerly known as MindChampion Learning Systems Limited), ("NLSL" or "Transferee Company" or "Company") and their respective shareholders/creditors ("the Scheme"). Words and expressions, used in capitalized form but not defined in this report, shall have the meaning ascribed to them in the Scheme".
- The Scheme, inter-alia provides for the following:
  - (i) Reduction of the existing paid up share capital and the securities premium against the accumulated losses of the Transferee Company without any further act and deed, with the approval of the NCLT in terms of Section 66 of the Act as elaborated in Part III of the Scheme;
  - (ii) the transfer and vesting of the CLG Business Undertaking of the Transferor Company to the Transferee Company and the consequent issue of equity shares by the Transferee Company to the shareholders of the Transferor Company pursuant to Sections 230 to 232 and other relevant provisions of the Act in the manner provided for in the Scheme and in compliance with Section 2(19AA) of IT Act as elaborated in Part IV of the Scheme;
  - (iii) re-organization of the authorized share capital of the Transferee Company as elaborated in Part V of the Scheme; and
  - (iv) listing of the share capital of the Transferee Company, consisting of the fully paidup equity shares of the Transferee Company issued as consideration in terms of Clause 7 of the Scheme to the shareholders of the Transferor Company, on the National Stock Exchange of India Limited and the BSE Limited (Stock Exchanges) after the Scheme becomes effective post approval by NCLT and filing with the RoC [Registrar of Companies], in accordance with the provisions of the SEBI Circular, as elaborated in Part VI of the Scheme; and
  - (v) various other matters consequential or otherwise integrally connected therewith.
- As per Section 232(2)(c) of the Act a report is required to be adopted by the Board explaining effect of the Scheme on equity shareholders including promoter/non-promoter shareholders, key managerial personnel and laying out in particular the share exchange ratio



NIIT LEARNING SYSTEMS LIMITED A NIIT LIMITED SUBSIDIARY COMPANY (Formelty MindChampion Learning Systems Limited) E-MAIL: INFO@NIT.COM WWW.NITNGURU.COM CIN: U72200HR2001FL.0090478 REGISTERED OFFICE PLOT NO. 65, SECTOR 32, INSTITUTIONAL AREA, GURUGRAM 122 001, HARYANAI INDIA TEL: +91 (124) 4293000 FAX: +91 (124) 4293333





including special valuation difficulties, if any ("Report"). This Report is accordingly being made pursuant to the requirements of Section 232(2)(c) of the Act.

- 4. The following were placed before the Board for the purpose of preparation of this Report :-
  - Draft Composite Scheme, duly initialled by the Chairperson for the purpose of identification;
  - (ii) The Valuation Report containing the Share Entitlement Ratio dated January 28, 2022 issued by Ms. Drushti R. Desai, Bansi S. Mehta & Co, Registered Valuer having Registration Number: IBBI/RV/06/2019/10666, describing, inter alia, the methodology adopted by them in arriving at the share entitlement ratio and setting out the computation of said share entitlement ratio for the proposed Scheme ("Valuation Report");
  - (iii) The Fairness Opinion Report dated January 28, 2022 issued by Corporate Professionals Capital Private Limited, a SEBI Registered Merchant Banker, providing its opinion on the fairness of the share entitlement ratio as recommended in the Valuation Report ("Fairness Opinion Report");
  - (iv) The Certificate dated January 28, 2022 issued by Ms/ S.R. Batliboi & Associates LLP, Chartered Accountants (Firm Registration No. 101049W/E300004), the Statutory Auditors of the Company ("Statutory Auditor"), as required under Section 232(3) of the Act certifying that the accounting treatment in the Scheme is in accordance with the accounting standards and applicable law;
  - All other relevant documents, undertakings, reports, etc. as placed before the board of directors of the Company ("Board").
- Basis the review of the aforesaid documents, following is the Report of the Board of the Company:
  - (i) Rationale of the Scheme:
    - a) The transfer and vesting of the CLG Business Undertaking into the Transferee Company pursuant to this Scheme shall be in the interest of all concerned stakeholders including shareholders, customers, creditors, employees and general public, in the following ways:
      - (i) The CLG Business and the Residual Business (all undertakings, businesses, activities and operations of the Transferor Company other than the CLG Business Undertaking, including but not limited to the SNC Business) address different market segments with unique opportunities and dynamics in terms of business strategy, customer set, geographic focus, competition, capabilities set, talent needs and distinct capital requirements. The transfer of the CLG Business Undertaking into the Transferee Company will enable each business to sharpen their focus and organize their activities and resources to improve their offerings to their respective customers. This would help to improve their competitiveness, operational efficiency, agility and strengthen their position in relevant markets resulting in more sustainable growth and competitive advantage.



NIIT LEARNING SYSTEMS LIMITED A NIT LIMITED SUBSIDIARY COMPANY Formerly MindChampion Learning Systems Limited) E-MAL: INFORMUT.COM WWW.NITINGURU.COM CIN: U72200HR2001PLC089478 REGISTERED OFFICE PLOT NO. 85, SECTOR 32, INSTITUTIONAL, AREA, GURLIGRAM 122 001, IHARYANA, INDIA TEL: + 91 (124) 4293033 FAX: +91 (124) 4293333





- (ii) Both businesses have attained a significant size, scale and have a large headroom for growth in their respective markets. As both these businesses are entering the next phase of growth, the transfer and vesting of the CLG Business Undertaking into the Transferee Company pursuant to this Scheme would result in focused management attention and efficient administration to maximize their respective potential.
- (iii) Further, as the two businesses have separate growth trajectories, risk profile and capital requirement, the segregation of the CLG Business Undertaking and the Residual Business will enable independent value discovery and lead to unlocking of value for each business.
- (iv) The Transferee Company is the existing wholly owned subsidiary of Transferor Company that provides managed training solutions which predominantly include technology-based solutions to customers. Housing the CLG Business Undertaking in the Transferee Company is expected to be synergistic and will leverage the experience and expertise available in the Transferee Company of providing IP driven solutions including content, tools and platforms to customers in the education sector.
- b) As on January 28, 2022, the Transferee Company has an existing paid up equity share capital of INR. 115,56,40,720 (Rupees One hundred and Fifteen Crore Fifty Six Lakh Forty Thousand Seven Hundred and Twenty only). However, ongoing and accumulated losses have substantially wiped off the value represented by the paid up equity share capital. Accordingly, the restructuring of the equity share capital and securities premium of the Transferee Company by way of reduction of paid up equity share capital and securities premium will rationalise its capital structure.

#### Valuation Report containing the Share Entitlement Ratio and confirmation on Accounting Treatment :

(a) For the purpose of arriving at the share entitlement ratio, a Valuation Report was obtained which provided the following :

"For every 1 (one) equity share of the Transferor Company of face value of INR 2 each held in the Transferor Company, every equity shareholder of the Transferor Company, shall without any application, act or deed, be entitled to receive 1 (one) equity share of face value INR 2 each of the Transferee Company, credited as fully paid up on the same terms and conditions of issue as prevalent in the Transferor Company".

- (b) The Fairness Opinion Report confirmed that the share entitlement ratio as set out in the Valuation report is fair to the Company and their respective shareholders.
- (c) Ms. Drushti R. Desai, Bansi S. Mehta & Co, Registered Valuer having Registration Number: IBBI/RV/06/2019/10666 appointed to determine the share entitlement ratio as set out in Valuation Report has not expressed any



NIT LEARNING SYSTEMS LIMITED A NIT LIMITED SUBSIDIARY COMPANY Formerly MindChampion Learning Systems Limited E-MAIL: INFORMIT.COM WWW.NITNGURU.COM CIN: U72200HR2001PL.C099478 REGISTERED OFFICE: PLOT NO. 65. SECTOR 32, INSTITUTIONAL AREA, GURUGRAM 122 001, (HARYANA) INDIA TEL: +91 (124) 4293000 FAX: +91 (124) 4293333





difficulty while determining the said share entitlement ratio. Further, the Fairness Opinion Report issued by Corporate Professionals Capital Private Limited also does not indicate any special valuation difficulties.

(d) The recommendation of the share entitlement ratio as set out in Valuation Report has been considered as being fair and approved by the Board of the Company.

#### (iii) Salient Features of the Scheme

The Board considered and took note of the salient features of Scheme, which interalia are as under:

- The proposed Appointed Date of the Scheme will be April 01, 2022.
- b) "Effective Date" means the date on which the Scheme shall become effective pursuant to Clause 12 of the Scheme. Any references in the Scheme to "upon this Scheme becoming effective" or "effectiveness of this Scheme" or "after this Scheme becomes effective" means and refers to the Effective Date;
- c) The Scheme shall be deemed to be effective from the Appointed Date but shall be operative only from the Effective Date.
- d) The coming into effect of the Scheme is conditional upon and subject to:
  - The approval by the requisite majorities of the classes of persons, including shareholders, creditors of the Transferor Company and the Transferee Company as may be directed by the NCLT under Sections 230-232 of the Act;
  - The sanctioning of this Scheme by the NCLT, whether with any modifications or amendments as NCLT may deem fit or otherwise;
  - The filing of the certified copies of the orders of the NCLT with the concerned Registrar of Companies, by the Transferor Company and the Transferee Company, as the case may be;
  - Any other sanctions and orders as may be directed by the NCLT in respect of the Scheme; and
  - v. Any other condition as mentioned in the Scheme.
- e) Upon effectiveness of the Scheme:
  - (i) The Transferee Company shall issue and allot fully paid equity shares to the shareholders of the Transferor Company as per the Share Entitlement Ratio as specified in the Scheme;
  - (ii) The equity shares of the Transferee Company issued in terms of the Scheme will be listed and/ or admitted to trading on the Stock Exchanges where the shares of the Transferor Company are listed on the Effective Date; and;
  - (iii) The Transferee Company shall apply to all the Stock Exchanges



NIT LEARNING SYSTEMS LIMITED A NIT LIMITED SUBSIDIARY COMPANY Formerly MindChampion Learning Systems Limited E-MAIL: INFORMIT.COM WWW.NITHGURU.COM CNL U72200HR2001PLC099478 REGISTERED OFFICE PLOT NO. 85, SECTOR 32, INSTITUTIONAL AREA, GURUGRAM 122 001, (HARYANA) INDA TEL: +91 (124) 4293000 FAX: +91 (124) 4293333

7





(where the shares of the Transferor Company are listed) and SEBI for listing and admission to trading of all its equity shares issued to the shareholders of the Transferor Company pursuant to the Scheme in terms of the SEBI Circular read with any other applicable laws

#### (iv) Effect of Scheme on stakeholders

#### (a) Shareholders (including Promoter & Non- Promoter Shareholders)

- (i) There is only one class of shareholders, i.e., equity shareholders. The entire shareholding in the Transferee Company is held by Transferor Company.
- (ii) Upon the Scheme becoming effective, the existing paid up equity share capital of the Transferee Company comprising of 11,55,64, 072 equity shares of INR. 10/- each aggregating to INR. 115,56,40,720 (Indian Rupees One Hundred Fifteen Crores Fifty-Six Lac Forty Thousand Seven Hundred and Twenty) and securities premium amounting to INR. 2,00,00,000 (Indian Rupees Two Crores) shall stand reduced and cancelled pursuant to Section 66 and other applicable provisions of the Act.
- (iii) Upon the upon the Scheme becoming effective, and in consideration of the transfer and vesting of the CLG Business Undertaking from the Transferor Company into the Transferee Company pursuant to Part IV of the Scheme, the Transferee Company shall, without any further act or deed and without any further payment, on the basis of the Valuation Report, issue and allot equity shares to the shareholders of the Transferor Company (whose name is recorded in the register of members of the Transferor Company as holding equity shares on the Record Date) in the following manner:

"For every 1 (one) equity share of the Transferor Company of face value of INR 2 each held in the Transferor Company, every equity shareholder of the Transferor Company, shall without any application, act or deed, be entitled to receive 1 (one) equity share of face value INR 2 each of the Transferee Company, credited as fully paid up on the same terms and conditions of issue as prevalent in the Transferor Company".

- (iv) The equity shares of Transferee Company so issued and allotted as provided above shall be listed on the Stock Exchanges.
- (v) The entire shareholding held by the Transferor Company (directly and/ or through nominees) in the Transferee Company, will stand cancelled.
- (vi) The Scheme is likely to have several benefits for the Company, as indicated in the rationale of the Scheme set out in the Scheme, and is expected to be in the best interests of the shareholders of the Company.



(b) Key Managerial Personnel ("KMPs"): The KMPs of the Company, and their relatives, do not have any concern or interest, financially or otherwise, in the

NIIT LEARNING SYSTEMS LIMITED

A NIT LIMITED SUBSIDIARY COMPANY Formerly MindChampion Learning Systems Limited) E-MAIL: INFORMIT.COM WWW.NITNGURU.COM CIN: U72200HR2001PLC089478 REGISTERED OFFICE: PLOT NO. 65. SECTOR 32. INSTITUTIONAL AREA. GURUGRAM 122 001. (HARYANA) INDIA TEL: +91 (124) 4253030 FAX: +91 (124) 4253033

. .





Scheme except as shareholders in general. Therefore, the Scheme will have no effect on them, except to the extent of their respective shareholding and effect thereon as explained in point 5. (iv)(a) above.

### 6. Adoption of the Report by the Directors

The directors of the Company have adopted this Report after noting and considering the information set forth in this Report. The Board or any person/committee duly authorised by the Board may make relevant modifications to this Report, if required, and such modifications or amendments shall be deemed to form part of this Report.

For and on behalf of the Board of Directors of NIIT cearning Systems Limited

Systen P Rajend Chairman //N Date : 28 01.2022 Place : Gurugram

NIIT LEARNING SYSTEMS LIMITED

A NIT LIMITED SUBSIDIARY COMPANY (Formerly MindChampion Learning Systems Limited) E-MAIL: INFORMATICOM WWW.NITHGURU.COM

CIN: U72200HR2001PLC099478

REGISTERED OFFICE PLOT NO. 85. SECTOR 32. INSTITUTIONAL AREA, GURUGRAM 122 001. (HARYANA) INDIA TEL:+91 (124) 4293030 FAX:+91 (124) 4293333

# NIIT Learning Systems Limited Annexure-10



BSE Limited Registered Office: Floor 25, P J Towers, Dalal Street, Mumbai – 400 001, India T : +91 22 2272 8045 / 8055 F : +91 22 2272 3457 www.bseindia.com Corporate Identity Number: L67120MH2005PLC155188



### DCS/AMAL/MJ/IP/2344/2022-23

"E-Letter"

May 30, 2022

The Company Secretary, NIIT LTD. Plot No. 85, Sector 32, Institutional Area, Gurugram, Haryana-122001.

Dear Sir,

# Sub: Observation letter regarding the Composite Scheme of Arrangement between NIIT Limited and NIIT Learning Systems Limited and their respective Shareholders and Creditors.

We are in receipt of the Draft Composite Scheme of Arrangement of NIIT Limited as required under SEBI Circular No. CFD/DIL3/CIR/2017/21 dated March 10, 2017; SEBI vide its letter dated May 30, 2022 has inter alia given the following comment(s) on the draft scheme of Arrangement:

- "Company shall disclose all details of ongoing adjudication & recovery proceedings, prosecution initiated and all other enforcement action taken, if any, against the Company, its promoters and directors, before Hon'ble NCLT and shareholders, while seeking approval of the scheme."
- "Company shall ensure that additional information, if any, submitted by the Company
  after filing the scheme with the stock exchange, from the date of receipt of this letter is
  displayed on the websites of the listed company and the stock exchanges."
- "Company shall ensure compliance with the said circular."
- "The entities involved in the Scheme shall duly comply with various provisions of the Circular."
- "Company is advised that the information pertaining to all the Unlisted Companies involved in the Scheme shall be included in the format specified for abridged prospectus as provided in Part E of Schedule VI of the ICDR Regulations, 2018, in the explanatory statement or notice or proposal accompanying resolution to be passed, which is sent to the shareholders for seeking approval
- "Company shall ensure that the financials in the scheme including financials considered for valuation report are not for period more than 6 months old."
- "Company is advised that the details of the proposed scheme under consideration as provided by the Company to the Stock Exchange shall be prominently disclosed in the notice sent to the Shareholders."
- "Company is advised that the proposed equity shares to be issued in terms of the Scheme shall mandatorily be in demat form only."
- "Company shall ensure that Transferor Company to incorporate the reasons for losses incurred in the transferee Company in the explanatory statement to the shareholders.
- "Company shall ensure that the "Scheme" shall be acted upon subject to the applicant complying with the relevant clauses mentioned in the scheme document."
- "No changes to the draft scheme except those mandated by the regulators/ authorities / tribunals shall be made without specific written consent of SEBI."



BSE Limited Registered Office: Floor 25, P J Towers, Dalal Street, Mumbai – 400 001, India T : +91 22 2272 8045 / 8055 F : +91 22 2272 3457 www.bseindia.com Corporate Identity Number: L67120MH2005PLC155188

- "Company is advised to comply with all applicable provisions of the Companies Act, 2013, rules and regulations issued thereunder including obtaining the consent from the creditors for the proposed scheme
- "Company is advised that the observations of SEBI/Stock Exchanges shall be incorporated in the petition to be filed before Hon'ble NCLT and the company is obliged to bring the observations to the notice of Hon'ble NCLT."
- "It is to be noted that the petitions are filed by the company before Hon'ble NCLT after processing and communication of comments/observations on draft scheme by SEBI/stock exchange. Hence, the company is not required to send notice for representation as mandated under section 230(5) of Companies Act, 2013 to SEBI again for its comments / observations / representations."

Accordingly, based on aforesaid comment offered by SEBI, the company is hereby advised:

- To provide additional information, if any, (as stated above) along with various documents to the Exchange for further dissemination on Exchange website.
- To ensure that additional information, if any, (as stated aforesaid) along with various documents are disseminated on their (company) website.
- To duly comply with various provisions of the circulars.

In light of the above, we hereby advise that we have no adverse observations with limited reference to those matters having a bearing on listing/de-listing/continuous listing requirements within the provisions of Listing Agreement, so as to enable the company to file the scheme with Hon'ble NCLT. Further, where applicable in the explanatory statement of the notice to be sent by the company to the shareholders, while seeking approval of the scheme, it shall disclose Information about unlisted companies involved in the format prescribed for abridged prospectus as specified in the circular dated March 10, 2017.

However, the listing of equity shares of NIIT Learning Systems Limited shall be subject to SEBI granting relaxation under Rule 19(2)(b) of the Securities Contract (Regulation) Rules, 1957 and compliance with the requirements of SEBI circular. No. CFD/DIL3/CIR/2017/21 dated March 10, 2017. Further, NIIT Learning Systems Limited shall comply with SEBI Act, Rules, Regulations, directions of the SEBI and any other statutory authority and Rules, Byelaws, and Regulations of the Exchange.

The Company shall fulfill the Exchange's criteria for listing the securities of such company and also comply with other applicable statutory requirements. However, the listing of shares of NIIT Learning Systems Limited is at the discretion of the Exchange. In addition to the above, the listing of NIIT Learning Systems Limited pursuant to the Scheme of Arrangement shall be subject to SEBI approval and the Company satisfying the following conditions:

- To submit the Information Memorandum containing all the information about NIIT Learning Systems Limited in line with the disclosure requirements applicable for public issues with BSE, for making the same available to the public through the website of the Exchange. Further, the company is also advised to make the same available to the public through its website.
- To publish an advertisement in the newspapers containing all NIIT Learning Systems Limited in line with the details required as per the aforesaid SEBI circular no. CFD/DIL3/CIR/2017/21 dated March 10, 2017. The advertisement should draw a specific reference to the aforesaid Information Memorandum available on the website of the company as well as BSE.
- 3. To disclose all the material information about NIIT Learning Systems Limited on a continuous basis so as to make the same public, in addition to the requirements if any, specified in Listing Agreement for disclosures about the subsidiaries.
- 4. The following provisions shall be incorporated in the scheme:
  - I. The shares allotted pursuant to the Scheme shall remain frozen in the depository system till listing/trading permission is given by the designated stock exchange."



BSE Limited Registered Office: Floor 25, P J Towers, Dalal Street, Mumbai – 400 001, India T : +91 22 2272 8045 / 8055 F : +91 22 2272 3457 www.bseindia.com Corporate Identity Number: L67120MH2005PLC155188

II. "There shall be no change in the shareholding pattern of NIIT Learning Systems Limited between the record date and the listing which may affect the status of this approval."

Further you are also advised to bring the contents of this letter to the notice of your shareholders, all relevant authorities as deemed fit, and also in your application for approval of the scheme of Arrangement.

Kindly note that as required under Regulation 37(3) of SEBI (Listing Obligations and Disclosure Requirements) Regulations, 2015, the **validity of this Observation Letter shall be Six Months from the date of this Letter**, within which the scheme shall be submitted to the NCLT.

The Exchange reserves its right to withdraw its 'No adverse observation' at any stage if the information submitted to the Exchange is found to be incomplete / incorrect / misleading / false or for any contravention of Rules, Bye-laws and Regulations of the Exchange, Listing Agreement, Guidelines/Regulations issued by statutory authorities.

Please note that the aforesaid observations does not preclude the Company from complying with any other requirements.

Further, it may be noted that with reference to Section 230 (5) of the Companies Act, 2013 (Act), read with Rule 8 of Companies (Compromises, Arrangements and Amalgamations) Rules 2016 (Company Rules) and Section 66 of the Act read with Rule 3 of the Company Rules wherein pursuant to an Order passed by the Hon'ble National Company Law Tribunal, a Notice of the proposed scheme of compromise or arrangement filed under sections 230-232 or Section 66 of the Companies Act 2013 as the case may be <u>is required to be served upon the Exchange seeking representations or objections if any.</u>

In this regard, with a view to have a better transparency in processing the aforesaid notices served upon the Exchange, the Exchange has <u>already introduced an online system of serving such Notice</u> along with the relevant documents of the proposed schemes through the BSE Listing Centre.

Any service of notice under Section 230 (5) or Section 66 of the Companies Act 2013 seeking Exchange's representations or objections if any, <u>would be accepted and processed through the</u> <u>Listing Centre only and no physical filings would be accepted</u>. You may please refer to circular dated February 26, 2019 issued to the company.

Yours faithfully,

Sd/-

Prasad Bhide Manager







May 31, 2022

### National Stock Exchange Of India Limited

Ref: NSE/LIST/29916\_II

The Company Secretary NIIT Limited Plot No. 85, Sector- 32, Institutional Area, Gurgoan – 122001.

Kind Attn.: Mr. Deepak Bansal

Dear Sir,

#### Sub: Observation Letter for Draft Scheme of Arrangement between NIIT Limited and NIIT Learning Systems Limited and their respective shareholders and their respective creditors.

We are in receipt of Draft Scheme of Arrangement between NIIT Limited and NIIT Learning Systems Limited and their respective shareholders and their respective creditors vide application dated February 4, 2022.

Based on our letter reference no. NSE/LIST/29916 dated March 09, 2022 submitted to SEBI and pursuant to SEBI Circular No. CFD/DIL3/CIR/2017/21 dated March 10, 2017 read with Master circular no. SEBI/HO/CFD/DIL1/CIR/P/2021/0000000665 dated November 23, 2021 and Regulation 94 (2) SEBI (LODR) Regulations 2015, kindly find following comments on the draft scheme:

- a. Company shall ensure disclosure of all details of ongoing adjudication & recovery proceedings, prosecution initiated, and all other enforcement action taken, if any, against the Company, its promoters and directors, before Hon'ble NCLT and shareholders, while seeking approval of the scheme.
- b. Company shall ensure that additional information, if any, submitted by the Company after filing the Scheme with the Stock Exchanges, from the date of receipt of this letter is displayed on the websites of the listed company and the Stock Exchanges.
- c. Company shall ensure compliance with the SEBI circulars issued from time to time.
- d. The entities involved in the scheme shall duly comply with various provisions of the said Circular.
- e. Company shall ensure that Transferee Company includes the applicable information pertaining to all the transferor Companies involved in the scheme, in the format specified for abridged prospectus as provided in Part E of Schedule VI of the ICDR Regulations, 2018, in the explanatory statement or notice or proposal accompanying resolution to be passed, which is sent to the shareholders for seeking approval.
- f. Company shall ensure that the financials in the scheme including financials considered for valuation report are not for period more than 6 months old.
- g. Company shall ensure that the details of the proposed scheme under consideration as provided to the stock exchange shall be prominently disclosed in the notice sent to the shareholder.
- h. Company shall ensure that the proposed equity shares to be issued in terms of the "scheme" shall mandatorily be in a demat form only.

National Stock Exchange of India Limited | Exchange Plaza, C-1, Block G, Bandra Kurla Complex, Bandra (E), Mambel – 400 051, India + 91 22 26598100 | www.nasindia.com | CIN U67120M913992PLC069769

NSE



Continuation Sheet

- Company shall advice Transferor Company to incorporate the reasons for losses incurred in Transferee Company in the explanatory statement to the shareholders.
- j. Company shall ensure that the "scheme" shall be acted upon subject to the applicant complying with the relevant clauses mentioned in the scheme document.
- k. Company shall ensure that no changes to the draft scheme except those mandated by the regulators/ tribunals shall be made without specific written consent of SEBI.
- Company is advised that the observations of SEBI/Stock Exchanges shall be incorporated in the petition to be filed before NCLT and the company is obliged to bring the observations to the notice of NCLT.
- m. Company to comply with the all applicable provisions of the Companies Act, 2013, rules and regulations issued thereunder including obtaining the consent from the creditors for the proposed scheme

It is to be noted that the petitions are filed by the company before NCLT after processing and communication of comments/observations on draft scheme by SEBI/ stock exchange. Hence, the company is not required to send notice for representation as mandated under section 230(5) of Companies Act, 2013 to National Stock Exchange of India Limited again for its comments/observations/representations.

Further, where applicable in the explanatory statement of the notice to be sent by the company to the shareholders, while seeking approval of the scheme, it shall disclose information about unlisted companies involved in the format prescribed for abridged prospectus as specified in the Circular.

Based on the draft scheme and other documents submitted by the Company, including undertaking given in terms of Regulation 11 of SEBI (LODR) Regulations, 2015, we hereby convey our "No objection" in terms of Regulation 94 of SEBI (LODR) Regulations, 2015, so as to enable the Company to file the draft scheme with NCLT.

The Company should also fulfil the Exchange's criteria for listing of such company and also comply with other applicable statutory requirements. However, the listing of shares of NIIT Learning Systems Limited is at the discretion of the Exchange.

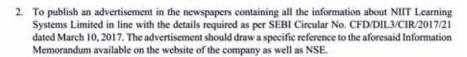
The listing of NIIT Learning Systems Limited pursuant to the Scheme of Arrangement shall be subject to SEBI approval & Company satisfying the following conditions:

 To submit the Information Memorandum containing all the information about NIIT Learning Systems Limited and its group companies in line with the disclosure requirements applicable for public issues with National Stock Exchange of India Limited ("NSE") for making the same available to the public through website of the companies. The following lines must be inserted as a disclaimer clause in the Information Memorandum:

"The approval given by the NSE should not in any manner be deemed or construed that the Scheme has been approved by NSE; and/ or NSE does not in any manner warrant, certify or endorse the correctness or completeness of the details provided for the unlisted Company; does not in any manner take any responsibility for the financial or other soundness of the Resulting Company, its promoters, its management etc." 3 NSE



Continuation Sheet



- To disclose all the material information about NIIT Learning Systems Limited to NSE on the continuous basis so as to make the same public, in addition to the requirements, if any, specified in SEBI (LODR) Regulations, 2015 for disclosures about the subsidiaries.
- 4. The following provision shall be incorporated in the scheme:

(a) "The shares allotted pursuant to the Scheme shall remain frozen in the depositories system till listing/trading permission is given by the designated stock exchange."

(b) "There shall be no change in the shareholding pattern or control in NIIT Learning Systems Limited between the record date and the listing which may affect the status of this approval."

However, the Exchange reserves its rights to raise objections at any stage if the information submitted to the Exchange is found to be incomplete/ incorrect/ misleading/ false or for any contravention of Rules, Bye-laws and Regulations of the Exchange, Listing Regulations, Guidelines/ Regulations issued by statutory authorities. The validity of this "Observation Letter" shall be six months from May 31, 2022 within which the scheme shall be submitted to NCLT.

The Company shall ensure filing of compliance status report stating the compliance with each point of Observation Letter on draft scheme of arrangement on the following path: NEAPS > Issue > Scheme of arrangement > Reg 37(1) of SEBI LODR, 2015> Seeking Observation letter to Compliance Status.

Yours faithfully, For National Stock Exchange of India Limited

Dipti Chinchkhede Manager

P.S. Checklist for all the Further Issues is available on website of the exchange at the following URL: https://www.nseindia.com/companies-listing/raising-capital-further-issues-main-sme-checklist





#### NIIT Limited

Registered Office Plot No 05, Sector 32, Institutional Area, Ourige am 122 001, (Haryana) India Teit +H (124) 4293030 Fax +91 (124) 4293033 Email autoEmit com

CIN: L74899DL1981PLC015865

www.tait.com

March 1, 2022

The Secretary Bombay Stock Exchange Limited Corporate Relationship Department 1<sup>st</sup> Floor, New Trading Ring, Rotunda Building Phiroze Jeejeebhoy Towers, Dalal Street, Mumbai-400 001 The Secretary National Stock Exchange of India Ltd Exchange Plaza 5<sup>th</sup> Floor, Plot no C/1, G Block Bandra Kurla Complex Bandra (East) Mumbai 400 051.

### Sub: Submission of Complaint Report as per SEBI/HO/CFD/DIL1/CIR/P/2021/000000665 dated November 23, 2021 for the proposed Composite Scheme of Arrangement between NIIT Limited and NIIT Learning Systems Limited and their respective shareholders and creditors

### Scrip Code : BSE - 500304; NSE - NIITLTD

Dear Sir,

This is in reference to our application dated February 4, 2022 filed under Regulation 37 of SEBI (Listing Obligation and Disclosure Requirements) Regulations, 2015 for the Composite Scheme of Arrangement under Section 230 to 232 of the Companies Act, 2013 and other applicable provisions, if any, of the Companies Act, 2013, as may be applicable, between NIIT Limited ('the Transferor Company' or 'NIIT' or 'the Company') and NIIT Learning Systems Limited (formerly known as Mindchampion Learning Systems Limited) ('the Transferee Company' or 'NLSL') and their respective shareholders and creditors ('Scheme' or 'the Scheme'), subject to necessary statutory, regulatory and/or corporate approvals, as applicable.

In accordance with SEBI Circular No. SEBI/HO/CFD/DIL1/CIR/P/2021/0000000665 dated November 23, 2021, please find enclosed the Complaints Report, in the format prescribed, on the Scheme during the period of 21 days from the date of hosting of the draft scheme and other documents on the website of the Stock Exchange i.e. February 4, 2022 and up to February 25, 2022.



Also, note that the Complaint Report is being uploaded on the website of the Company at http://www.niit.com/india/training/investors/Pages/investor-information.aspx as required under the said SEBI circular.

We request you to please take the same on record and provide us the in-principle approval/ no objection letter for the abovementioned Scheme of Arrangement.

Thanking you,

Yours faithfully, For NIIT Limited

estal Ca

Deepak Bansal Company Secretary & Compliance Officer

Encls: a/a



### **Complaints Report**

### Part A

Sr. No	Particulars	Number
1	Number of complaints received directly	Nil
2	Number of complaints forwarded by Stock Exchanges/ SEBI	Nil
3	Total number of complaints/comments received (1+2)	Nil
4	Number of complaints resolved Not applicable	
5	Number of complaints pending	Not applicable

		Part B	
Sr. No.	Name of Complainant	Date of Complaint	Status (Resolved/Pending)
	No	t Applicable	5aNi - 538

For NIIT Limited

0

Deepak Bansal

Company Secretary & Compliance Officer





#### **NIIT** Limited

Registered Office Piot No 85, Sector 32, Institutional Area Gurugram 122 001, (Haryana) India Tai+91 (124) 4293030 Fax+91 (124) 4293333 Email info@imit.com

CIN: L74899DL1981PLC015865

www.mit.com

March 11, 2022

The Secretary National Stock Exchange of India Ltd (NSE) Exchange Plaza 5<sup>th</sup> Floor, Plot no C/1, G Block Bandra Kurla Complex Bandra (East) Mumbai 400 051

### Sub: Submission of Complaint Report as per SEBI/HO/CFD/DIL1/CIR/P/2021/0000000665 dated November 23, 2021 for the proposed Composite Scheme of Arrangement between NIIT Limited and NIIT Learning Systems Limited and their respective shareholders and creditors

Scrip Code : NSE - NIITLTD

Dear Sir,

This is in reference to our application dated February 4, 2022 filed under Regulation 37 of SEBI (Listing Obligation and Disclosure Requirements) Regulations, 2015 for the Composite Scheme of Arrangement under Section 230 to 232 of the Companies Act, 2013 and other applicable provisions, if any, of the Companies Act, 2013, as may be applicable, between NIIT Limited ('the Transferor Company' or 'NIIT' or 'the Company') and NIIT Learning Systems Limited (formerly known as Mindchampion Learning Systems Limited) ('the Transferee Company' or 'NLSL') and their respective shareholders and creditors ('Scheme' or 'the Scheme'), subject to necessary statutory, regulatory and/or corporate approvals, as applicable.

In accordance with SEBI Circular No. SEBI/HO/CFD/DIL1/CIR/P/2021/000000665 dated November 23, 2021 and as advised, please find enclosed the Complaints Report (in continuation to our earlier submission vide letter dated March 1, 2022), in the format prescribed, on the Scheme during the period of 21 days from the date of hosting of the draft scheme and other documents on the website of NSE i.e. February 17, 2022 and up to March 10, 2022.



Also, note that the Complaint Report is being uploaded on the website of the Company at <u>http://www.niit.com/india/training/investors/Pages/investor-information.aspx</u> as required under the said SEBI circular.

We request you to please take the same on record and provide us the in-principle approval/ no objection letter for the abovementioned Scheme of Arrangement.

Thanking you,

Yours faithfully, For **NIIT Limited** 

Deepak bansa

Company Secretary & Compliance Officer

Encls: a/a



### **Complaints Report**

### Part A

Sr. No	Particulars	Number
1	Number of complaints received directly	Nil
2	Number of complaints forwarded by Stock Exchanges/ SEBI	Nil
3	Total number of complaints/comments received (1+2)	Nil
4	Number of complaints resolved	Not applicable
5	Number of complaints pending	Not applicable

	F	Part B			
Sr. No.	Name of Complainant	Date of Complaint			
(Resolved/Pending)					
	Not A	pplicable			

For NIIT Limited

Seepel D

Deepak Bansal Company Secretary & Compliance Officer Details of litigations/proceedings filed against the Transferor Company, its Promoters and Directors in relation to the business of the

Transt	ransteror Company,	iy, as submitted wi	עוווא אררו מוסחש אווח לעוויף		as on agre	
S.No.	Title	Court/Forum	Claim and Amount	Defence	<b>Current Status</b>	Status as on date
~	Pankaj Singh Vs. NIIT	District Consumer Forum Saharanpur, U.P.		The Complainant chose not to attend the Course after attending some classes in the beginning. The fee can be refunded prior to start of batch.	For final arguments.	
7	Bipul Barman Vs. NIIT	District Consumer Forum, South Delhi, Delhi	The Complainant alleges deficiency of service on account of delay in delivery of B.Sc. (IT) Certificate from NIIT. Amount claimed is Rs. 10,00,000/	The Company did not enrol the Complainant in the Program in question.	For final arguments.	
σ	Sougata Vidyabhusan Vs. NIIT Vs.	District Consumer Forum, Paschimi Midnapore, West Bengal	The Complainant took admission in the NIIT Course and alleges delay in completion thereof. Seeking refund of Course Fee and damages @ Rs. 2,20,000/-	No privity of contract between the complainant and the Company. He was enrolled with the then Licensee Centre. Delay is attributed to the Complainant as also the complaint is time barred.	The Ex-Licensee has filed an appeal against maintainability of the complaint and the same is pending for disposal.	
4	Tbassum Vs. NIIT	District Consumer Forum, Haridwar, Uttarakhand	The Complainant enrolled for Basic Computer and Tally Course. The allegation is that of delay in delivery.	No privity of contract between the complainant and the Company. The Complainant was enrolled at the then Licensee Centre. Delay is attributed to the Complainant as the Complainant went on break without notifying the Centre.	Order reserved	
۵	Shubham Dhyani Vs. NIIT	District Consumer Forum, Haridwar, Uttarakhand	The Complainant showed interest for enrolling in NIIT Course and alleges that he paid fees, but no batch was allotted and therefore his classes did not start. He is seeking refund and damages. Total amount claimed for refund and damage is 2,73,251/.	The Complainant paid deficient fee with the then Licensee Centre due to which no botch could have been allotted to the Complainant. No privity of contract between the complainant and the Company.	Order reserved	

### Annexure-13



S.No.	Title	Court/Forum	Claim and Amount	Defence	Current Status	Status as on date
Q	Shashi Bhusan Nag Vs. NIIT	District Consumer Forum, Raipur, Chhattisgarh	The Complainant has filed a case that his daughter took admission in NIIT course which was not completed in due time. It is alleged that the delay has affected the furure plans of the learner. Amount Claimed is Rs 1,64,382/-	The Learner took admission in a course the total duration of which was 192 hours which was divided into 6 days/12 hours a week. The Learner was adamant on completing the course before scheduled time which was just not possible and the same was also communicated to the Learner. Secondly the Learner herself was not regular in attending the classes.	For final arguments	
7	Nitin Kumar Vs. NiIT	District Consumer Forum, Saini Enclave, Delhi	The grievance of the Complainant is related to only removal of discrepancy in the mark sheet of B. Sc. (IT), issuing provisional certificate and degree of B. Sc. (IT). Amount Claimed is Rs. 4,50,000/-	The Company did not enrol the Complainant in the Program in question.	For Final Arguments	
ω	Dhovani D Gohil Vs. NIIT	District Consumer Forum, Surat, Gujarat	The Complainant enrolled for 3 NIIT Courses at NIIT Surat center, operated by the then licensee of the Company. The Complainant alleges deficiency of services and seeks refund and damage @ Rs. 70,000/.	The complainant failed to attend classes and also did not take up the examination. Hence not eligible for any refund.	For final arguments	
٥	Deepti Agarwal Vs. NIIT	District Consumer Forum, Mathura	The Complainant enrolled in NIIT Course, GNIIT Banking and Finance. She alleged that the Course was not completed by the Company. She is accordingly claiming refund and damage @ Rs. 4,06,173/-	The Complainant herself did not take up the examinations due to which the Course was not completed.	For final arguments	



Title	Court/Forum	Ind Amount	0	Current Status	Status as on date
	District Consumer Forum, Agra	Alleged deficiency of services on account of classes not taken on time. The Complainant has stated that he took educational loan from the bonk and is paying the interest on the one hand while he is not able to complete the course due to deficiency in services from the Company's end. Amount claimed. Rs. 11,62,721/-	Despite regular classes being held by the Company, the complainant failed to attend the same on time. The complainant was even provided the extra classes in provided the extra classes in online mode to cover up and refresh himself. However, he was not able to clear the exams.	For miscellaneous arguments	Disposed against us. Filing appeal before the State Commission
	State Commission, Delhi	The original complaint was dismissed by the District Consumer Forum, Delhi. Hence the Appellant, has filed this Appeal. The Appellant is seeking certificate of GNIIT Course in which she took admission as also claiming Rs. 1,56,064/- along with 12% interest due to alleged failure on the part of the Company to complete the Course.	The Appellant started pursuing MBA Program after taking admission in NIIT Course and became irregular in attending classes. The Company accommodated her classes even during the weekends. However, the Complainant failed to clear the exams.	For final arguments	
Asha Parashar Vs NIIT	District Consumer Forum, Bhilwara, Rajasthan	The Complainant alleges that classes have not been completed and placement not provided by the Company. Amount Claimed is for refund and compensation @ Rs 1,26,000/-	The Company provides placement assistance to its learners only after they complete the select NIIT Courses. However, the complainant never attended the classes and cleared the exam nor paid the complete fees.	For final arguments	



S.No.	Title	Court/Forum	Claim and Amount	Defence	<b>Current Status</b>	Status as on date
13	NultT vs. Jitesh Malviya	State Commission, Jodhpur	Original Complaint allowed. The Complainant alleged that NIIT Centre at Jodhpur, run by the then Licensee, did not provided the Complainant with PP (Professional Practice) and his GNIIT Course was not complated. The Complainant sought refund of fee dong with damages. The District Forum allowed the complaint and ordered NIIT and the Licensee to pay Rs. 4,34,000/- to the Complainant.	The Company has filed appeal before the State Commission and challenged the order on the ground that despite providing the Complainant with ample PP opportunities, he failed to appear for the interviews.	Order reserved.	Decided in favour of the Company
14	Pooja Borse Vs. NIIT Vashi	State Commission Mumbai	The Complainant alleged deficiency of service the NIIT Course she took admission in, was not completed and therefore she faced unnecessary harassment. Amount claimed for refund of fee and compensation is Rs 2,25,000/ The District Consumer Forum dismissed her complaint.	The defence is that the course was completed on time and all other learners in her batch were duly certified too. The Complainant was irregular in attending the classes. The Company even accommodated the Complainant by scheduling the classes as per her liking of time and days.	For arguments.	
75	Divya S Lokesh Vs. NIIT	District Consumer Forum, Mysore, Karnataka	The Complainant took The admission at NIIT Mysore failed to Centre, run by the then examinatio Licensee. Deficiency of the Complainent not able to the Centre's lic Complainant not able to and the Complainent not able to and the Contake up online examination not be proting the enrolled in. Amount he enrolled in. Amount claimed is Rs. 1,21,240/.	app ainar ainar ompl video	Complainant The Licensee could not ear for the be served and therefore cheduled for they have been ordered to it. Later, the be served through paper got expired publication. almant could it he second ake exam.	





S.No.	Title	Court/Forum	Claim and Amount	Defence	Current Status	Status as on date
16	Kiran S Vs. NIIT	District Consumer Forum, Mysore, Karnataka	The Complainant took admission at NIIT Mysore Centre, run by the then Licensee. Deficiency of services alleged due to the Complainant not able to take up online examination in the NIIT Course that he enrolled in. Amount claimed is Rs. 1,21,240/.	The Complainant failed to appear for the examinations scheduled for the Complainant. Later, the Centre's license got expired and the Complainant could not be provided the second opportunity to take exam.	The Licensee could not be served and therefore they have been ordered to be served through paper publication.	
17	Kartik Mittal Vs. NIIT	District Consumer Forum, Chandigarh	The Complainant took admission in BFSI Course offered in alliance with ICICI Bank. He is seeking refund of the fee as also compensation @ Rs. 1,52,000/-	Complainant is not entitled to refund after attending the classes and receiving the Courseware.	For final arguments	Disposed against us. Making payment of awarded sum of Rs. 32,000/-
18	NIIT Vs. Yumleban Bonney	State Commission, Guwahati	In the original complaint the Complainant stated that there was a delay in examination and courseware was not received by him. Amount claimed was Rs. 18,00,000. However, the District Consumer forum awarded a sum of Rs 4,31,706/-	In the appeal NIIT has stated that the Complainant was a fee defaulter and also the fee receipts attached in the original complaint are forged and fabricated. Therefore, the award of the District Forum is not maintainable.	For further hearing	
19	Deepak Kumar Vs. NIIT	District Forum Chandigarh, UT	The Complainant has alleged that the internship provided to him was not commensurate with the training and also, he was put on internship away from his hometown.	The condition of contract clearly points out that the Complainant can be provided internship anywhere in India.	For filing of rejoinder	
20	Robin Chabbra Vs NIIT	District Consumer Forum Rohtak, Haryana	This is an execution application. The order of the District Consumer Forum is Rs. 51,297/- plus interest.	NIIT was not arrayed as a party in the complaint and therefore any attempt to enforce the execution against NIIT is not maintainable.	For appearance	
21	Mahesh M Vs. NIIT	District Consumer Forum Palakkad, Kerala	The Complainant was enrolled by a Licensee Centre. Original Complaint allowed. A sum of Rs. 1,37,000/- awarded.	NIIT has already paid the amount awarded by the District Forum.	For closure.	

Status as on date			
<b>Current Status</b>	For final arguments.		
Defence	Kuvempu University enrolled the student in the course and after completion thereof the University was to certify him. NIIT had only provided its infrastructure to the said university for using the same as their Study Centre. Any allegation of non-recognition of certificate by the said university is to be answered by the said university. State by the said university. State commission has stayed the execution.	The NIIT Gwalior Centre was abruptly closed down by the then Licensee. Immediately, another licensee was introduced at Gwalior and all learners including the Complainant were notified by the Company to continue their Courses at the new Centre. However, the Complainant did not avail the option to continue her course at the new Centre.	The NIIT Gwalior Centre was abruptly closed down by the then Licensee. Immediately, another licensee was introduced at Gwalior and all learners including the Complainant were notified to by the Courses at the new Centre. However, the Complainant did not avail the option to continue her
Claim and Amount	The Complainant alleges deficiency of service on account of non-recognition of B.Sc. (IT) Certificate by Kuvempu University. Amount claimed is Rs. 3,57,000/	The Complainant who was enrolled at NIIT Gwalior Centre has alleged delay in delivery of the Course in which she enrolled. Hence, she is claiming refund and compensation @ Rs. 1,50,000/	The Complainant who was enrolled at NIIT Gwalior Centre has alleged delay in delivery of the Course in which she enrolled. Hence the Complainant is claiming refund and compensation @ Rs. 1,50,000/
Court/Forum	State Commission, West Bengal	State Commission, Madhya Pradesh	State Commission, Madhya Pradesh
Title	NIIT Vs. Shantanu Kumar Kaibarta	NIIIT Vs. Sashi Rathore & Anr	NIIT Vs. Hemant Bhardwaj & Anr
S.No.	22	23	24



S.No.	Title	Court/Forum	Claim and Amount	Defence	Current Status	Status as on date
25	Namdev Shivaji Sapte Vs. Director NIIT Limited	District Consumer Forum Latur, Maharashtra	The Complainant took admission in NIIT Course. After taking admission and commencement of his batch, he did not want to pursue the Course and wants refund. Claimed for refund of fee and compensation @ 55,000/-	As per terms of admission, any refund of the fee is possible only before the batch of learner commences. On the other hand, the request for refund was made by the Complainant, long after commencement of the batch.	For filing of rejoinder.	
26	Jaswinder Singh Vs. Tawi Computers	District Consumer Forum Jammu, J&K	The allegation in the Complaint is that the quality and standard of teaching at NIIT Centre of the Licensee was of substandard. Hence deficiency of service. The amount claimed for refund and compensation is Rs. 1,00,000/	The teaching faculty were duly certified and having sufficient experience. None of the learners of the batch in which the Complainant was enrolled, complained of any such problem.	For final arguments.	
27	Anoop Purohit Vs Translease & NIIT	District Consumer Forum Gurgaon	Car leasing under the company scheme. The Complainant, an exemployee of NIIT who availed Car, is seeking transfer of ownership while disputing the foreclosure amount.	M/s Translease, the leasing company is the owner of the Car availed by the Complainant and the ownership is to be transferred by the said company. The prayers in the complaint cannot be enforced against the Company.	For filing of Reply.	
28	Kush Prakash Srivastava Vs NIIT	District Consumer Forum Gautam Budh Nagar	Seeking refund of Fee 15 days after commencement of training of his Batch	As per terms of admission, any refund of the fee is possible only before the batch of learner commences. On the other hand, the request for refund was made by the Complainant, long after commencement of the batch.	For appearance	Rew Case



Status as on date		
Current Status	For further proceedings.	The matter is pending for adjudication.
Defence	The scooter was provided to an employee under the then vehicle scheme who opted to purchase the vehicle at the time she left the Company. Therefore, the scooter in question was not under the Company's possession when the crime is alleged to have been committed.	
Claim and Amount	A Suo Moto FIR was registered by Excise Sub- Inspector, Ashok Nagar Range, Bengaluru against one D. D. Manju, S/o. Eregowda and the Manager, Commercial of the Company under the provisions of the Excise Act 1965. The allegation is that a scoroter owned by the Company was found to be carrying illicit liquor.	An FIR was filed against Mukesh Bansal, the then Licensee and Rajendra Singh Pawar, the Chairman of NIIT Limited by an ex- student of the then NIIT Jalori Gate Centre, Jodhpur which was run by the then Licensee. The allegation was that the complainant was not provided Professional Practice under GNIIT course. Final Report was filed in 2015 by the police inter- alia for the reasons that the dispute was founded on civil contract. The same was accepted by the dispute was founded on civil contract. The same was accepted by the Anallenged the Final Report before the ASJ which ordered that the learned MM should that the learned the Final Report before the ASJ which ordered that the learned the records of the value issuing the notice, case.
Court/Forum	the Metropolitan Magistrate at Mayo Hall, Bengaluru	Rajasthan High Court at Jodhpur
Title	Excise Case against the Manager, Commercial, NIIT Limited	Mukesh Bansal & Rajendra Singh Pawar Vs. State of Rajasthan
S.No.	29	0c



S.No.	Title	Court/Forum	Claim and Amount	Defence	<b>Current Status</b>	Status as on date
31	FIR filed by Major Pankaj Rai	Cyber Crime Police Station, Rachkonda, Telangana	This FIR has been filed by an ex Licensee of the Company at Hyderabad under Section 66 and 43 of Information Technology Act against the Promolers and CEO of NIIT Limited after the previous two were closed by the Police. The allegation is that the Company has hacked the student data which the ex Licensee was feeding into the Company's own computer network in terms of the License Agreement. The police has not issued any summons to the Company or promoters/CEO to join the investigation.			
37	SFIO VS. M/s SHARK COMMUNI- CATION PVT. ITD. & Ors.	ACMM, Special Acts, Tis Hazari, Delhi	Serious Fraud Investigation Office, Ministry of Corporate Affairs, Government of India ("SFIO") had filed a complaint with the Additional Chief Metropolitan Magistrate, Special Acts, Tis Hazari Court against certain persons and entities, for alleged violations of the companies Act, 1956 and the Indian Penal Code, 1860. The ACMM has taken cognizance of the complaint and issued summons to all the accused and additionally also to the Company.	The summoning order has been filed without jurisdiction. Accordingly, the Company has filed Revision Petition against the summoning order.	SFIO is to supply the complete set of complaint. The Revision Petition is pending for arguments.	The Revision Petition is pending for final order.



S.No.	Title	Court/Forum	Claim and Amount	Defence	<b>Current Status</b>	Status as on date
	ROC Vs. Coforge Smartserve Limited	ACMM, Special Acts, Tis Hazari, Delhi	This complaint relates to Financial Year 2016-17 when the Company i.e., M/s. Coforge Smartserve Limited, formerly known as M/s NIIT Smartserve Limited, was required to get a Secretarial Audit conducted as per the provisions of the Section 204 of the Companies Act, 2013. One of the Promoters of the provisions, who was non- executive director of the said company, who was non- executive director of the said company the relevant point in time, has also been made accused in the Complaint.	It is also admitted that secretarial audit was conducted during the period, the complaint was filed by ROC because inadvertently the report of secretarial audit. For all other accused, the said company has already applied and paid the compounding charges. The Revision has been filed for quashing the summoning order ritter alla on the ground that non-executive director of a company cannot be summoned for the offence.	The Revision Petition is pending for orders.	
	Future Generali Insurance Vs. NIIT Ltd	Saket Courts, New Delhi	Case pertains to fire that took place at the then NIIT Connaught Place Centre located at Hamilton House, Connaught Place, New Delhi. This case has been field by the Insurer of occupant of another premise which got affected due to fire to recover the claim on account of damage and compensation. Amount claimed is 13,60,08,001/.	The fire was caused by the 'short circuit' which is beyond control of anyone. Even otherwise, the NIIT Centre was insured by its insurer, which has taken control of the litigation.	For evidence.	
	UGC Vs. Punal Kumar Das & Others	Supreme Court of India	This SLP has been filed by the UGC against Order of Guwahafi HC which held that BSC IT program offered by Kuvempu University in distance mode till August 2012 was valid. The Company is named because NIIT Centre was used by the said University as its Study Centre.	UGC was not the regulator of distance education at the relevant point in time.	Pending for hearing.	



S.No.	Title	Court/Forum	Claim and Amount	Defence	<b>Current Status</b>	Status as on date
36	Mrs. D Sumithra & Ors Vs. R J Thaymana- samy & Ors.	Chennai Civil Court	This is a civil suit filed by the landlord of the ex-licensee in respect of premise for recovery of rent and possession of the premise from which the latter was running his center. The suit has been filed against the ex-licensee as also against the Company. The amount claimed is 39,51,600/	There is no privity of contract between the Company and the landlord so as to have any cause of action against the Company to file civil suit against it.	For argument on application.	
37	M/s Frenchisee Leasing & Finance (P) Ltd. Vs. NIIT Limited	Arbitration	This arbitration proceeding was initiated by an ex licensee Mumbai. The License Agreement executed with him was terminated by efflux of time. However, he has claimed for loss of business due to non- renewal and amount spent in buying the courseware apart from other sundry claims amounting to Rs. 1,00,73,664/	The Claim not maintainable in view of the agreement between the parties. NIIT has filed its Counter Claim to the tune of Rs. 10,77,794/	Adjourned to facilitate the Claimant take certain steps.	
38	Pankaj Rai Vs. NIIT	Arbitration	This arbitration proceeding has been initiated by an ex- licensee of the Company from Hyderabad. The arbitrator was appointed by Delhi High Court pursuant to an application under Section 11 of the Arbitration & Conciliation Act.	The arbitration proceeding has been initiated by the exclicensee even after he has fully and finally settled all his claims. Accordingly, NIIT took the objection that there was no cause of action for the Claimant to invoke arbitration. The Delhi High Court, while appointing the arbitrator, has observed that the question of said cause of action shall be decided by the learned arbitrator.	Pending for filing of Statement of Claim.	



S.No.	Title	Court/Forum	Claim and Amount	Defence	Current Status	Status as on date
39	Major Pankaj Rai Vs NIIT Limited	Competition Commission of India (CCI)	This is the second complaint field by an ex-licensee of the Company from Hyderabad alleging that NIIT has violated the Competition Act.	The complainent had filed a complaint before CCI in 2017 making substantially the same allegations which were rejected by the CCI. The said rejection was mainteined throughout in appeal by NCLAT and in second appeal by the Hon'ble Supreme Court of India. Therefore, the second complaint is hit by the principles of res judicata.	Order reserved.	Dismissed in Favour of the Company
40	Prabir Kumar Das Vs. NIIT Limited & Others	CIVIL JUDGE NO.2 KAMPRUP (M) AT GUWAHATI	The plaintiff is an ex service provider of the Company under the relevant agreement. He has filed the recovery suit against the Company inter alla praying for a decree for payment of INR 18,67,0544- as also for payment way of refund of Rs. 2,80,900/	The Plaintiff has failed to discharge his obligations under the agreement between the parties to claim any sum. The Company has filed application under Section 8 of Arbitration & conciliation Act for dismissing the Suit and referring the parties to arbitration.	For service of other defendants.	
41	Siddharth Ramkrishna Noyak Vs. NIIT Limited	Civil Judge, Gurgaon	This is a civil suit filed by an ex service provider of the Company who was engaged for delivering training to the learners. The plaintiff has prayed for recovery of outstanding fee as also the damages @ Rs. 1,50,000/.	Time barred suit. Plaintiff was found committing misconduct.	For further proceedings.	
42	Avdesh Prasad Vs NIIT Limited & Peregrine	Labour Court, Gurgaon	Labour Case filed against the security service provider of the Company. The Workman claims himself to be an employee of Peregrine who was deployed at the Company's office. The Workman is seeking reinstatement with back wages against Peregrine as employer and the Company as the principal employer.	The security service provider is a separate establishment and the personnel employed by it work under its complete supervision and control. Therefore, the Company was not the principal employer of the Workman.	For evidence.	



S.No.	Title	Court/Forum	Claim and Amount	Defence	Current Status	Status as on date
1	Ramya G Vs. NIIT Limited & Others	City Civil Court, Madras	This is a civil suit filed by a student of NIIT Centre at Chennai. She took admission in GNIIT Course. The Plaintiff has prayed for injunction against the Company for issuing either certificate of GNIIT Course or refund the course fee @ Rs. 2,65,566/- apart from damages @ Rs. 1,00,000/-	This is a civil suif filed by The Plaintiff has failed to a student of NIIT Centre clear the examinations at Chennal. She took despite she was provided admission in GNIIT Course. five opportunities to do the The Plaintiff has proved same. Hence, the Company for injunction against the connot issue certificate or Company for issuing either refund the fee to the Plaintiff certificate of GNIIT Course @ Rs. 2,65,566/- apart from damages @ Rs. 1,00,000/	For filing of Written Statement.	
	Vs EPFO & Vs EPFO & Another	Karnataka High Court at Dharwad	The Company has filed a writ petition challenging an order dated of the Regional Provident Fund Commissioner (RPFC) Ballary whereby he held that the dues assessed under Section 7-A of the EPF & Misc. Provisions Act, againstan ex Licensee of the Company was recoverable from the Company. The grounds on which the aforesaid Order has been challenged are inter alia the fact that the Company was not party to the assessment proceeding and that the ex- franchisee was a separate establishment having their own PF Code.		There is stay of the Order and the writ petition is pending.	



EFF-O, Delni has no territorial jurisdiction over the subject matter stituaried in the state of
The Company has filed a civil Karnataka. The Company has filed a civil suit wherein it has proyed that the Letter whereby Metropolitan Regional Development Authority ordered the Company to demolish certain portion of its property located at the Bandra Kurla Complex, Mumbai, be declared null and void. The Court granted the stay of operation of the aforesaid order and the suit is pending for adjudication. However, vide Order dated 06:04.2022, the Order and the suit is pending for adjudication. However, vide Order and the High Court at Mumbai and got the Interim



S.No.	Title	Court/Forum	Claim and Amount	Defence	<b>Current Status</b>	Status as on date
47	Vishad Kumar Pandey Vs. NIIT Yuva Jyoti Limited	Labour Court, Gorakhpur, UP	The Claimant was an employee of NIIT Yuva Jyoti Limited (now the lifability taken over by the Company). He has filed the case for reinstatement and back wages.	The Claimant was an The Claimant was a teacher employee of NIIT Yuva and therefore he cannot yoti Limited (now the claim to be a Workman so iability taken over by the as to invoke the provisions of Company). He has filed the Industrial Disputes Act and case for reinstatement and approach the Labour Court.	For further proceedings.	
48	Shivraj Bairwa & Ors Vs. State of Rajasthan & Ors	Rajasthan High Court, Jaipur	Writ petition filed against the Company has com the Govt of Rajasthan and the Company to allow the Petitioners Rajasthan. It is for the continue working as school in Rajasthan.	petition filed against The Company has completed Govt of Rajasthan and handed over the project the Company to long time back to the Govt of the Petitioners Rajasthan. It is for the Govt nue working as school of Rajasthan to consider the dinators in the schools case of the Petitioners.	Pending.	
49	NIIT Limited Vs. The State of Rajasthan & Another	Rajasthan High Court, Jaipur	The Company has filed a writ petition challenging demand of Rs. 1,81,82,324/- made upon the Company to pay as the deficient sum payable towards the lease consideration of the land allotted to the Company by the Govt of Rejasthan. The grounds upon which the aforesaid notices are challenged that are that the aforesaid demand is contrary to the provisions of Cunditions for (Allotment of Unoccupied Govt. Agricultural Lands for the Construction of Schools, Colleges, Dispensaries, Dharmshala and Other Buildings of Public Utility) 1963.		The Stay of demand was granted by the Court. The case is pending for adjudication.	



S.No.	Title	Court/Forum	Claim and Amount	Defence	Current Status	Status as on date
20	NIIT Limited Vs Deputy Commissioner (CT), Hyderabad & Ors.	Supreme Court of India	Demand of Works Contract Tax on transfer of goods for Assessment Years 2002-03, 2003-04 & 2004-05. Four SIPs were filed against the order of Telangana High Court; Amount claimed -INR 31.32 Mn	The very definition of Works Contract under AP GST Act requires that during the has to be transfer of ownership in goods. However, in the said case there is no transfer of goods while executing the contract. The goods have been transferred after completion of the contract and hence does not fall within the definition of Works Contract.	For arguments	Company has opted for One Time Settlement Scheme (OTS) with the Government of Telangana. The company has also received the tetter of Acceptance from Government of Telangana for settlement of the ittigation and has deposited the requisite amount. The company has deposited the memos before the memos before the Mex Court.
۵	NIIT Limited Vs State of Andhra Pradesh	Telangana VAT Tribunal, Hyderabad	Demand against utilization of C. Form for procurement of goods for self-consumption for Assessment Years 06/2005 to 11/2011; Amount claimed- INR-44.57 Mn	Department contended that C-forms cannot be used for self-consumption, therefore utilization of C-Forms is not permissible for aforesaid transactions. The demand is not sustainable as the ownership of the goods has been transferred after completion of the contract.	For arguments.	Company has opted for One Time Settement Scheme (OTS) with the Government of Telangana. The company has also received the letter of Acceptance from Government of Telangana for settlement of the litigation and has deposited the requisite amount. The company had filed withdrawal memo before the VAT filed withdrawal has pased the Order for withdrawal of appeal pursuant to OTS.



S.No.	Title	Court/Forum	Claim and Amount	Defence	<b>Current Status</b>	Status as on date
52	NIIT Limited Vs Deputy Commission- er of Income Tax, Central Circle-20, New Delhi	CIT(Appeals)-XXVII, New Delhi	Demand for alleged claim of Deduction of Finance Lease & value considered for computation of Long Term Capital Gains for Assessment Year 2009-10 Claim Amount: - INR 3.09 Mn	The matter related to deduction of finance lease has already been decided in the favour of the company by the ITAT Delhi, therefore demand levied will not survive. -Similar the demand on account of Long Term Capital Gains will not survive as there are plethora of judgments on similar issues by various appellate authorities	For arguments.	The matter has been decided in favour of the Company
23	NIIT Limited Vs Deputy Commission- er of Income Tax, Central Circle-16, New Delhi	CIT(Appeals)-44, New Delhi	Demand raised on account of denial of deduction U/s 10B of the Income Tax Act, Finance Lease expenses and addition on account of Transfer Pricing mark up for Assessment Year 2010-11 Claim amount: - INR 20.38 Min	The eligibility of Company to claim deduction under section 10B has been decided in favour of the company in the previous assessment years by Learned CIT(A)-Delhi/ITAT- Delhi /Delhi High Court; The eligibility of claim of Finance Lease Expenses has been decided in favour of the Company by Hon'ble ITAT for AY 2009-10, AY 2012-13 and AY 2014-15 Further in case of TP additions, the comparable selected by the TPO are of functionally dissimilar companies and the mark up selected by the TPO are already been rejected in multiple cases by the Appellate authorities	Adjourned Sine Die	



Status as on date						
<b>Current Status</b>	Adjourned Sine Die				Adjourned Sine Die	
Defence	The eligibility of Company to claim deduction under section 10B has been decided in favour of the company in the previous assessment years by Learned CIT(A)-Delhi/ TAT- Delhi /Delhi High Court; The eligibility of claim of	Expenses   in favour by Hon' 2009-10, AY 2014	Further in case of TP additions, the comparable selected by the TPO are of functionally dissimilar companies and the mark up selected by TPO have altered by TPO have authorities by the Appellate authorities	Further in case of Corporate Guarantee Charge, the recovery done by the company has already been upheld by various Appellate authorities in similar cases	The eligibility of claim of Finance Lease Expenses has been decided in favour of the Company by Hon'ble ITAT for AY 2009-10, AY 2012-13 and AY 2014-15	Further in case of Corporate Guarantee Charge, the recovery done by the company has already been upheld by various Appellate authorities in similar rease.
Claim and Amount	and raised on account tenial of deduction u/s , Finance lease expenses addition on account of isfer Pricing markup & porate Guarantee for essment Year 2011-12 m amount: - INR 53.46	Ч			Demand raised on account of denial of deduction for Finance Lease expenses and addition on account of Transfer Pricing -Corporate Guarantee for Assessment Year 2013-14	Claim amount: - INR 4.8 Mn
Court/Forum	CIT(Appeals)-44, New Delhi				CIT(Appeals)44, New Delhi	
Title	NIIIT Limited Vs Deputy Commissioner of Income Tax, Central Circle-20, New Delhi				NIIT Limited Vs Assistant Commissioner of Income Tax, Central Circle-20, New Delhi	
S.No.	54				55	



S.No.	Title	Court/Forum	Claim and Amount	Defence	Current Status	Status as on date
56	Assistant Commissioner of Income Tax, Circle 2 Vs NIIT Online Learning Limited	ITAT Delhi	Demand raised on account of disallowance of Depreciation on Import of Software for Assessment Year 2002-03 to 2004-05 Claim amount: - NIL	The disallowance is likely to be deleted as: - a) The assessment was concluded u's 153A without having the jurisdictional validity due to absence of search warrant b) The claim has already been allowed by CTT(A) c) The hearing at ITAT has also been concluded	Order Reserved	Order passed by ITAT Delhi dismissing the appeal of Revenue
57	NIIT Online Learning Limited Vs Asstt. Commissioner of Income Tax, Circle 13 (1), New Delhi	CIT(A). Delhi	Demand raised on account of disallowance of certain expenses for Assessment Year 2001-02 Claim amount: - NIL	The additions are not sustainable as there are settled judicial precedence which permit such claim of expenses	For arguments.	
58	NIIIT Ird Vs Assistant Commissioner of Income Tax Central Circle 8, New Delhi	ITAT Delhi	Disallowance on Account of Import of Software and Interest Free Loan to subsidiary. Demand- NIL	The additions are not sustainable as the additions have already been deleted by the Learned CIT(A)	For arguments.	
59	NIIT Ird Vs Commissioner of Income Tax (Central-II) New Delhi	High Court	No Tax Demand Ascertained at this stage Assessment Yeor 1999-00	The Company had received Show Cause Notices under section 263 of the Income Tax Act, 1961, issued by the CIT for the Assessment years 1999-00 to 2005-06, who later issued Orders directing the Assessing Officer for re-assessment on certain items. The orders passed by the CIT u/s 263 for AY 1999- 00 to AY 1999-00 of the AY 1999-00 ince passed order for AY 1999-00 where the Income Tax Appellater Tribunal ('the Tribunal'). The Tribunal has since passed order for AY 1999-00 wherein the Tribunal has decided the issue of assumption of jurisdiction agains the Company and on merits. The Company has filed an appeal before the Hon'ble High Court of Delhi against the against the addresid order of the Tribunal which is pending for disposal. At this stage there is no ascertained/quantified demands.	For arguments.	



S.No.	Title	Court/Forum	Claim and Amount	Defence	Current Status	Status as on date
60	NIIT Itd Vs Commission- er of Income Tax (Cen- tral-II) New Delhi	ITAT Delhi	No Tax Demand Ascertained at this stage Assessment Year: - 2000- 01 to 2005-06		For arguments.	
61	NIIT Limited Vs Commis- sioner, CGST Delhi East	CESTAT New Delhi Rejection of Serv by H Demand-	of ice Tc NIL	Refund Since services rendered Tax paid under Service Tax Regime company were deficient in nature and company had raised credit notes to the customers, Service Tax paid under the Act is ought to be refunded	For arguments.	
62	Principal Commission- er of Income Tax, New Delhi Vs NIIT Limited	High Court of Delhi	Demand raised on account of denial of deduction u/S 108 of the Income Tax Act, Assessment Year 2006-07 Claim amount: - INR 41.60 Mn (disullowance), INR 93.3 Mn (Tax Demand including Interest)	Demand raised on account The eligibility of Company of denial of deduction u/S to claim deduction under 10B of the Income Tax Act, section 10B has been Assessment Year 2006-07 decided in favour of the company by Learned CIT(A)-Claim amount: - INR 41.60 Delhi/ITAT-Delhi in AY 2006-093.3 Mn (discllowance), INR 07, 2007-08 & AY 2008-09 93.3 Mn (tax Demand and Delhi High Court in AY including Interest)	For Arguments	
63	Principal Commission- er of Income Tax, New Delhi Vs NIIT Limited	High Court of Delhi	Demand raised on account of denial of deduction u/S 10B of the Income Tax Act, Assessment Year 2007-08 Claim amount: INR 250.13 Mn (disallowance), INR 85.52 Mn	Demand raised on account The eligibility of Company of denial of deduction u/S to claim deduction under 10B of the Income Tax Act, section 10B has been Assessment Year 2007-08 decided in favour of the company by Learned CIT(A)- Claim amount: · INR Delhi/ITAT-Delhi in AY 2006-09 INR 85.52 Mn 2008-09.	For Arguments	





THIS IS AN ABRIDGED PROSPECTUS WHICH IS BEING ISSUED IN COMPLIANCE WITH THE PROVISIONS OF SEBI CIRCULAR NO. SEBI/HO/CFD/SSEP/CIR/P/2022/14 DATED FEBRUARY 04, 2022 READ WITH MASTER CIRCULAR BEARING NUMBER SEBI/HO/CFD/DILI/CIR/P/2021/0000000665 DATED NOVEMBER 23, 2021 FOR THE COMPOSITE SCHEME OF ARRANGEMENT BETWEEN NIIT LIMITED ("NIIT"/ "THE TRANSFEROR COMPANY") AND NIIT LEARNING SYSTEMS LIMITED ("NILSL/ "THE COMPANY"/ "THE TRANSFEREE COMPANY") AND THEIR RESPECTIVE SHAREHOLDERS AND CREDITORS ("SCHEME"). THIS DOCUMENT SHOULD BE READ TOGETHER WITH THE SCHEME APPROVED BY THE BOARD OF DIRECTORS ON JANUARY 28, 2022. THE ABRIDGED PROSPECTUS DOES NOT PURPORT TO INCLUDE THE COMPLETE INFORMATION OF THE COMPANY INCLUDING ITS BUSINESS, OPERATIONS, ASSETS, AND LIABILITIES.

Nothing in this abridged prospectus constitutes an offer or an invitation by or on behalf of either the Company or NIIT to subscribe for or purchase any of the securities of the Company.

### THIS ABRIDGED PROSPECTUS CONTAINS 10 PAGES. PLEASE ENSURE THAT YOU HAVE RECEIVED ALL THE PAGES



NIIT Learning Systems Limited (Formerly MindChampion Learning Systems Limited) Corporate Identification Number: U72200HR2001PLC099478; Date of Incorporation: July 16, 2001

Regd. & Corp. Office: Plot No. 85 Sector 32, Institutional Area, Gurugram – 122001, Haryana, India Contact Person: Siddharth Nath, Company Secretary

**Tel. No.:** +91 124 429 3000; **Fax No.:** +91 124 429 3333

E-mail: info@niit.com

Website: www.niitnguru.com

NAME OF PROMOTERS OF THE NIIT LEARNING SYSTEMS LIMITED

As on the date of Abridged Prospectus, the Company is a wholly owned subsidiary of NIIT and NIIT is Promoter of the Company.

#### GENERAL RISK

Investments in equity and equity-related securities involve a degree of risk and investors should not invest any funds unless they can afford to take the risk of losing their investment. Investors are advised to read the risk factors carefully before taking any decision in relation to the scheme. For taking any decision, investors must rely on their own examination of the company and the scheme including the risk involved. Specific attention of the investors is invited to the section titled "Risk Factors" on pages 7-8 of this Abridged Prospectus.

#### MERCHANT BANKER

Name: Corporate Professionals Capital Private Limited Address: D-28, South Extn., Part-I, New Delhi – 110049 Ph. No.: +91-11-40622228/ +91-11-40622248/ +91-11-40622218 Fax. No.: 91-11-40622201

Email ID: manoj@indiacp.com/ ruchika.sharma@indiacp.com

SEBI Regn. No.: INM000011435

### STATUTORY AUDITORS OF THE COMPANY

Name: S. R. Batliboi & Associates, LLP, Chartered Accountants Address: 2<sup>nd</sup> & 3<sup>rd</sup> Floor, Golf View Corporate Tower B, Sector 42, Gurugram – 122002, Haryana, India

**Tel No.:** +91 124 681 6000; Fax **No.:** +91 124 464 4050

PROCEDURE

The Board of Directors ("Board") of the Company at their meeting held on January 28, 2022 approved a draft Composite Scheme of Arrangement under Section 230 to 232 and other applicable provisions, if any, of the Companies Act, 2013, ("the Act") including rules made thereunder, relevant provisions of the Income Tax Act, 1961 and any other applicable laws, rules, circulars and regulations (including in each case any amendment(s), statutory modification(s) or re-enactment(s) for the time being in force) between NIIT Limited, the holding company and NIIT Learning Systems Limited and their respective



shareholders/creditors and subject to necessary approvals. Words and expressions, used in capitalized form but not defined in this document, shall have the meaning ascribed to them in the Scheme.

Pursuant to the provisions of the Scheme, post receipt of approval of the Hon'ble National Company Law Tribunal, Chandigarh Bench ("NCLT") and upon filing the certified copies of the sanction order(s) of the NCLT approving the Scheme with the relevant Registrar of Companies, the Company shall issue and allot its Equity Shares to the shareholders of NIIT, as per the share entitlement ratios set out in the Scheme, as on the record date to be finalized by the Board of Directors of NIIT. No further steps or actions would be required to be undertaken by the shareholders of NIIT to be entitled to receive Equity Shares of the Company.

The Transferee Company shall be making an application for listing of shares issued pursuant to the Scheme. The Equity Shares are proposed to be listed on the National Stock Exchange of India Limited and the BSE Limited (Designated Stock Exchange) {collectively the "Stock Exchanges"} where shares of the Transferor Company are listed.

	DETAILS OF PROMOTERS OF NIIT LEARNING SYSTEMS LIMITED						
S.No.	Name	Individual/	Experience and Educational				
		Corporate	Qualification				
1.	NIIT Limited CIN - L74899DL1981PLC015865 PAN – AAACN0085D Listed: BSE Limited ("BSE") and National Stock Exchange of India Limited ("NSE").	Corporate	NIIT Limited is a leading global talent development corporation that is engaged in building skilled human capital and enhancing workforce talent worldwide. The Transferor Company which helped the nascent IT industry overcome its human resource challenges, today ranks among the world's leading training companies. With a footprint in over 30 countries, the Transferor Company offers training and development solutions to enterprises and individuals through its two businesses – Corporate Learning Group and Skills & Careers Group.				

	BUSINESS OVERVIEW AND STRATEGY							
Company Overview:NIIT Learning Systems Limited ("Transferee Company") incorporated as a public company under the Companies Act, 1950 July 16, 2001, under the name of Minimally Invasive Educa Company Limited. The name of the Transferee Company was char to Hole-In-The-Wall Education Limited vide fresh certificate incorporation dated February 7, 2003, issued by the Registrat Companies, National Capital Territory of Delhi and Haryana. The n of the Transferee Company was charged to MindChampion Learn Systems Limited vide fresh certificate of incorporation dated June 2015 issued by Registrar of Companies, National Capital Territor Delhi and Haryana. Further, the name of the Transferee Company changed to its present name i.e., NIIT Learning Systems Limited fresh certificate at Plot No. 85, Sector-32, Institutional Area, Gurug 122001 (Haryana). The email address of the Transferee Compan info@niit.com and website is www.niitmguru.com .								
Product/Service Offering:	The Company is engaged in providing managed training solutions which predominantly include technology-based solutions for learning and education management to improve efficiency and effectiveness to customers in the education sector in India and international markets. The Company also offers a comprehensive suite of solutions including content, learning delivery, assessments and technology for students and teachers, as well as solutions for learning administration and management. The business volume has been impacted over the last few							



	years due to the impact of the pandemic. The Company rationalized
	operations and costs to counter this impact. The company expects to
	leverage its expertise and resources for the growth of the Corporate
	Learning business post the Scheme.
Revenue	The Company's revenue is classified under single segment i.e.,
Segmentation by	Education & Training Services
product/service	
offering:	
<b>Geographies Served:</b>	India and select international geographies
<b>Revenue segmentation</b>	India contributed 94% percent of revenue in FY22. Balance revenue was
by geographies:	from international markets.
Key Performance	Revenue for FY22 was Rs. 91 million. The Company serviced about 900
Indicators:	customers/institutions contracts during the said financial year.
Client Profile or	Existing customers are K-12 educational institutions across India and
Industries served:	select international markets
Revenue	Top 5 customers contributed 52% percent of the revenue (including
Segmentation in terms	revenue from NIIT) in FY22. Top 10 customers contributed 60% of the
of top 5/10 client	revenue (including revenue from NIIT).
Intellectual Property,	Over the years, the Company has invested in content and software
if any:	solutions for providing managed learning solutions to the education
	sector. The content solutions are provided under the nGuru and eGuru
	brand names. The Company uses both owned and licensed Intellectual
	Property rights in the conduct of its business.
Market Share:	Not Applicable
Manufacturing Plant,	Not Applicable
if any:	
Employee Strength:	Currently the Company has 53 employees. Post effectiveness of the
	Scheme, certain employees shall be transferred by NIIT pursuant to the
	Scheme.

	BOA	RD OF DIRECT	ORS OF NIIT LEARNING SYSTEMS	S LIMITED
Sr. No.	Name	Designation (Independent/ Whole-time/ Executive/ Nominee)	Experience & Educational Qualification	
1.	Mr. Parappil Rajendran	Chairman (Non- Executive)	Mr. Parappil Rajendran is a member of the core team of NIIT Group that developed and brought the organization to its present position of global standing, since its inception in 1981. He received his degree in Electrical Engineering at Indian Institute of Technology Delhi, India in 1974 and joined KELTRON, a nascent electronic products company set up by Govt. of Kerala, where he worked for eight years. During this period he was involved in marketing, product management and sales of electronic industrial products. Later he moved into the domain of electronic automation and control of power stations. He also serves on the Board of Management of the not-for-profit NIIT University set up in Neemrana,	<ul> <li>Indian Companies:</li> <li>NIIT Limited</li> <li>RPS Consulting Private Limited</li> <li>NIIT Institute of Finance Banking and Insurance Training Limited</li> <li>Pace Education and Financial Services Private Limited (formerly known as Pace Education Private Limited)</li> <li>IT Infrastructure Development Corporation Private Limited</li> <li>NIIT Network Services Limited</li> </ul>



			Rajasthan with the vision of creating the University of the Future built on the foundation of Industry-linked, Technology-based, Research-driven and Seamless learning. He is also actively engaged with NIIT Foundation, which addresses the skilling and employability needs of youth from the underprivileged segments of the society. He has been associated with the apex industry association, Confederation of Indian Industry (CII) for over a decade. In 2021, he was awarded the IIT Delhi Alumni Award for Outstanding Contribution to National Development for Corporate Excellence.	<ul> <li>NIIT Education Services</li> <li>NIIT Institute of Process Excellence Limited (under liquidation w.e.f. Feb 19, 2020)</li> <li>Foreign Companies: Nil</li> </ul>
2.	Mr. Vijay Kumar Thadani	Non- Executive Director	Vijay Kumar Thadani as the co- founder of NIIT Group, he has built an organization that is recognized for its visionary role in bringing the benefits of Information Technology, both as a professional skill and as a learning tool, to the masses. Vijay has led the Group's globalization efforts since 1991, taking the NIIT flag to over 30 countries and has been actively engaged with many Industry Associations. He served as President of the Indian IT industry association, MAIT and as the Chairman of CII Northern Region. He has also served as the Chairman of the National Accreditation Board for Education and Training (NABET), under the aegis of the Quality Council of India and as the Chairman of Board of Governors of Indian Institute of Information Technology (IIIT), Allahabad. Vijay is the co-founder of the not-for- profit NIIT University, established in 2009 with a vision of being the role model of learning, research, innovation and sustainability for the Knowledge Society. He is currently serving as the Chairman of All India Board of Technician Education constituted by AICTE since January 2020, and also serves on the Governing Council of All India Management Association (AIMA). He is also an Independent Director on the Board of Triveni Turbine Limited. Till recently, he served on the Board of Governors of Indian Institute of Technology (IIT), Delhi and as the Chairman of the Board of Governors of MN National Institute of Technology, Allahabad and	<ul> <li>Indian Companies:</li> <li>NIIT Limited</li> <li>RPS Consulting Private Limited</li> <li>NIIT Institute of Finance Banking and Insurance Training Limited</li> <li>Triveni Turbines Limited</li> <li>Global Solutions Private Limited</li> <li>NIIT Institute of Process Excellence Limited (under liquidation w.e.f. Feb 19, 2020)</li> <li>Foreign Companies:</li> <li>NIIT (USA) Inc. USA</li> <li>NIIT Limited (U.K.)</li> <li>NIIT Limited (U.K.)</li> <li>NIIT Learning Solutions (Canada) Limited</li> <li>Stackroute Learning Inc. USA</li> <li>Eagle Training, Spain S.L.U.</li> </ul>



3.	Mr. Sapnesh Kumar Lalla	Non- Executive Director	Chairman of CII's National Committee on Higher Education. A 'Distinguished Alumnus' of the premier Indian Institute of Technology, Delhi, he was honored with the position of 'Economic Consultant' to Chongqing, World's largest city in the People's Republic of China. Mr. Sapnesh Lalla had joined NIIT Group in 1992 and deputed to subsidiary, NIIT USA Inc. in 1996, followed by induction on the subsidiary's board in 2010. He led critical initiatives for the expansion of the company in North America and Europe including significant acquisitions like Cognitive Arts and Element K. Under his leadership, NIIT has grown to become a leading global learning outsourcing solutions provider with its Managed Training Services offering. He served in NIIT India and USA for over 29 years. He started his career as a Project Lead in the Learning Content Development team in 1992. Over time, he has held various management and leadership roles in product management, customer support, channel development, sales, and support functions. Under his able guidance, the Company has earned many awards and accolades from customers and industry. Details provided for recent awards and acknowledgments in Annual Report. He has also featured in number of panel discussions at business TV channels, industry	Indian Companies: • NIIT Limited • RPS Consulting Private Limited • NIIT Institute of Finance Banking and Insurance Training Limited • NIIT Institute of Process Excellence Limited (under liquidation w.e.f. Feb 19, 2020) Foreign Companies: • NIIT (USA) Inc. USA • NIIT Limited (U.K.) • NIIT Limited (U.K.) • NIIT Learning Solutions (Canada) Limited • NIIT China (Shanghai) Limited • Stackroute Learning Inc. USA • Eagle Training, Spain S.L.U.
4.	Ms. Mita Brahma	Non- Executive Director	seminars, magazines etc. Mita Brahma has more than thirty years of rich experience in the consulting, software, banking, and education sectors. Her experience spans strategy, business planning, business operations management, process improvements and human resource management in organizations like the State Bank of India, Nucleus Software, Grow Talent and The Shri Ram group. She currently leads the HR function at NIIT. As a part of her first job with the State Bank of India, Mita has looked after operations in different areas of retail, corporate and institutional banking. As a leader in the HR function, she has led	<ul> <li>Spain S.L.U.</li> <li>Indian Companies:</li> <li>Bizmentor Consultancy Services Private Limited</li> <li>Intelligent Information Systems Private Limited</li> <li>Foreign Companies: Nil</li> </ul>



<u> </u>		
	large projects in organizational	
	transformation, leadership assessment	
	and development, alignment to vision	
	and values, goal setting and	
	deployment, HR automation; process	
	initiatives for CMM and Six Sigma;	
	and innovative knowledge	
	management processes apart from all	
	operational HR process areas.	
	Mita has straddled the world of	
	industry, academia as well as	
	consulting in her professional career.	
	She has taught at various educational	
	e	
	institutions and headed the education	
	business with The Shri Ram Group.	
	She is currently a mentor to a few	
	students at the IIT Delhi and the	
	School of Inspired Leadership,	
	Gurgaon, on a pro bono basis.	
	She has run a consulting firm in the	
	areas of strategic HR and	
	entrepreneurship. In this role, she has	
	· · ·	
	performance through business	
	planning and monitoring initiatives,	
	structural changes and human resource	
	initiatives. In this role, she has used	
	instruments like Caliper, MBTI,	
	Thomas Assessments and Kolbe's	
	Index; designed and administered	
	assessment centres for senior and	
	middle level executives; and managed	
	,	
	8	
	interventions through the "Large scale	
	interactive process" methodology.	
	Mita has published research articles	
	and book chapters in the Technology	
	Innovation Management Review,	
	ABDC and Web of Science indexed	
	journals, Ivey and Sage Publications	
	journals and Springer publications.	
	She is an active member, reviewer and	
	contributor to the Academy of	
	5	
	Management (AOM) and Global	
	Institute of Flexible Systems	
	Management (GIFT).	
	She is a life member of the National	
	HRD Network (NHRDN). She heads	
	the HR functional committee at Delhi	
	Management Association (DMA).	
	management resociation (DMA).	



SHA	SHAREHOLDING PATTERN (AS ON DATE OF THE ABRIDGED PROSPECTUS)					
S. No.	Particulars	Number of Shares	Percentage holding			
		(Pre-Scheme)	(Pre-Scheme)			
1.	Promoter & Promoter Group	11,55,64,072*	100.00%			
2.	Public	Nil	Nil			
Total		11,55,64,072*	100.00%			

\*NIIT Limited, the Promoter holds entire shareholding along with its 6 Nominee shareholders holding one (1) equity share each.

FINANCIAL INFORMATION [in Rs. Crore, unless stated otherwise]						
Particulars	Unaudited Quarter	Audited Financial	Audited Financial	Audited Financial		
	ended	Year ended	Year ended	Year ended		
	June 30, 2022	March 31, 2022	March 31, 2021	March 31, 2020		
Tatal Income						
Total Income	3.19	10.71	14.58	25.34		
Net Profit / (Loss) before tax and	0.51	(0.43)	(11.87)	(17.39)		
Exceptional items						
Net Profit / (Loss) after tax and	0.50	(0.48)	(16.12)	(26.64)		
Exceptional items						
Equity Share Capital	115.56	115.56	115.56	69.06		
Reserves and Surplus*	(112.73)	(113.23)	(112.79)	(96.88)		
Net Worth	2.83	2.33	2.77	(27.82)		
Basic Earnings Per Share (Rs.)	0.04	(0.04)	(1.40)	(3.86)		
Diluted Earnings Per Share (Rs.)	0.04	(0.04)	(1.40)	(3.86)		
Return on Net Worth (%)	17.78	(20.69)	(582.03)	(95.75)		
Net asset value per share (Rs.)	0.25	0.20	0.24	(4.03)		
*Means other equity						

#### **INTERNAL RISK FACTORS**

- The completion of implementation of the Scheme is subject to receipt of various approvals, including approval from shareholders and creditors of NIIT and NLSL, regulatory authorities and the NCLT. In the event that these approvals are not received, NIIT may not be able to effect the transfer of the CLG Business Undertaking to the Company, which will result in its inability to complete the Scheme.
- 2. In accordance with Indian law, permission for listing and trading of Equity Shares shall be granted only after completion of issue and the allotment of the Equity Shares pursuant to the Scheme. The timelines for listing of Equity Shares may vary according to the completion of the actions as listed in the Scheme. Listing of the Equity Shares does not guarantee that a trading market for the Equity Shares would develop. Accordingly, prospective shareholders should be prepared to hold their Equity Shares for an indeterminate period of time.
- 3. The Company's ability to operate its business effectively could be impaired if it fails to attract, retain or develop key personnel and other employees relative to the scale and range of its operations.
- 4. There are outstanding litigations involving our Company and/or our Promoters which, if determined adversely, may affect our business and financial condition.
- 5. The Company's performance and growth are dependent on the performance of the Indian and global economy, which in turn, depends on various external factors. The Indian economy has been affected by global economic uncertainties, volatility in interest rates, currency exchange rates, commodity and various other macroeconomic factors as well as regulatory changes. Any downturn in the macroeconomic environment in India could materially and adversely affect the business, prospects, financial condition, results of operations and cash flows of the Company.
- 6. The Company's operations include usage of IT systems, networks, and communications infrastructure. Any interruptions or breakdowns in such systems could impact the effectiveness of delivering services and updates to the customers. Regular upgradation of IT infrastructure is necessary, without which Company's ability to efficiently manage its business and deliver accurate information to various internal and external stakeholders could be impaired.
- 7. Post effectiveness of the scheme, the transfer of ownership of investments by the Transferor Company in the subsidiaries outside India is subject to regulatory approvals. Further, assignment of certain contracts would be subject to approval of customers.



SUMMARY OF OUTSTANDING LITIGATIONS	

. Total number of outs							
Name of Entity	Criminal	Tax	Statutory	Disciplinary	Mater-	Aggreg-	
	Proceed-	Procee-	or	actions by	ial	ate	
	ings	dings	Regulatory	the SEBI or	Civil	amount	
			Proceed-	Stock	Litigat-	involved	
			ings	Exchanges	ions <sup>2</sup>	(Rs in	
				against our		crores)	
				Promoters			
Company							
By the Company	3	-	-	-	3	3.87	
Against the Company	-	5	-	-	1	2.50	
Directors							
By our Directors	-	-	-	-	-	-	
Against the Directors	-	-	-	-	-	-	
Promoters							
By Promoters	-	-	-	-	-	-	
Against Promoters	3	13	-	-	-	30.33	
Subsidiaries							
By Subsidiaries	Net Analischla eines there are no subsidiaries of the Communi-						
Against Subsidiaries	Not Applicable, since there are no subsidiaries of the Company						

1 Number of all litigations has been provided in the table irrespective of materiality except for civil litigations. There are certain litigations for which amount cannot be quantified, thus, the numbers of those litigations are included in the table, however, the amount is not included.

2 The civil litigation has been considered material if amount involved is more than 1% of the total income of the Company as on March 31, 2022.

B. Brief details of top 5 material outstanding litigations against the Company and amount involved:

Sr.	Particulars	Litigation	Current Status	Amount
No.		filed by		involved
				(in cr.)
1.	The Authority passed assessment order treating	NIIT	Pending before	Rs. 1.82
	the exempted/export turnover as Taxable	Learning	Joint Excise and	
	Turnover for AY 2016-17, based on Best	Systems	Taxation	
	Judgment without providing the opportunity of	Limited* 8	Commissioner	
	hearing and raised arbitrary demand. Therefore,		(Appeals),	
	the Company has filed the appeal against the		Haryana	
	order of Assessing Authority/Taxing Authority,			
	ETO Gurugram (East).			
2.	The Authority disallowed depreciation on	NIIT	Pending before	Rs. 0.30
	goodwill for AY 2017-18. Similar matter has	Learning	CIT(A), Delhi	
	already been decided in the favour of the	Systems		
	Company by the ITAT Delhi for AY 2015-16 &	Limited*		
	CIT(A)-Delhi for AY 2016-17, therefore, the			
	Company has filed the appeal against the order			
	of Assessing Authority.			
3.	The Authority disallowed depreciation on	NIIT	Pending before	Rs. 0.16
	goodwill for AY 2018-19. Similar matter has	Learning	CIT(A) - Delhi	
	already been decided in the favour of the	Systems		
	Company by the ITAT Delhi for AY 2015-16 &	Limited*		
	CIT(A)-Delhi for AY 2016-17, therefore, the			
	Company has filed the appeal against the order			
	of Assessing Authority.			



4.	The complainant is seeking compensation against alleged deficiency of services by the Company in respect of the Quick school ERP Solution sold to the school.	Delhi Public School Jabalpur	Reply to the complainant is yet to be submitted by the Company	Rs. 0.12
5.	The Authority passed assessment order treating the exempted/export turnover as Taxable Turnover for AY 2015-16, based on Best Judgment without providing the opportunity of hearing and raised arbitrary demand. Therefore, the Company has filed the appeal against the order of Assessing Authority/Taxing Authority, ETO Gurugram (East).		Pending before Joint Excise and Taxation Commissioner (Appeals), Haryana	Rs. 0.10

\* The Tax cases 1,2,3 &5 above have been considered against the Company as the initiating assessment order was passed by the authority against the Company and now Company is in appeal against those orders.

**C.** Regulatory Action, if any – disciplinary action taken by SEBI or stock exchanges against the promoters in last 5 financial years including outstanding action, if any: **None** 

Title	Court/Forum	Case	Status
Excise Case	Metropolitan	A suo motu FIR was registered by Excise Sub-	For further
against the	Magistrate,	Inspector, Ashok Nagar Range, Bengaluru	proceedings.
Manager,	Mayo Hall,	against one D. D. Manju, S/o. Eregowda and	
Commercial,	Bengaluru	the Manager, Commercial of NIIT under	
NIIT Limited		Excise Act 1965. The allegation is that a	
		scooter owned by the NIIT was found to be	
		carrying illicit liquor.	
Mukesh	Rajasthan	An FIR was filed against Mukesh Bansal, the	Pending for
Bansal &	High Court,	then Licensee and Rajendra Singh Pawar,	adjudication.
Rajendra	Jodhpur	Chairman of NIIT Limited by an ex-student of	
Singh Pawar		the then NIIT Jalori Gate Centre, Jodhpur	
Vs. State of		which was run by the then Licensee. The	
Rajasthan		allegation was that complainant was not	
		provided Professional Practice under GNIIT	
		Course. Final Report was filed in 2015 by	
		police inter-alia because dispute was founded	
		on civil contract. The same was accepted by	
		learned court of MM also. However,	
		complainant challenged Final Report before	
		ASJ which ordered that learned MM should	
		look into the matter afresh.	
		NIIT has accordingly filed Revision Petition	
		before the Rajasthan High Court which while	
		issuing the notice, called for the records of	
		case.	
SFIO Vs. M/s	ACMM,	Serious Fraud Investigation Office, Ministry	SFIO is to
Shark	Special Acts,	of Corporate Affairs, Government of India	supply
Communicat-	Tis Hazari,	("SFIO") had filed a complaint with ACMM,	complete set of
ion Pvt. Ltd. &	Delhi	Special Acts, Tis Hazari Court against certain	complaint.
Ors.		persons and entities, for alleged violations of	Revision
		certain provisions of Companies Act, 1956	Petition is
		and Indian Penal Code, 1860. The ACMM has	pending for
		taken cognizance of complaint and issued	final order.
		summons to all the accused and additionally	
		also to NIIT. NIIT has filed revision petition	
		with Addl Sessions Judge.	

D. Brief details of outstanding criminal proceedings against Promoters (200 - 300-word limit in total):



#### **RATIONALE OF SCHEME**

- a. The transfer and vesting of the CLG Business Undertaking by the Transferor Company into the Transferee Company pursuant to the Scheme shall be in the interest of all concerned stakeholders including shareholders, customers, creditors, employees and general public, in the following ways:
  - i. The CLG Business and the Residual Business (*defined hereinafter*) address different market segments with unique opportunities and dynamics in terms of business strategy, customer set, geographic focus, competition, capabilities set, talent needs and distinct capital requirements. The transfer of the CLG Business Undertaking into the Transferee Company will enable each business to sharpen their focus and organize their activities and resources to improve their offerings to their respective customers. This would help to improve their competitiveness, operational efficiency, agility and strengthen their position in relevant markets resulting in more sustainable growth and competitive advantage.
  - ii. Both businesses have attained a significant size, scale and have a large headroom for growth in their respective markets. As both these businesses are entering the next phase of growth, the transfer and vesting of the CLG Business Undertaking into the Transferee Company pursuant to this Scheme would result in focused management attention and efficient administration to maximize their respective potential.
- iii. Further, as the two businesses have separate growth trajectories, risk profile and capital requirement, the segregation of the CLG Business Undertaking and the Residual Business will enable independent value discovery and lead to unlocking of value for each business.
- iv. The Transferee Company is the existing wholly owned subsidiary of Transferor Company that provides managed training solutions which predominantly include technology-based solutions to customers. Housing the CLG Business Undertaking in the Transferee Company is expected to be synergistic and will leverage the experience and expertise available in the Transferee Company of providing IP driven solutions including content, tools and platforms to customers in the education sector.
- b. As on January 28, 2022, the Transferee Company has an existing paid-up equity share capital of INR. 115,56,40,720 (Rupees One hundred and Fifteen Crore Fifty Six Lakh Forty Thousand Seven Hundred and Twenty only). However, ongoing and accumulated losses have substantially wiped off the value represented by the paid-up equity share capital. Accordingly, the restructuring of the equity share capital and securities premium of the Transferee Company by way of reduction of paid-up equity share capital and securities premium will rationalise its capital structure.

#### OTHER IMPORTANT INFORMATION

The Scheme was approved by the Board of Directors of NIIT Learning Systems Limited and NIIT Limited at their respective meetings held on January 28, 2022. The same is subject to the statutory approvals including from Shareholders, National Company Law Tribunal and other relevant authorities as required. Valuation Report and fairness opinion were obtained as referred in the Scheme. The Scheme should be referred to for detailed information.

#### DECLARATION

We hereby declare that all the relevant provisions of the Companies Act, 1956, the Companies Act, 2013 and the guidelines/regulations issued by the Government of India or the guidelines regulations issued by the Securities and Exchange Board of India, established under section 3 of the Securities and Exchange Board of India Act, 1992, as the case may be, have been complied with and no statement made in the scheme is contrary to the provisions of the Companies Act, 1956, the Companies Act, 2013, the Securities and Exchange Board of India Act, 1992 or rules made or guidelines or regulations issued thereunder, as the case may be. We further certify that all statements in this abridged prospectus are true and correct.

### For NIIT Learning Systems Limited

P Rajendran Director DIN: 00042531

Date: October 6, 2022





October 07, 2022

Ref. No.: CPC/MB/094/2022-23

To, The Board of Directors NIIT Learning Systems Limited Plot No. 85, Sector 32 Institutional Area, Gurugram – 122001, Haryana, India

Subject: Proposed Composite Scheme of Arrangement between NiIT Limited ('NIIT'/ 'the Transferor Company') and NIIT Learning Systems Limited ('NLSL'/ 'the Transferee Company'/ 'the Company') and their respective shareholders and creditors ('the Scheme')

Re: Due Diligence Certificate in adherence to SEBI's Circular No. SEBI/HO/CFD/SSEP/CIR/P/2022/14 dated February 04, 2022, read with SEBI's Master Circular bearing number SEBI/HO/CFD/DIL1/CIR/P/2021/0000000665 dated November 23, 2021

Dear Sir(s),

This is in reference to our engagement for providing Due Diligence Certificate ("Certificate") on the accuracy and adequacy of the disclosures made in the Abridged Prospectus by NIIT Learning Systems Limited as per the format provided in Part E of Schedule VI of SEBI (ICDR) Regulations, 2018 as amended from time to time, read with the SEBI's Circular No. SEBI/HO/CFD/SSEP/CIR/P/2022/14 dated February 04, 2022 and SEBI's master circular bearing number SEBI/HO/CFD/DIL1/CIR/P/2021/000000665 dated November 23, 2021 ('SEBI Circulars').

The Scheme, under Section 230 to Section 232 read with section 66 and other applicable provisions of the Companies Act, 2013 (including any statutory modification(s) thereof), has been approved by the Board of Directors of the Company on January 28, 2022 and shall be effective from the Appointed Date i.e., April 1, 2022 or such other date as may be fixed or approved by the Hon'ble National Company Law Tribunal or any other Appropriate Authority.

The information contained herein and our Cartificate is intended only for the sole use of captioned purpose of obtaining requisite approvals as per the SEBI (Listing Obligations and Disclosure Requirements) Regulations, 2015 and SEBI Circulars.



Corporate Professionals Capital Private Limited CIN - U748990L2000PTCI04508 D 28. South Extn. Part- I. New Dethi 110049, India | T: +91 11 40622200 | F: +91 11 40622201 | E: mbiBindiacp.com WWW.Corporateprofessionals.com



#### SCOPE AND LIMITATIONS:

- This Certificate is for a specific purpose and is issued in terms of and in compliance with the SEBI Circulars and hence should not be used for any other purpose or transaction.
- Our due diligence and result are specific to the date of this Certificate and based on information as at October 06, 2022. Further, we have no responsibility to update this Certificate on the circumstances or events after the date hereof.
- We have relied upon the financials and the information and representations furnished to us by the
  management of the Company and the information available in public domain and have not carried
  out any audit of such information. Our work does not constitute audit of financials including working
  results of the Company and accordingly, we are unable to and do not express an opinion on the
  fairness of any financial information referred to in the Abridged Prospectus.
- This Certificate is issued on the undertaking that the Company has drawn our attention to all the
  matters, which it was aware of concerning inter-alia its financial position, business, and any other
  matter, which may have an impact on our Certificate, including any material risk concerning the
  Company or likely to take place in the financial position of the Company or its business.
- We shall not be liable for any losses whether financial or otherwise or expenses arising directly or indirectly out of the use of reliance on the information set out here in this Certificate.
- Our opinion is not, nor should it be construed as our opining or certifying the compliance with the
  provisions of any law including companies, taxation and capital market related laws or as regards any
  legal implications or issues arising thereon, except for the purpose expressly mentioned herein.

#### CONCLUSION:

In the circumstances, having regard to all relevant factors, on the basis of information and explanations given to us and on the basis of due diligence conducted by us, we certify as on the date hereof, that the disclosures made in the Abridged Prospectus dated October 06, 2022, is in conformity with the relevant documents, materials and other papers related to the Company and are fair, accurate and adequate.

Yours Faithfully,

For Corporate Processory Capital Private Limited